The Project Gutenberg EBook of Spalding's Baseball Guide and Official League Book for 1889, by edited by Henry Chadwick

Copyright laws are changing all over the world. Be sure to check the copyright laws for your country before downloading or redistributing this or any other Project Gutenberg eBook.

This header should be the first thing seen when viewing this Project Gutenberg file. Please do not remove it. Do not change or edit the header without written permission.

Please read the "legal small print," and other information about the eBook and Project Gutenberg at the bottom of this file. Included is important information about your specific rights and restrictions in how the file may be used. You can also find out about how to make a donation to Project Gutenberg, and how to get involved.

\*\*Welcome To The World of Free Plain Vanilla Electronic Texts\*\*

\*\*eBooks Readable By Both Humans and By Computers, Since 1971\*\*

\*\*\*\*\*These eBooks Were Prepared By Thousands of Volunteers!\*\*\*\*

Title: Spalding's Baseball Guide and Official League Book for 1889

Author: edited by Henry Chadwick

Release Date: December, 2005 [EBook #9477] [Yes, we are more than one year ahead of schedule] [This file was first posted on October 4, 2003]

Edition: 10

Language: English

..

Character set encoding: ASCII

\*\*\* START OF THE PROJECT GUTENBERG EBOOK SPALDING'S BASEBALL GUIDE \*\*\*

Produced by Joshua Hutchinson, Lorna Hanrahan and PG Distributed Proofreaders

[Illustration: \*Text included in illustration. Spalding's Official Base Ball Guide\*]

#### THE SPALDING TRADE MARK.

[Illustration: \*Spalding trade mark\*]

Experience has shown that in Base Ball and Athletic Goods, as in all other lines of business, unprincipled persons are always eager to prey on the reputation gained by honest dealing and good business management. We regret to state that we have not escaped the attention of such parties, who have appropriated our original designs, styles and names, and by using similar illustrations and descriptions, deceive the public into believing that the articles were manufactured by us, and that we are responsible for their inferior quality. A wide acquaintance with sportsmen and an extended experience with the various sports, has enabled us to anticipate the wants of our patrons in securing outfits, and to offer only such articles as were perfectly satisfactory for our own use, knowing by practical tests that they would serve the purpose properly, and be unfailing to the purchaser.

In order to protect our customers, and to preserve our reputation, we have found it necessary to place our "Trade Mark" on the higher grades of goods that we manufacture and introduce. The care and discrimination exercised in selecting only articles of the highest quality as being worthy of bearing our Trade Mark, has resulted in giving to them a reputation as being practically the best of their kind that could be produced.

In our opinion a satisfied customer is the best advertisement that we can have, and dealers and individuals will please bear in mind that on whatever article our TRADE MARK appears, we guarantee it to be exactly as represented, and wherever just cause for complaint exists, we will thank the purchaser for returning the article to us and receiving a perfect one in return, or the refunding of the purchase money. Our line of Base Balls is now so well known to the trade, and they are so thoroughly appreciated by the base ball players of the country, that it seems almost unnecessary to call special attention to their superior merits. Spalding's League Ball, having stood the severe test of the National League for the last ten years, and having again been adopted as the official ball of that leading organization for 1888 as well as the other prominent professional College and Amateur Associations, gives it a reputation and sale unequalled by any other ball on the market. BEWARE OF CHEAP IMITATIONS; NO League Ball is genuine without our Trade Mark on each box and ball, and the autograph of [Illustration: \*Autogram of A. G. Spalding\*] on each label.

We hope that ball players will not be misled by the remarks of interested dealers handling inferior goods, that the articles they offer "are just as good as Spalding's" and at a cheaper price. We accept their frequent references to our goods as the highest compliment that can be paid us, and only ask that purchasers will do their own comparisons, and be convinced that our goods are really the cheapest as they certainly are the best. Special trade prices are quoted to dealers on application.

#### CHICAGO, A. G. SPALDING & BROS, NEW YORK.

Publisher's Notice

\* \* \* \* \*

"Spalding's Base Ball Guide" again greets the base ball public with the official records of America's national game. First issued in 1877, it has grown in popularity, has been enlarged and improved from year to year, and is now the recognized authority upon base ball matters. The statistics contained in the "Guide" can be relied upon, nearly all of them having been compiled from official records.

The "Guide" has attained such a size--180 pages--as to preclude the possibility of publishing in the same issue the League Constitution in full, and other interesting League matter. We are therefore compelled, in addition, to publish the "Official League Book," which contains only official League matter as furnished by Secretary Young, including the League Constitution in full.

Copies of the "Guide" or "League Book," will be mailed to any address upon receipt of twelve cents each. Trade orders supplied through the News Companies, or direct from the publishers.

CHICAGO. A. G. SPALDING & BROS. NEW YORK

\* \* \* \* \*

WASHINGTON, D. C., March 5, 1889.

By the authority vested in me, I do hereby certify that Messrs. A. G. Spalding & Bros., of Chicago and New York, have been granted the \_exclusive\_ right to publish the Official League Book for 1889.

N. E. YOUNG,

\_Secretary National League of Professional Base Ball Clubs.\_

DEPOTS OF SUPPLIES FOR THE SALE OF A. G. SPALDING AND BROS. ATHLETIC GOODS

For the convenience of our patrons, and for the purpose of bringing our complete line of Athletic Goods more prominently before Base Ball Players, we have arranged with the following houses to carry at all times a complete line of all our Athletic Goods. Their prices will be the same as ours. Orders for goods may be sent to

### WESTERN DEPOTS.

A. G. SPALDING & BROS 108 Madison St., Chicago, Ill.

E. C. MEACHAM ARMS CO. 515 Washington Ave., St. Louis, Mo.

J. R. HAWLEY 164 Vine St., Cincinnati, Ohio

BURROWS BROS. CO. 23 to 27 Euclid Ave., Cleveland, Ohio

J. B. FIELD & CO.

V. KINDLER

E. G. STUDLEY & CO.

CHAS. MAYER & CO.

77 Woodward Ave., Detroit, Mich.

418 Genessee Ave. East Saginaw, Mich.

4 Monroe St., Grand Rapids, Mich.

29 Washington St., Indianapolis, Ind.

A. G. PRATT & CO. 502 Wood St., Pittsburgh, Pa.

WEST BOOK & STATIONERY CO. 379 & 381 Broadway, Milwaukee, Wis.

G. B. GROSVENOR 744 Main St., Dubuque, Iowa
J W. RECCIUS & BRO 304 Market St., Louisville, Ky.
S. G. MORTON & CO. 426 Nicollet Ave. Minneapolis, Minn.

JOURNAL PUBLISHING CO. Helena, Montana

COLLINS GUN CO. 1312 Douglas St., Omaha, Neb. M. F. KENNEDY & BROS 66 East 3d St., St, Paul, Minn GEO. F HIGGINS & CO. 354 16th St., Denver, Col.

F. M. MENGES Sporting Goods CO. 924 Main St Kansas City, Mo.

WM. BECK & SON 165 2d St. Portland, Oregon

REDHEAD, NORTON, LATHROP & CO. Des Moines, Iowa

TUFTS. LYON ARMS CO. Los Angeles, Cal.

#### EASTERN DEPOTS.

A. G. SPALDING & BROS 241 Broadway, N. Y.
E. W. VINE 1 Green St., Albany, N. Y.

C. G. LEVALLEY 480 Main St. Buffals N. Y.

S G. LEVALLEY 189 Main St., Buffalo, N. Y.

RHODE ISLAND NEWS CO. 113 Westminster St., Providence, R.I. SCRANTOM, WETMORE & Co 10 State St., Rochester, N. Y. R. WOOD'S SONS 72 S. Salina St., Syracuse, N. Y.

M. W. BULL & Co 445 Main St., Springfield, Mass.

M. C. EBBECKE & Co Allentown, Pa.

M. A. TAPPAN 1013 Pennsylvania Ave, Washington, D. C.

VON LENGERKE & DETMOLD Newark, N. J.

#### SOUTHERN DEPOTS.

F. F. HANSELL & BRO 28 and 30 Camp St., New Orleans, La. A. J. ANDERSON 2d and Houston Sts. Fort Worth, Texas

R. M. MANSFORD 293 Main St., Memphis, Tenn.

BIRMINGHAM ARMS Co Birmingham, Ala.
H. DREW & BRO Jacksonville, Fla.

J. W. SAWYER Key West, Fla.

# FOREIGN DEPOTS.

McLEAN BROS & RIGG, Limited Sydney, Australia
McLEAN BROS & RIGG, Limited Adelaide, Australia
BOYLE & SCOTT Melbourne, Australia
W. MCARTHUR & Co Auckland, N. Z.
THOS LACK Handluk, Havejian Islands

THOS. LACK Honolulu, Hawaiian Islands
THE HINGSTON-SMITH ARMS Co Winnipeg, Manitoba

C. FLOOD & SONS St. Johns, N. B.

# LOCAL AGENCIES.

#### WESTERN.

A. G. CASE Aurora, III.

C. E. DALTON Bloomington, III.
A. P. CUNNINGHAM Champaign, III.
C. H. CARYL Kalamazoo, Mich.
SPENCER BROS Marquette, Mich.
JOHN T. BUKER Rockford, III.

BAKER & WATSON Terre Haute, Ind.
GREGORY & Co Winona, Minn.

J. A. ELLIOTT Danville, III.

#### EASTERN.

N. A. FROST Hanover, N. H. G. W. BLODGETT & Co Amherst, Mass. **TALBOT BROS** Pittsfield, Mass J. W. BRINE New Haven, Ct. C. S. WEST Flushing, L. I. J. W. BRINE Cambridge, Mass. A. H. POMEROY Hartford, Ct HIRST & LEACH Princeton, N. J. A. W. SCOTT Stamford, Ct. **BRENNAN & DAVIS** Bradford, Pa. F. A. CLAPP & Co Worcester, Mass. GEO, DART Tuxedo, N. Y.

# WILLIAM A. HULBERT.

The late Mr. William A Hulbert may be justly considered as the Father of the National League, for he it was who in 1875 was mainly instrumental in bringing about the secession from the old National Professional Association in 1875 which resulted in the establishment of the National League in 1876. To Mr. Hulbert is due the credit of rescuing professional ball playing from the abuses which prevailed in the ranks at the time he first became connected with the Chicago Club. Especially to his persistent course in refusing to consent to the reinstatement of any player expelled from a professional club for crooked play, is the present honesty of the game due. Mr. Hulbert was the second President of the National league, Mr. M G Bulkely, the present Governor of Connecticut, being the League s first President. Mr. Hulbert died in April, 1882 from heart disease. He was essentially a reformer and in his business and social relations sincerity and candor were marked characteristics. The National League adopted this resolution at his death: \_Resolved\_ That to him alone is due the credit of having founded the National League, and to his able leadership, sound judgment and impartial management is the success of the League chiefly due.

SPALDING'S BASE BALL GUIDE AND Official League Book for 1889.

A complete hand book of the national game of base ball,

#### CONTAINING

Statistical reviews of the various professional association championship seasons, as also the records and averages of the inter-collegiate associations, east & west.

ADDED TO WHICH IS THE

COMPLETE OFFICIAL LEAGUE RECORD FOR 1888.

ALSO

\_Brief Record of the Base Ball Tours to England in 1874 and to Australia in 1888.

TOGETHER WITH

The new code of playing rules, as revised by the committee of conference.

Attached to which is an official explanatory appendix, giving a correct interpretation of the new rules, also the official record of all league games and players, and the official schedule of league games for 1889, pitchers' records in victories for 1888.

Base running and throwing records of 1888, with the leading noteworthy events. Records of the veteran batsmen of the league from 1876 to 1888.

Handsomely Illustrated with Portraits and Pictures

[Illustration: Boston Grounds.]

[Illustration: CORRECT DIAGRAM OF A BALL GROUND.]

[Illustration: PHILADELPHIA GROUNDS]

The publishers of "Spalding's Base Ball Guide" present to the fraternity in the GUIDE for 1889, the model baseball annual of the period; the thirteenth annual edition of the work being in every respect the most complete baseball GUIDE ever issued. Exceeding as it does every other book of the kind in size--over two hundred pages of reading matter --as also in its new feature of pictorial illustrations, it presents an epitome of the professional history of the game for 1888, unequaled by any other work of the kind previously published. In fact, the GUIDE for 1889 has been made to conform to the very exceptional year of important events its chapters record--a year which will be remembered for a long time to come as fruitful of the most noteworthy occurrences known in the annals of our national game.

The prominent features of the GUIDE for 1889 are the complete record of the pitching in the League and American championship contests; the instructive chapters on "the lessons of the campaign," then on "team work;" the analyses of the play in the world's championship series of

contests; the new tables showing the figures of the campaigns of the past eighteen years, and especially the explanatory appendix or chapter of official instructions to umpires and captains.

The great size of the GUIDE precludes the possibility of including the games record of the League campaign, as also other records of League legislation, etc., and these will be found in the "Official League Book," which contains only official League matter as furnished by Secretary Young, including the League Constitution in full.

[Illustration: CHICAGO GROUNDS.]

The American national game of base ball has reached a period in its history, when it no longer needs to be referred to as a field exercise, calling for particular mention of its peculiar merits. It is now the established favorite game of ball of the American people, and occupies a position in public estimation which no other field sport in vogue approaches. The game has attained its present position of popularity, not only from its adaptability to our peculiar national characteristics, as regards its possession of special points of attraction; but also from its value as a field sport which presents sufficient excitement in itself to draw thousands of spectators, without the extrinsic aid of betting as its chief point of interest, the latter attraction being something which pertains to nearly every other popular sport. Then, too, it should be borne in mind that base ball first taught us Americans the value of physical exercise as an important aid to perfect work in cultivating the mind up to its highest point. It is to the introduction of base ball as a national pastime, in fact, that the growth of athletic sports in general in popularity is largely due; and the game pointed out to the mercantile community of our large cities that "all work and no play" is the most costly policy they can pursue, both in regard to the advantages to their own health, and in the improvement in the work of their employees, the combination of work and play judiciously, yielding results in better work and more satisfactory service than was possible under the old rule. Thus, the game has acted like a lever in lifting into public favor all athletic sports.

A great deal is said about the special attraction of this and that leading sport of the day. The turfman thinks there is nothing approaching the excitement of a horse race, which from the start to the finish occupies but a few minutes of time. The rower regards a three mile "shell" race as the very acme of sporting pleasures; while the yachtsman looks upon all other contests as of trifling importance compared with that ending in the winning of his club regatta cup; and so on through the whole category of sports of the field, the forest and the river. But if any one can present to us a sport or pastime, a race or a contest, which can in all its essentials of stirring excitement, displays of manly courage, nerve and endurance, and its unwearying scenes of skillful play and alternations of success equal our national game of ball, we should like to see it.

What can present a more attractive picture to the lover of out door sports than the scene presented at a base ball match between two trained professional teams competing for championship honors, in which every point of play is so well looked after in the field, that it is only by some extra display of skill at the bat, that a single run is obtained in a full nine innings game? If it is considered, too, that base ball is a healthy, recreative exercise, suitable for all classes of our people, there can be no surprise that such a game should reach the unprecedented popularity it has.

#### THE PROFESSIONAL SEASON OF 1888.

The season of 1888, in the professional arena, was marked by several events which placed it on record as the most noteworthy, known in the thirteen years' history of the National League. In the first place it was the inaugural year of the grand movement made by the President of the Chicago Club, to extend the popularity of our national game beyond the American continent; an event which exhibited the characteristic energy, pluck, liberality and business enterprise of Mr. Spalding, in a very marked manner; the grand success which the venture met with being a well merited reward for the large financial outlay which he incurred in the experiment. Secondly, the struggle for the championship of the League, resulting as it did in the success of the New York club, gave to the East a lead in the pennant races which they had not held since 1884, when the Providence club won the championship, Chicago having held the honors in 1885 and 1886, and Detroit in 1887. The past season, too, excelled all previous years in the vast assemblages of spectators who were gathered at the grounds of the prominent clubs on holiday occasions; as also in the immense aggregate of people who patronized the professional contests of the year. It was also an exceptional year in regard to the close and exciting contest for the League pennant, between the four leading clubs of that organization; and at the end of the championship season the sequel of the contest for the base ball championship of the world finished off the campaign of 1888, in a manner that greatly added to the honors won by the victorious League club from New York. The contest for the American Association championship was also one of the interesting events of the season, and one, too, which taught aspiring clubs a lesson which they can well profit by; and that is, that success in championship contests is due far more to able management, competent captaining, and thorough team work, than to the gathering together of the strongest of star players in a club team. In the League, in this respect, while the Boston club had invested, at great financial cost, in securing the services of noted star players, the Chicago club, though weakened by the release of players from their team who had done yeoman service in their ranks for years, were yet able to excel the picked team of star players of the Boston club, simply by superiority in handling those they had left to them. In the Association arena, too, a similar condition of things prevailed in the case of the St. Louis and Brooklyn clubs, the costly investment of the Brooklyn club for new players, only enabling them to reach second place in the pennant race, while the "weakened"(?) St Louis team, by better conceited work together were enabled to break the record by capturing the Association pennant for the fourth successive season, something only equaled by the Boston club under the reign of the old National Association in 1872, '73, '74, and '75.

An event of the season of 1888, also, was the widening the sphere of professional club operations in the United States, by the inauguration of the Texas League, which, though not as successful as desired in its first year, nevertheless opened up a new and large territory for the occupation of the professional clubs. Closing too, as the year did with a commendable movement on the part of the League legislators to regulate the salary system so as to get rid of several costly abuses; it may be justly said that in no year since professional ball playing was officially recognized, was there so much done to promote the welfare of the national game as during the season of 1888.

The summary record of the season's work of the several professional Leagues and Association prominent during the season of 1888, is as follows:

Į.	Champion	Games	Per Cent. of				
Leagues	Club.	Played	Victories				
	+	-+					
National League   New York   532   .641							
American							
Association  St. Louis   540   .681							
International		1 1					
Association	Syracı	use   433	.718				
Western	1						
Association	Des M	oines   458	3   .648				
Central Leag	ue   New	ark   4*6	S[A]   .783				
Southern League   Birmingham   101   .620							
New England League   Lowell   209   .566							
California Le	ague   Stoo	kton   26	8   .615				
Texas Leagu	e   Dalla	as  146	.660				
Tri-State Lea	gue   Lima	a   538	.701				

[\*\*Proofreaders note A: \* indecipherable number\*\*]

```
Number of Clubs.
               | Began the | Ended the
                   | Season. | Season.
Leagues
National League
                            8 |
                     American Association
                              8 |
International Association |
                              8 |
                                   8
Western Association
                              8 |
Central League
                            8 |
                     7
Southern League
                             4 |
                      1
New England League
                               7 |
California League
                            4 |
                                  4
Texas League
                            6 |
Tri-State League
                           10 |
                                 10
```

# THE LEAGUE'S PENNANT RACE OF 1888.

The championship campaign of the League for 1888 began on April 20, with the customary home games between the eight clubs, each in its respective section, the New York team opening the season at Washington, and the Bostons at Philadelphia; while in the West Detroit opened at Pittsburg, and the Chicagos at Indianapolis, the winning clubs being New York, Boston, Pittsburg and Chicago. By the end of the first week of the campaign, Boston was in the van without a defeat being charged to them, while every other club had suffered at least one defeat, Boston leading in the race, followed by Chicago, New York, Pittsburg, Detroit, Indianapolis, Washington and Philadelphia, the latter suffering from the great drawback of the death of their best player Ferguson, a loss which handicapped them all through the season. By the end of the first week in May the contest had assumed quite an interesting phase in one respect, and that was the remarkable success of the Boston team, which, up to May 2 had won every championship game they had played, the record on May 4 leaving them in the van. By May 5, however, Chicago pulled up even with them, the two teams standing with a record of 11 victories and 2 defeats each, and a percentage of .862 at the close of the third week of the spring campaign. In the meantime Philadelphia had rallied and had pulled up to seventh place, and Detroit had overhauled Pittsburg, Indianapolis falling into the last ditch. By the end of May guite a change had been made in the relative position of the eight clubs, Chicago having gone to the front and Boston to second position, while Detroit had moved up to third place, and New York had fallen back to fourth; while Philadelphia had worked up well and had got into fifth position, Pittsburg having made a bad tumble to sixth place, leaving Indianapolis and Washington to bring up the rear.

The month of June saw more changes in the positions of all of the eight clubs except Chicago and Philadelphia, the former having tenaciously held on to first place since the last week in April; while Philadelphia steadily remained a good fifth. Boston, however, fell off badly in the running, the second week in June seeing, them down to fourth place; while by June 9 Detroit had got into second place, and was running Chicago a close race. During the last of May New York had got down to fourth position; but in the first week of June they had rallied and resumed third place; but the next week saw them fall back again, while Boston rallied back to third position. By the end of June the eight clubs occupied the following relative positions in the race Chicago held the lead, with Detroit second, Boston third, New York fourth, Philadelphia fifth, Pittsburg sixth, with Indianapolis and Washington as the two tail enders.

July proved to be the most important month of the season's race, as it was in this month that the New York team as effectually rallied under the personal influence of Mr. John B. Day, who from that time out took personal cognizance of the doings of the "Giants." The first week in July saw the New York team drive Boston out of third place, while Pittsburg, for the time being, was forced to occupy seventh position, Indianapolis leading them for a week in July. During the last week in July, Chicago -- which club had held the lead consecutively from May 5 to July 23--took a bad tumble, and fell back to third position, while New York and Detroit stood tied for a few days for first place, until Chicago rallied, and then the Detroits were driven back; the end of July leaving New York in the van, with Detroit second, Chicago third, Boston and Philadelphia close together in fourth and fifth positions, while Pittsburg, Indianapolis, and Washington occupied the rear positions. It was now that the race began to

be intensely interesting. The steady play of the New York team gave a new feature to the contest, and it now began to be a nip and tuck fight between the "Giants" and the Chicagos for first place, with Detroit close to them as a good third. August saw the steadiest running of the season in the race, but few changes being made in the relative positions of the contestants, the last week of the month seeing New York in the van, Chicago second, Detroit third, Boston fourth, Philadelphia fifth, and Pittsburg, Washington and Indianapolis in the rear.

The promise for an exciting close of the campaign loomed up very bright in September, and during that month, while New York and Chicago still retained their leading positions, Boston temporarily rallied, and got into third place for a week; but Detroit pushed them back, while Philadelphia began to rally for a closing dash for one of the three leading positions. At the close of September the record left New York in the van, with the assurance of a successful termination of the campaign for the "Giants," while the struggle for second place between Chicago, Boston, Detroit and Philadelphia greatly added to the excitement of the closing month of the campaign. Chicago held on to second place, and Philadelphia, which club on September 29 stood in fifth place rallied brilliantly in October, and drove Boston to fourth place and Detroit to fifth, Boston having occupied fifth place on the 6th of October, Pittsburg, Indianapolis and Washington finally bringing up the rear.

A feature of the campaign was the fact that at no time after May was it doubtful in regard to the position of Pittsburgh, Indianapolis and Washington as the three tail-enders of the race. But for this the campaign would have been the most brilliant on record. As it was, however, the contest for the three leading positions by the other five clubs made it exceedingly interesting throughout, New York's final success giving a new impetus to the succeeding campaign of 1889.

#### THE STATISTICS OF THE CAMPAIGN.

During the League championship season of 1888 an aggregate of 552 games were played, of which 530 were victories and defeats; and 22 were drawn games, and two were won by forfeit. Of the 552 games played and won, no less than 432 were won by single figure scores, and but 98 by double figures. A noteworthy feature of the campaign was, that while the New York Club won the championship by 84 victories to Chicago's 77, with but 47 defeats to Chicago's 58, they failed to score as many runs in the aggregate as the Chicago Club did by 659 to 725, the Chicago's majority of runs being 66. The New York Club's score of runs, in fact, was exceeded by Detroit, Boston, and even Indianapolis, the latter's aggregate of runs being 666.

Below will be found a complete summary of the statistics of the League campaign of 1888:



Victories | 84| 77| 69| 70| 68| 66| 50| 48 Defeats | 47| 58| 61| 64| 63| 68| 85| 86 **Drawn Games** | 7| 1| 1| 3| 3| 4| 1| 2 **Total Games Played** | 138| 135| 131| 137| 134| 138| 136| 136 Won by Forfeit | 1| 0| 1| 0| 0| 0| 0 Lost by Forfeit | 0| 1| 0| 0| 0| 1| 0| 0 Per Cent. of Victories |.641|.570|.532|.522|.519|.493|.370|.358 Series Won | 5| 4| 2| 2| 3| 2| 1| 0 Series Lost | 1| 1| 2| 2| 1| 1| 6| 5 | 0| 1| 0| 0| 2| 1| 0| 0 Series Tied Series Unfinished | 6| 4| 6| 4| 5| 3| 3| 5 Chicago Victories | 19| 13| 16| 7| 10| 13| 6| 6 Chicago Defeats | 3| 9| 7| 13| 5| 19| 11| 23 Home Victories | 44| 43| 37| 34| 41| 38| 31| 26 Home Defeats | 23| 26| 31| 29| 26| 30| 35| 38 Victories Abroad | 40| 34| 32| 36| 27| 28| 19| 22 **Defeats Abroad** | 24| 32| 30| 31| 37| 70| 50| 48 Extra Innings Victories | 2| 1| 8| 6| 3| 6| 3| 0 Extra Innings Defeats | 2| 1| 3| 8| 6| 0| 5| 4 Single Figure Victories | 70| 55| 62| 58| 50| 57| 37| 44 Single Figure Defeats | 44| 45| 55| 49| 51| 58| 67| 65 Double Figure Victories | 12 | 22 | 6 | 12 | 18 | 9 | 13 | 4 Double Figure Defeats | 4| 12| 6| 15| 12| 10| 18| 21 **Batting Average** |.240|.247|.229|.240|.243|.223|.233|.207 Fielding Average |.918|.906|.919|.904|.916|.914|.904|.899 Highest Score in Games | 19| 21| 17| 20| 18| 14| 15| 22 Worst Defeat |4-11|0-14|1-14|0-13|2-12|1-16|0-13|0-14 Won by One Run | 21| 18| 28| 16| 10| 10| 13| 12

The following is the record of the single figure victories scored in the League championship arena in 1888:

| 12| 7| 16| 21| 19| 16| 28| 17

| 659| 725| 536| 669| 716| 531| 666| 482

Lost by One Run

**Total Runs Scored** 

```
| o | a | h | t | o | u | I | t || i
| r | g | i | o | i | r | i | o || e
| k | o | a | n | t | g | s | n || s
| . | . | . | . | . | . | . || .
```

------

New York | --| 12| 10|8[1]| 5| 11| 13| 11|| 70

Philadelphia | 4| --| 9| 5 | 8| 7| 9| 10|| 60

Boston | 8| 9| --| 9 | 5| 6| 12| 9|| 58

Pittsburg | 7| 6| 7| -- | 8| 8| 8| 13|| 57

[\*\*Proofreaders note: The data for the last two teams was not included\*\*]

[Footnote 1: One victory scored by New York was from a forfeited game charged against the Pittsburg team as 9 to 0.]

The following is the record of the double figure victories scored by the eight League clubs in the championship arena in 1888:

The following table presents the figures of the \_series\_ of games won and lost in the League championship arena in 1888. The letters "W" and "L" indicate games won and lost:

-----+---+---+----+----+-----

#### THE "CHICAGO" GAMES OF 1888.

The record of the "Chicago" games--or games in which the defeated team did not score a single run--in the League championship series of 1888 is appended:

-----+---+---+---

# EXTRA INNINGS GAMES.

The record of the victories and defeats scored by the eight League Clubs in extra innings games in the championship series of 1888 was as follows:

```
Date. |Contesting
                     Cities.
                              |Pitchers. |In's.|Scr.
    |Clubs.
Sept. 1|Philadelphia
                     |Philadelphia|Sanders |
    | v. Wash'n
                          |Widner | 12 | 2-0
July 30 |Philadelphia
                     |Boston
                                |Buffinton |
    | v. Boston
                          |Sanders | 11 | 4-3
July 31|Philadelphia
                     |Boston
                                |Sanders | |
    | V. "
                       |Clarkson | 11 | 6-5
Sept. 22|Philadelphia
                      |Indianapolis|Sanders | |
    v. In'polis
                        |Healy
                                 | 11 | 6-5
May 26|Philadelphia
                                 |Buffinton |
                      |Boston
                          |Madden | 10 | 1-0
    | v. Boston
Aug. 11|Philadelphia
                      |Philadelphia|Casey
    | v. Detroit
                         |Getzein | 10 | 1-0
Aug. 13|Philadelphia
                      |Philadelphia|Buffinton |
    v. In'polis
                        |Burdick | 10 | 2-1
                Aug. 9|Philadelphia
                     |Philadelphia|Casey
    | v. Detroit
                         |Getzein | 10 | 6-5
                    |Pittsburg |Morris | |
April 20|Pittsburg
    | v. Detroit
                         |Getzein | 12 | 5-2
Aug. 1|Pittsburg
                    |Chicago
                               |Galvin | |
    | v. Chicago
                          |Baldwin | 12 | 6-4
Sept. 21|Pittsburg
                     |Pittsburg |Morris | |
    | v. Boston
                          |Radbourne | 10 | 2-1
Sept. 3|Pittsburg
                    |Indianapolis|Morris | |
    | v. Indianap's |
                          |Healy | 10 | 5-4
Sept. 4|Pittsburg
                    |Indianapolis|Galvin | |
    | v. Indianap's |
                          |Boyle | 10 | 5-4
May 10|Pittsburg
                     |Pittsburg |Morris | |
    | v. Boston
                          |Clarkson | 10 | 11-10
June 28 |Boston
                     |Boston
                                |Sowders |
    | v. Washington |
                            |O'Day | 14 | 9-7
Aug. 15|Boston
                     |Boston
                                |Radbourne |
    | v. Detroit
                         |Beatin | 12 | 4-3
April 21|Boston
                    |Washington |Clarkson |
                            |O'Day | 11 | 1-0
    v. Washington
June 19|Boston
                     |Washington |Sowders |
    v. New York
                           |Keefe | 11 | 8-7
April 30|Boston
                    |New York |Clarkson | |
    v. New York
                           |Welch | 10 | 4-3
April 28|Boston
                    |Washington |Sowders |
    | v. Washington |
                            |Daily | 10 | 4-3
July 30|Indianapolis
                     Detroit
                               |Burdick |
    | v. Detroit
                         |Getzein | 11 | 6-5
July 31|Indianapolis
                     Detroit
                               |Healy
                                       v. Detroit
                         |Conway | 11 | 7-5
July 6|Indianapolis
                     |Indianapolis|Boyle
                                        v. Ph'd'phia
                          Casey
                                  | 11 | 9-8
June 8|Detroit
                   |Boston
                              |Getzein |
                          |Clarkson | 16 | 11-5
    | v. Boston
May 12|Detroit
                    Detroit
                              |Conway | |
```

```
v. Philadelphia |
                          |Gleason | 12 | 3-1
July 2|Detroit
                  |Indianapolis|Conway | |
    v. Indianapolis |
                          |Healy | 12 | 4-3
July 24|New York
                     |New York |Welch | |
    | v. Boston
                        |Madden | 13 | 6-3
July 28|New York
                    |New York |Keefe | |
    | v. Philadelphia|
                          |Sanders | 10 | 4-2
June 6|Chicago
                    IBoston
                              |Van Halt'n| |
                        |Radb'rn e| 10 | 3-2
    v. Boston
```

# DRAWN GAMES.

Date. |Contesting Clubs. |Cities. | Pitchers. |In's.|Scr.

Apr 23|New York v. Was'ngt'n|Washingt'n|Welch O'Day| 13 | 1-1 Aug 13|Chicago v. New York |New York |Baldwin Welch| 12 | 5-5 Sept 3|Philadelphia v N York|New York |Sanders Keefe| 11 | 0-0 May 15|New York v. Pittsburg|Pittsburg |Keefe Galvin| 11 | 3-3 Aug 8|Pittsburg v. Boston |Boston |Morris Sowders| 11 | 3-3 Sep 28|Detroit v. New York |New York |Gruber Titcomb| 10 | 2-2

The following is the record of the victories scored by the eight League Clubs on home grounds in the championship arena during 1888:

The record of victories on opponent's grounds is as follows:

|N| |a| | |i|a|s||a |e|C|d||D|t|n|h||m|w|h|e|B|e|t|a|i||e | |i|I|o|t|s|p|n||s|Y|c|p|s|r|b|o|g||o|a|h|t|o|u|I|t||W|r|g|i|o|i|r|i|o||o |k|o|a|n|t|g|s|n||n1.1.1.1.1.1.1.1.1.1.

---+---+---+---

New York | --| 4| 6| 7| 5| 4| 7| 7|| 40 Chicago | 5| -- | 4| 5| 5| 5| 5| 5| 34 Philadelphia 11 6 -- 6 2 8 4 5 32 Boston | 5| 3| 8| --| 4| 4| 5| 7|| 36 Detroit | 3| 5| 3| 3| -- 3 5 5 27 Pittsburg | 4| 5| 4| 2| 3| -- | 6| 4|| 28 Indianapolis| 2| 1| 1| 4| 4| 2| -- | 5| 19 Washington | 3| 2| 5| 2| 3| 4| 3| --|| 22 -----+---+---+---+---+---+---+----+----

Games Lost | 23| 26| 31| 29| 26| 30| 35| 38||238

[Illustration: JOHN B. DAY, NEW YORK] [Illustration: F. K. STEARNS DETROIT] [Illustration: A. G SPALDING, CHICAGO.] [Illustration: F. DE H ROBINSON, CLEVELAND]

LEAGUE CLUB PRESIDENTS.

[Illustration: W. A. NIMICK, PITTSBURG.] [Illustration: J. T. BRUSH, INDIANAPOLIS.]

[Illustration: WALTER F. HEWETT, WASHINGTON.]

[Illustration: A. J. REACH, PHILADELPHIA.]

LEAGUE CLUB PRESIDENTS.

# THE LESSONS OF THE LEAGUE CAMPAIGN OF 1888.

Among the noteworthy results of the League championship campaign of 1888 meriting special comment as affording lessons to be profited by in the future, may be named, first, the success of the Eastern Club of New York, in winning the pennant from the West; secondly, that of the Chicago Club in attaining second place in the race in the face of drawbacks which, under any other management, would have sufficed to have left the Club among the tail-enders; and thirdly, the remarkable failure of the Boston Club to attain even one of the three leading positions in the race, after that club had incurred such a heavy expense in strengthening its team with "star" players. The success of the New York Club in winning the championship, introducing, as it did, a new possessor of the League pennant and its accompanying honors, may justly be regarded as an advantage to the general interests of the National League, inasmuch as it

is anything but desirable that one club should, season after season, carry off the honors, as the old Boston Club did in the early history of the professional championship contest; or as the Chicago Club has done in monopolizing the championship of the National League during the past thirteen years of its history. Such monopoly of the honors of each season's campaign, by one or two of the leading clubs of each year, materially lessens the public interest taken in the annual competition. Besides which, it interferes, to a costly extent, with the financial prosperity of a majority of the competing clubs. Now that a club, new to championship honors, has replaced one of the monopolists, the other previously unsuccessful clubs will begin to entertain hopes of being able to "get in at the death," as the fox hunters say, in future pennant races, if not this ensuing year, and thereby a new interest will be imparted to coming campaigns.

A feature of the past campaign of 1888 worthy of remark, too, is the fact of the surprisingly good work on the field accomplished by the so-called "weakened Chicago team." While this work was unquestionably due in a great measure to able management, the assisting element of "temperance in the ranks" had much to do with it. It is equally unquestionable that the very reverse had a great deal to do with the lamentable failure of the Boston team to follow up the success with which that club's team opened the campaign. The contrast, these two clubs presented in this special respect calls for the most earnest consideration of the vital question of insisting upon temperate habits in all the club teams during the period of the championship season each year. The evil of drunkenness among the professional teams is one which has grown upon the fraternity until it has become too costly an abuse to be longer tolerated. Drunken professionals should be driven from service just as the crooks of a dozen years ago were, never to be allowed to return. Drunken players are not only a costly drawback to success individually, but they permeate the whole baseball fraternity with a demoralizing influence. The fact is, professional baseball playing has arrived at that point of excellence, and reached so advanced a position in regard to its financial possibilities, that it will no longer pay, in any solitary respect, to allow players of drinking habits in first-class teams. The demands of the game, as it is now played, are such as to require a player to have all his wits about him to play ball up to the standard it has now reached. He needs the steadiest of nerves, the clearest eyesight, the most unclouded judgment, and the healthiest physique to play the game as it is required to be done by the exacting public patrons of the present day. Another thing, the capitalists who have ventured thousands of dollars in baseball stock companies, can no longer allow their money to be risked in teams which are weakened by the presence of men of drinking habits. Mr. Spalding's plucky and most successful experiment has conclusively shown that a baseball team run on temperance principles can successfully compete with teams stronger in other respects, but which are weakened by the toleration of drinking habits in their ranks. Here is a lesson taught by the campaign of 1888 which points a moral, if it does not adorn a tale.

Another special lesson of the past campaign which was practically illustrated by the Boston Club was, that star players do not make a winning team. The fact is, the pennant cannot be won by any costly outlay

in securing the services of this, that, or the other "greatest player in the country." It is well managed and harmonious teams, not picked nines led by special stars, which win in the long run. Now and then--as there are exceptions in all cases--a picked nine will attain a certain degree of success. But for steady struggles for permanent success in the professional championship arena, team work of the very best, and admirably managed teams will alone achieve steady victory. The old Boston teams under Harry Wright, and the Chicago teams under Anson, are a standing proof of this fact. Let the National League magnates ponder these truths earnestly.

#### THE LEAGUE PITCHING OF 1888.

While there is no more reliable a record, by which to estimate a pitcher's skill in the box, than the figures showing the runs clean earned off the pitching; in the absence of such figures the best criterion is that of the record of victories and defeats pitched in, the percentage of victories to games played being the deciding point in awarding the palm of superior work in the box. In 1888 the pitchers were handicapped by the absurd rule which charged runs scored on bases on balls as \_earned\_ runs, successive bases on balls giving an earned run to the batting side, even in the absence of a single base hit. To estimate a pitcher's skill on such a basis is nonsense. As the scoring rules do not admit of the record of data showing runs clean earned off the pitching, and not off the fielding and pitching combined, we are obliged to make up a record of the percentage of victories as the only reliable figures at command on which to judge the pitching of the season. By and by the Committee of Conference will get out of the old rut in this respect, and then correct data will be available; until then we must do the best we can under the circumstances, and consequently the names of the pitchers of the League Clubs who took part in not less than ten games are appended, and these are placed in the order of the best percentage of victories.

1 1	
1 1	
1 1	
1 1	
1 1	
1 1	L a t
1 1	W o y a
1 1	o s e g
1 1	n t d e
PITCHER	RS.  CLUB.  . . .
+	+
1 Keefe	New York   35  12  47  .745
2 Conway	Detroit   31  14  15  .689
3 Buffinton	Philadelphia  29  15  44  .659
4 Sanders	Philadelphia  19  10  29  .655
5 Krock	Chicago   25  14  39  .641
6 Titcomb	New York   14  8  22  .636
7 Clarkson	Boston   33  20  53  .623
8 Tener	Chicago   7  5  12  .583

IIIIP

```
9|Welch
            |New York | 26| 19| 45| .577
10|Sowders
             |Boston
                        | 19| 15| 34| .559
11|Morris
            |Pittsburg | 29| 24| 53| .547
12|Van Haltren|Chicago | 13| 11| 24| .542
13|Staley
            |Pittsburg | 12| 12| 24| .500
14|Burdick
            |Indianapolis| 10| 10| 20| .500
15|Galvin
            |Pittsburg | 23| 25| 48| .479
16|Whitney
             |Washington | 19| 21| 40| .475
17|Baldwin
             |Chicago | 13| 15| 28| .464
18|Gruber
            |Detroit | 11| 13| 24| .458
19|Crane
            |New York | 5| 6| 11| .455
20|Casey
            |Philadelphia| 14| 19| 33| .424
            |Detroit | 5| 7| 12| .417
21|Beatin
22|Getzein
            |Detroit | 18| 26| 44| .409
23|Boyle
            |Indianapolis| 15| 22| 37| .405
24|Madden
             Boston
                       | 7| 12| 19| .368
25|Widner
             |Washington | 4| 7| 11| .364
26|O'Day
            |Washington | 16| 31| 47| .340
27|Shreve
             |Indianapolis| 11| 24| 35| .314
28|Radbourne |Boston
                         | 7| 16| 23| .304
29|Gleason
            |Philadelphia| 7| 17| 24| .292
```

Some remarkable pitching was done during the season of 1888, alike in the American arena, as in the League. The strategic work was up to a very high mark in the League, and in this, Keefe, Conway, Buffinton, Clarkson, Welch, Galvin, and Morris bore off the palm, while in speed alone, Crane of New York excelled.

The detailed record of victories and defeats pitched in during the championship campaign of 1888 by those who pitched in at least five victories, is as follows. The names are given in the order of most victories and fewest defeats:

# VICTORIES.

Keefe | --| 3| 5| 5| 5| 3| 8| 6|| 35 Clarkson | 5| --| 5| --| 6| 1| 5| 6|| 33 Conway | 5| 5| 5| 2| --| 5| 6| 3|| 31 Buffinton | 3| 4| --| 5| 2| 7| 5| 3|| 29

----+---+---+---+---+---+---+---

Morris | 6| 3| 4| 6| 3| --| 4| 3|| 29 Welch |--| 3| 5| 6| 1| 4| 3| 4|| 26 Krock | 5| -- | 2 | 3 | 4 | 3 | 4 | 4 | 25 Sanders | 0| 3| -- | 3| 1| 3| 5| 4|| 19 Sowders | 3| 1| 2| --| 2| 4| 2| 5|| 19 Whitney | 3| 3| 4| 3| 1| 3| 2| -- || 19 Getzein | 0| 4| 4| 2| --| 2| 3| 3|| 18 O'Day | 1| 2| 3| 2| 3| 3| 2| --|| 16 Boyle | 2| 1| 2| 4| 2| 1| --| 3|| 15 Titcomb | -- | 1 | 2 | 1 | 3 | 2 | 1 | 4 | 14 | 1| 2| --| 2| 4| 2| 2| 1|| 14 Casey Van Haltren| 0| -- | 2 | 1 | 2 | 2 | 2 | 4 | 13 Baldwin | 3| -- | 1 | 3 | 2 | 2 | 2 | 0 | 13 | 0| 2| 0| 1| 1| --| 6| 3|| 12 Staley Gruber | 2| 1| 1| 3| --| 1| 2| 1|| 11 Shreve | 2| 1| 0| 3| 3| 1| --| 1|| 11 Burdick | 1| 3| 0| 1| 1| 3| --| 1|| 10 Tener | 2| --| 0| 2| 1| 0| 1| 1|| 7 Madden | 0| 0| 2| -- | 0| 3| 1| 1| 7 Radbourne | 0| 1| 0| -- 2 1 0 3 7 Gleason | 1| 0| -- | 0| 0| 3| 1| 2|| 7 Crane |--| 1| 2| 0| 1| 0| 0| 1|| 5 Beatin | 0| 0| 0| 1| --| 1| 0| 3|| 5

# **DEFEATS**

---+---+---+---+---+---+---+---

Tener | 1| -- | 2 | 0 | 0 | 0 | 1 | 1 | 5 Crane |--| 0| 0| 0| 1| 1| 2| 2|| 6 | 1| 2| 1| 2| --| 0| 1| 0|| 7 Beatin Titcomb | -- | 1 | 0 | 1 | 3 | 2 | 0 | 1 | 8 Sanders | 3| 2| -- | 2| 1| 1| 0| 1|| 10 Burdick | 1 | 1 | 3 | 1 | 1 | 0 | -- | 3 | 10 Van Haltren | 2 | -- | 1 | 2 | 3 | 2 | 1 | 0 | 11 Keefe |--| 4| 1| 4| 0| 1| 2| 0|| 12 | 2| 1| 2| 2| 3| --| 1| 1|| 12 Staley Madden | 3| 2| 2| --| 2| 2| 1| 0|| 12 Gruber | 3| 1| 2| 2| --| 0| 2| 3|| 13 Conway | 2| 2| 1| 2| --| 3| 1| 3|| 14 | 2| -- | 2| 3| 2| 3| 1| 1| 14 Buffinton | 4| 2| -- | 3| 2| 2| 1| 1| 15

Sowders | 3| 2| 4| --| 2| 2| 2| 0|| 15 Baldwin | 1| -- | 1 | 1 | 4 | 4 | 2 | 2 | 15 Radbourne | 2| 5| 0| -- | 2| 2| 2| 3|| 16 Gleason | 2| 3| --| 3| 3| 1| 0| 5|| 17 Welch |--| 6| 4| 3| 2| 2| 1| 1|| 19 Casey | 5| 1| --| 1| 5| 2| 3| 2|| 19 Clarkson | 4| 3| 4| --| 2| 2| 3| 2|| 20 Whitney | 4| 1| 2| 5| 2| 4| 3| --|| 21 Boyle | 5| 5| 3| 3| 1| 5| --| 0|| 22 Morris | 3| 4| 4| 2| 3| --| 2| 6|| 24 Shreve | 4| 4| 4| 2| 5| 3| -- | 2| 24 Galvin | 4| 3| 7| 5| 3| --| 1| 2|| 25 Getzein | 5| 3| 3| 4| --| 7| 3| 1|| 26 O'Day | 4| 5| 4| 5| 3| 3| 7| --|| 31

These pitching records not only present a tolerably fair criterion of a pitcher's skill in the box--though of course not as reliable as the data of clean earned runs off his pitching or of clean hits made from it--but they afford an interesting and instructive record from which to judge of the success of a pitcher in defeating one particular team more frequently than he does another, and vice versa. In fact, experience has shown that no matter how effective a pitcher may be in a season's work, it will be found that there is always one team which bothers him more than any other he has to face, just as shown in the above quoted instances.

In regard to judging of a pitcher's ability as a fielder in his position by the fielding averages of pitchers the basis was made equally as unreliable as the estimate of earned runs was, owing to the fact that the data of the fielding averages of a pitcher were made up from the figures of "assistance on strikes" as well as from legitimate fielding assistances. For this reason the pitcher, who was really a poor fielder in his position in fielding balls from the bat, but who happened to be fortunate in striking batsmen out by his pitching--thereby getting a big record of pitching assistances--became the leader in the pitcher's fielding averages; while the pitcher who really excelled as a fielder when in the box, but who was not as fortunate in striking out his batting opponents, and therefore could not furnish as good a record of assistances on strikes, was set down in the fielding averages as a tail-ender.

The individual club record of the pitching of 1888 presents some interesting figures. For instance, we find that while Chicago used no less than eleven pitchers during the championship season Philadelphia was content with but four. No less than twenty new pitchers entered the League season in 1888, and of these, Sanders of Philadelphia; Tener and Krock of Chicago; Sowders of Boston; Staley of Pittsburgh; Burdick of Indianapolis, and Widner of Washington, proved to be acquisitions.

Below will be found the individual club pitching records for 1888, showing the victories and defeats each club pitcher participated in as an occupant of the box. The names given in italics are those of pitchers new to the League arena:

EASTERN CLUBS.

```
NEW YORK.
   | | h | | | n | || | |
   | |i| | |d|W||
   | | | | | | P | i | a ||
   | |a| | |i|a|s||
   | C | d | D | t | n | h ||
   | h | e | B | e | t | a | i ||
   |c|p|s|r|b|o|g|
   | a | h | t | o | u | I | t ||
   | g | i | o | i | r | i | o ||
   | o | a | n | t | g | s | n ||
   | . | . | . | . | . | . | Totals.
|W.|L.|W.|L.|W.|L.|W.|L.|W.|L.|W.|L.||W.|L.||P.
------
Keefe | 3| 4| 5| 2| 5| 4| 5| 0| 3| 1| 8| 2| 6| 0||35|12| 47
Welch | 3| 6| 5| 4| 6| 3| 1| 2| 4| 2| 3| 1| 4| 1||25|19| 45
Titcomb | 1| 1| 2| 0| 1| 1| 3| 3| 2| 2| 1| 0| 4| 1||14| 8| 22
_Crane_ | 1| 0| 0| 0| 0| 0| 1| 1| 0| 1| 0| 2| 1| 2|| 5| 6| 11
George | 0| 0| 2| 0| 0| 0| 1| 0| 0| 1| 1| 0| 0| 0| 2| 1| 3
Weidman | 0| 0| 0| 0| 0| 0| 1| 0| 0| 1| 0| 0| 0| 1| 1| 2
------
Totals | 8|11|14| 5|12| 8|11| 7| 9| 7|14| 5|15| 4||83|47|130
    | | | | | | | | [1]
[Footnote 1: One game with Pittsburg was won by forfeit.]
CHICAGO.
     | | h | | | n | || | | |
     | |i| | |d|W||
     | ||| | P|i|a||
     |N|a| | |i|a|s||
     | e | d | | D | t | n | h ||
     | w | e | B | e | t | a | i ||
     | | | | | o | t | s | p | n ||
     | Y | p | s | r | b | o | g ||
     | o | h | t | o | u | I | t ||
     |r|i|o|i|r|i|o|
     | k | a | n | t | g | s | n ||
     | . | . | . | . | . | . | Totals.
---------
     |W.|L.|W.|L.|W.|L.|W.|L.|W.|L.|W.|L.|W.|L.|P.
_Krock_ | 5| 2| 2| 2| 3| 3| 4| 2| 3| 3| 4| 1| 4| 1||25|14|39
Van Haltren | 0 | 2 | 2 | 1 | 1 | 2 | 2 | 3 | 2 | 2 | 2 | 1 | 4 | 0 | 13 | 11 | 24
Baldwin | 3| 1| 1| 1| 3| 1| 2| 4| 2| 4| 2| 2| 0| 2||13|15|28
_Tener_ | 2| 1| 0| 2| 2| 0| 1| 0| 0| 0| 1| 1| 1| 1| 7| 5|12
_Dwyer_ | 0| 1| 0| 0| 1| 0| 0| 0| 0| 0| 1| 0| 2| 0|| 4| 1| 5
_Borchers_ | 0| 0| 1| 1| 1| 0| 0| 1| 1| 2| 1| 0| 0| 1|| 4| 5| 9
```

| 1| 0| 1| 0| 0| 1| 1| 0| 0| 0| 0| 0| 0| 0| 3| 1| 4

Ryan

```
------
Totals |11| 8| 8| 9|12| 7|10|10| 9|11|14| 6|13| 6||77|57|134
    | | | [1]
[Footnote 1: One defeat with the Philadelphia Club was by forfeit.]
DETROIT.
  |N| |a| |i|a|s||
  | e | C | d | | t | n | h ||
  | w | h | e | B | t | a | i ||
  | |i||o|s|p|n||
  | Y | c | p | s | b | o | g ||
  | o | a | h | t | u | l | t ||
  |r|g|i|o|r|i|o|
  | k | o | a | n | g | s | n ||
  | . | . | . | . | . | . | Totals.
|W.|L.|W.|L.|W.|L.|W.|L.|W.|L.|W.|L.||W.|L.||P.
Conway | 5| 2| 5| 2| 5| 1| 2| 2| 5| 3| 6| 1| 3| 3||31|14| 45
Getzein| 0| 5| 4| 3| 4| 3| 2| 4| 2| 7| 3| 3| 3| 1||18|26| 44
Gruber | 2| 3| 1| 1| 1| 2| 3| 2| 1| 0| 2| 3| 1| 3|| 1|13| 24
Beatin | 0| 1| 0| 2| 0| 1| 1| 2| 1| 0| 0| 1| 3| 0|| 5| 7| 12
Baldwin| 0| 0| 0| 2| 1| 0| 0| 0| 1| 0| 0| 1| 1| 0|| 3| 3| 6
Totals | 7|11|10|10|11| 7| 8|10|10|10|11| 8|11| 7||68|63|131
PHILADELPHIA.
   |N|||i|a|s|| |
   | e | C | | D | t | n | h ||
   | w | h | B | e | t | a | i ||
   | |i|o|t|s|p|n|
   | Y | c | s | r | b | o | g ||
   | o | a | t | o | u | I | t ||
   |r|g|o|i|r|i|o||
   | k | o | n | t | g | s | n ||
   | . | . | . | . | . | . | Totals.
-------
   |W.|L.|W.|L.|W.|L.|W.|L.|W.|L.|W.|L.|W.|L.|P.
```

\_Gumpert\_ | 0| 1| 0| 1| 1| 0| 0| 0| 0| 0| 0| 1| 2| 0|| 3| 3| 6 \_Clark\_ | 0| 0| 0| 0| 0| 0| 0| 0| 0| 2| 0| 0| 0|| 2|| 0| 2 \_Bryman\_ | 0| 0| 1| 0| 0| 0| 0| 0| 1| 0| 0| 0| 1|| 2| 1| 3

```
Buffinton 3 4 4 2 5 3 2 2 7 2 5 1 3 1 2 9 1 4
_Sanders_| 0| 3| 3| 2| 3| 2| 1| 1| 3| 1| 5| 0| 4| 1||19|10| 29
Casey | 1| 5| 2| 1| 2| 1| 4| 5| 2| 2| 2| 3| 1| 2||14|19| 33
_Gleason_| 1| 2| 0| 3| 0| 3| 0| 3| 3| 1| 1| 0| 2| 5|| 7|17| 24
------
Totals | 4|14| 9| 8|10| 9| 7|11|15| 6|13| 4|10| 9||69|71|130
    | | |[1] | | | |[2]
[Footnote 1: One game with Chicago was won by forfeit.]
[Footnote 2: One game with Pittsburg thrown out.]
BOSTON.
    |N| |a| |i|a|s||
    | e | C | d | D | t | n | h ||
    | w | h | e | e | t | a | i ||
    | | i | I | t | s | p | n ||
    | Y | c | p | r | b | o | g ||
    | o | a | h | o | u | I | t ||
    |r|g|i|i|r|i|o||
    | k | o | a | t | g | s | n ||
    | . | . | . | . | . | . | Totals.
------
    |W.|L.|W.|L.|W.|L.|W.|L.|W.|L.|W.|L.||W.|L.||P.
------
Clarkson | 5| 4| 5| 3| 5| 4| 6| 2| 1| 2| 5| 3| 6| 2||33|20| 53
_Sowders_| 3| 3| 1| 2| 2| 4| 2| 2| 4| 2| 2| 2| 5| 0||19|15| 34
Madden | 0| 3| 0| 2| 2| 2| 0| 2| 3| 2| 1| 1| 1| 0|| 7|12| 19
Radbourne| 0| 2| 1| 5| 0| 0| 2| 2| 1| 2| 0| 2| 3| 3|| 7|16| 23
Conway | 0| 0| 0| 0| 0| 0| 0| 1| 0| 3| 1| 0| 0|| 4| 1| 5
------
Totals | 8|12| 7|10| 9|10|10| 8|10| 8|11| 9|15| 5||70|64|134
INDIANAPOLIS.
    |N| |a| | |i|s||
    | e | C | d | | D | t | h ||
    | w | h | e | B | e | t | i ||
    | | i | I | o | t | s | n ||
    | Y | c | p | s | r | b | g ||
    | o | a | h | t | o | u | t ||
    | r | g | i | o | i | r | o ||
    | k | o | a | n | t | g | n ||
    | . | . | . | . | . | . | Totals.
-------
```

|W.|L.|W.|L.|W.|L.|W.|L.|W.|L.|W.|L.||W.|L.||P.

```
Boyle | 2| 5| 1| 5| 2| 3| 4| 3| 2| 1| 1| 5| 3| 0||15|22| 37
Healy | 0 | 3 | 1 | 4 | 2 | 2 | 1 | 3 | 2 | 3 | 1 | 6 | 5 | 3 | 1 | 1 | 2 | 3 |
Shreve | 2| 4| 1| 4| 0| 4| 3| 2| 3| 5| 1| 3| 1| 2||11|24| 35
_Burdick_| 1| 1| 3| 1| 0| 3| 1| 1| 1| 1| 3| 0| 1| 3||10|10| 20
Moffat | 0 | 1 | 0 | 0 | 0 | 1 | 0 | 2 | 0 | 1 | 0 | 0 | 2 | 0 | 2 | 5 | 7
-------
Totals | 5|14| 6|14| 4|13| 9|11| 8|11| 6|14|12| 8||50|85|135
WASHINGTON.
    |N| |a| | |i|a| |
    | e | C | d | | D | t | n ||
    | w | h | e | B | e | t | a ||
    | | i | I | o | t | s | p ||
    | Y | c | p | s | r | b | o ||
    | o | a | h | t | o | u | I ||
    |r|g|i|o|i|r|i|
    | k | o | a | n | t | g | s ||
    | . | . | . | . | . | . | Totals.
------
    |W.|L.|W.|L.|W.|L.|W.|L.|W.|L.|W.|L.|W.|P.
Whitney | 3| 4| 3| 1| 4| 2| 3| 5| 1| 2| 3| 4| 2| 3||18|21| 40
O'Day | 1| 4| 2| 5| 3| 4| 2| 5| 3| 3| 3| 3| 2| 7||16|31| 47
Keefe | 0| 2| 0| 2| 0| 1| 0| 1| 2| 1| 2| 0| 2| 0|| 6| 7| 13
_Widner_ | 0| 1| 0| 2| 1| 2| 0| 2| 1| 0| 1| 0| 1| 0| 4| 7| 11
Daily | 0 0 1 1 1 0 0 0 1 0 2 0 0 1 0 2 4 6
Gilmore | 0| 3| 0| 0| 1| 1| 0| 1| 0| 2| 0| 2| 0| 1|| 1|10| 11
_Greening_| 0| 0| 0| 1| 0| 0| 0| 0| 0| 0| 0| 0| 0| 0| 0| 1| 1
_Haddock_ | 0| 1| 0| 0| 0| 0| 0| 0| 0| 0| 1| 0| 0| 0| 2| 2
Shaw | 0 0 0 1 0 0 0 0 0 0 1 0 0 0 1 0 3 3
------
Totals | 4|15| 6|13| 9|10| 5|15| 7|11| 9|10| 8|12||48|86|134
PITTSBURG.
     |N| |a| | |a|s||
     | e | C | d | | D | n | h ||
     | w | h | e | B | e | a | i ||
     | | i | l | o | t | p | n ||
     | Y | c | p | s | r | o | g ||
     | o | a | h | t | o | I | t ||
```

| r | g | i | o | i | i | o || | k | o | a | n | t | s | n || | . | . | . | . | . | . | . || Totals.

[Footnote 1: One game with New York was forfeited, and one defeat with Philadelphia was thrown out.]

The retiring pitchers of the year were McCormick of Pittsburgh, Ferguson of Philadelphia, who died early in the season; Weidman and Twitchell of Detroit; Shaw of Washington; Mattimore of New York; Pyle and Sprague of Chicago; Leitner, Morrison and Kirby of Indianapolis, and Stemmyer of Boston

#### THE MONTHLY RECORDS.

The month of \_April\_ saw Boston taking the lead in the record of victories for that month, that club not sustaining a single defeat in April. Chicago stood second, with New York and Pittsburgh tied in the number of victories and defeats credited and charged to each club, Detroit standing fifth, while Indianapolis, Philadelphia and Washington brought up the rear.

\_In May\_ Chicago led all the other teams in their victories that month; Detroit being second, Philadelphia third, New York fourth, and Boston fifth, Indianapolis being sixth, with Pittsburgh and Washington tied for last place in the May record, Boston and Pittsburgh falling off badly this month.

\_In June\_ Detroit won the most victories, it being their best month's work of the season, Chicago being second, Philadelphia third, New York fourth, Boston fifth, Washington sixth, with Indianapolis seventh and Pittsburgh last, it being the latter club's poorest month's work of the campaign.

\_In July\_ the new rule of management, inaugurated by Mr. Day, placed New York in the front, and the result was that the "Giants" in July made the best month's record of the season, over 18 victories to but five defeats; Detroit stood second on the list in July victories, with Pittsburgh third, the latter making a good rally in July; Indianapolis, too, played well this month and stood fourth, Washington being fifth, and Chicago sixth, the latter taking a bad tumble, Philadelphia and Boston being the two last in July victories, Boston winning but five victories out of twenty-two games, that club's worst monthly record.

\_In August\_ Boston rallied in brilliant style, scoring 16 victories out of 22 games, quite a contrast to their poor work in July; New York was second, and Pittsburgh third, the latter doing better, even, than in July; Philadelphia stood fourth, Chicago fifth, Washington sixth, with Indianapolis seventh and Detroit last, the latter only winning five victories out of 21 games in August.

\_In September\_ Chicago rallied well and went to the front in the record of the month's victories, Pittsburgh being second, New York third, Detroit fourth--the latter rallying; Philadelphia sixth, with Indianapolis and Washington bringing up the rear. By the close of the month New York had virtually settled the question of the championship, and the only struggle left was that for second place.

\_In October\_ Philadelphia made its usual "spurt" at the finish, and that club won eight out of nine games in October, after giving Chicago a close fight for second place, and came in a good third in the pennant race. New York was second in the October victories, Boston third, Pittsburgh and Washington tied for fourth, Chicago was sixth--that club gaining second position in the pennant race; Indianapolis and Washington being the two last. Here is the full record of the monthly victories and defeats of the campaign:

[Illustration: A. C. Anson.]

# THE LEADING PLAYERS OF THE LEAGUE.

Looking over the League averages, and taking those players who have taken part in a majority of the championship contests of the season, we find the appended names among those occupying the leading positions at the bat and in the field.

Of those who played in one hundred games and over in the League championship arena, the following comprise the first ten batsmen:

```
4|Brouthers|Detroit | 129 | .306

5|Ewing |New York| 103 | .306

6|White |Detroit | 125 | .298

7|Johnston |Boston | 135 | .295

8|Tiernan |New York| 113 | .293

9|Connor |New York| 134 | .291

10|Nash |Boston | 135 | .283
```

Of those who played in one hundred games and over in the League campaign, the following are the first seven in fielding averages:

Of the pitchers who took part in 50 games and over, the following led in fielding averages:

No pitcher or catcher played in 100 games.

Of the catchers who took part in 60 games and over, the following led in fielding averages:

THE BASE RUNNING RECORD.

Those of the League championship players who are credited with not less than 50 stolen bases in the pennant race, are as follows:

# BASERUNNERS.|CLUB. |Games.|Stolen Bases.

-+
Washington   136   82
Indianapolis  133   80
Pittsburg   119   71
Chicago   136   64
Chicago   130   60
Philadelphia  120   58
Boston   105   56
New York   103   53
New York   113   52

The above are the leaders in seven of the eight League clubs. Hanlon led in the Detroit team, but he only scored 38 stolen bases in 108 games. The Detroit team was singularly weak in this respect.

Mr. R.M. Larner of Washington has made up an interesting table from the figures of the League averages, which presents some very interesting statistics of the base running in the League during the championship season of 1888. Mr. Larner says:

"The official averages of League players contain the number of bases stolen by each player during the season, but furnish no means of comparison between the clubs in that most important department of the game. A glance, however, shows that the three tail-end clubs possess the three most successful base-runners in the League, in Hoy of the Washingtons, Seery of Indianapolis, and Sunday of Pittsburgh, the latter of whom would probably have finished first had an accident not prevented him from playing during the last two weeks of the season."

The following table includes in its first column all those methods of reaching first base, except the force-outs, which cannot be ascertained, and would not materially affect the record, in this comparison. Indianapolis and Washington still lead, Pittsburgh comes well to the front, pushing the next three clubs down a peg each, and the Phillies and Detroits keep their places at the foot:

CLUBS. |Reached 1st Base.|Stolen Bases.|Percentages.

Indianapolis	1,589	350   .220
Washington	1,515	331   .218
Pittsburg	1,474	282   .191
New York	1,772	315   .178
Boston	1,719	292   .170
Chicago	1,720	285   .166
Philadelphia	1,569	246   .157
Detroit	1,843	193   .105

Mr. Larner says. "The simple total of bases stolen is misleading as to a

club's proficiency in base running, since the strong batting clubs having more men who reach first base have more chances to steal, and hence excel in totals, while in percentages they fall below clubs which are weaker in batting. The true measure is the relation between the number of bases stolen and the number of chances offered for the attempt, which is the whole number of those who reach first base, whether on hits, balls, errors, hits by pitcher, illegal delivery, or force-outs."

#### THE CLUB RECORD OF STOLEN BASES.

The record in stolen bases in championship games, showing the first man of each club in base stealing for 1888 is appended.

```
WASHINGTON.
                   ||PITTSBURG.
    | |Stolen|| |
                   l |Stolen
|PLAYERS.|Games.|Bases.|| |PLAYERS.|Games.|Bases.
-+-----
1|Hoy | 136 | 82 ||1|Sunday | 119 | 71
2|Wilmot | 119 | 46 ||2|Smith | 130 | 32
3|Donnelly| 117 | 44 ||3|Dunlap | 81 | 24
4|Daily | 110 | 44 ||4|Mider | 103 | 27
5|Mack | 85 | 31 ||5|Beckley | 71 | 20
6|Schock | 90 | 23 ||6|Carroll | 96 | 18
7|Myers | 132 | 20 ||7|Kuehne | 137 | 17
8|Irwin | 37 | 15 ||8|Coleman | 115 | 15
9|O'Brien | 133 | 10 ||9|Fields | 44 | 9
-+-----
        | 315 ||Total
Total
                         | 228
NEW YORK.
                   || PHILADELPHIA.
     | |Stolen|| |
                    | |Stolen
|PLAYERS. |Games.|Bases.|| |PLAYERS. |Games.|Bases.
-+----=-+-----
1|Ewing | 105 | 53 ||1|Fogart | 120 | 58
2|Tiernan | 113 | 52 ||2|Delahanty| 74 | 38
3|Ward | 122 | 38 ||3|Andrews | 123 | 35
4|Richardson| 135 | 35 ||4|Farrar | 130 | 21
5|Connor | 134 | 27 ||5|Wood | 105 | 20
6|Slattery | 103 | 26 ||6|Irwin | 124 | 19
7|O'Rourke | 107 | 25 ||7|Mulvey | 99 | 18
8|Gore | 64 | 9 | |8|Sanders | 57 | 13
9|Whitney | 90 | 8 ||9|Bastian | 80 | 12
-+-----
Total
          | 280 ||Total
                           | 234
```

Taking the total bases stolen by each club nine as the criterion, Indianapolis takes the lead, with Washington second and New York third, followed by Chicago, Boston, Pittsburgh, Philadelphia and Detroit in regular order, the latter club being the weakest of the eight League teams in base running. Here is the record in full:

```
INDIANAPOLIS. || BOSTON. | | | Stolen|| | | | | | | | | | | |
```

```
|PLAYERS. |Games.|Bases.|| |PLAYERS. |Games.|Bases.
-+-----
1|Seery | 133 | 80 ||1|Kelly | 105 | 56
2|McGeachy | 118 | 49 ||2|Brown | 107 | 46
3|Glasscock | 112 | 48 ||3|Johnston | 135 | 35
4|Denny | 126 | 32 ||4|Wise | 104 | 33
5|Hines | 132 | 31 ||5|Hornung | 107 | 29
6|Myers | 66 | 28 ||6|Morrill | 134 | 21
7|Bossett | 128 | 24 ||7|Nash | 135 | 20
8|Daily | 57 | 15 ||8|Quinn | 38 | 12
9|Esterbrook| 64 | 11 ||9|Sutton | 28 | 10
-+-----
Total
          | 318 ||Total
                         | 263
CHICAGO.
                  || DETROIT.
      | |Stolen|| |
                     | |Stolen
|PLAYERS. |Games.|Bases.|| |PLAYERS. |Games.|Bases.
-+-----
1|Pfeffer | 136 | 64 ||1|Hanlon | 108 | 38
        | 130 | 60 ||2|Brouthers | 129 | 34
2|Ryan
3|Burns | 134 | 34 ||3|Campau | 70 | 27
4|Anson | 134 | 28 ||4|Twitchell | 130 | 14
5|Williamson | 132 | 25 ||5|Richardson| 57 | 13
6|Van Haltren| 81 | 21 ||6|White | 125 | 12
7|Duffy
        | 71 | 13 ||7|Ganzell | 93 | 12
8|Daly
       | 65 | 10 ||8|Rowe | 105 | 10
9|Sullivan | 75 | 9 ||9|Getzein | 45 | 6
-+-----
Total
           | 264 ||Total
                           | 166
```

The following table is for immediate reference. It shows the winning club for each season from 1871 to 1888 inclusive; as also the manager of each of the champion clubs of each year:

Year.|WINNING CLUB.|MANAGER. |Victories.|Defeats.|Games

1	1	I	1	Played.	
+	+		+	+	+
1871  Ath	nletic	Hayhı	ırst	22	7   29
1872  Bo	ston	H. W	right	39	8   47
1873  Bo	ston	H. W	right	43	16   59
1874  Bo	ston	H. W	right	52	18   70
1875  Bo	ston	H. W	right	71	8   79
1876  Ch	icago	Spal	ding	52	14   66
1877  Bo	ston	H. W	right	31	17   48
1878  Bo	ston	H. W	right	41	19   60
1879  Pro	ovidenc	e  G.	Wright	55	23   78
1880  Ch	icago	Ans	on	67	18   84
1881  Ch	icago	Ans	on	56	28   84
1882  Ch	icago	Ans	on	55	29   84
1883  Bo	ston	H. W	right	63	35   98
1884  Pro	ovidenc	e  Baı	ncroft	84	28   112
1885  Ch	icago	Ans	on	87	25   112
1886  Ch	icago	Ans	on	90	34   124

```
1887 | Detroit | Watkins | 79 | 45 | 124
1888 | NewYork | Mutrie | 84 | 47 | 131
```

It will be seen that in the old Professional Association the Boston club won the pennant four times, and the Athletics once, while in the League the Chicago Club won it six times, the Boston Club three times, the Providence Club twice, and the Detroit and New York once each. The best percentage of victories was made by the Boston Club in 1875, that being the best on record in professional club history.

#### THE CHAMPION LEAGUE TEAM OF 1888.

Though the New York Club's team for 1888 included over twenty different players, only seven of them took part in one hundred championship matches and over, and these were Richardson, 135; Connor, 134; Ward, 122; Tiernan, 113; O'Rourke, 107; Ewing, 103, and Slattery, 103. Whitney took part in 90; Gore in 64; Keefe in 51; Welch in 47; Foster in 37; Murphy in 28; Hatfield in 27; Titcomb in 23; Brown in 17, and Crane in but 11. All the others played in less than ten games. The first nine were Keefe p, Ewing c, Connor 1b, Richardson 2b, Whitney 3b, Ward ss, O'Rourke If, Slattery cf, and Tiernan, rf, these playing the nine positions respectively. The appended table presents an interesting epitome of the work done on the field by the New

York team in the championship contests of the past season:

### NEW YORK. vs.

------Victories | 8 | 14 | 12 | 11 | 10 | 14 | 15 | | 84 Defeats |11 | 5 | 8 | 7 | 7 | 5 | 4 || 47 **Drawn Games** |1|1|0|2|2|0|1||7 Series Won |0|1|1|1|0|1|1||5 Series Lost |1|0|0|0|0|0|0|1 Series Unfinished | 1 | 1 | 0 | 1 | 1 | 1 | 1 | 6 Victories by Forfeit | 0 | 0 | 0 | 0 | 1 | 0 | 0 | 1 "Chicago" Victories | 2 | 1 | 1 | 2 | 4 | 3 | 6 || 19 "Chicago" Defeats | 1 | 0 | 1 | 0 | 1 | 0 | 0 || 3 Single Figure | 5 | 12 | 10 | 11 | 8 | 11 | 14 | | 71 Victories 

Single Figure |11 | 4 | 8 | 5 | 7 | 5 | 4 || 44 Defeats Double Figure |3|2|2|0|1|3|2||13 Victories Double Figure |0|1|0|2|0|0|1|| 4 Defeats Extra Inning Games | 1 | 2 | 3 | 1 | 1 | 0 | 1 || 9 Victories at Home | 4 | 8 | 5 | 5 | 6 | 7 | 8 || 43 Defeats at Home | 5 | 1 | 5 | 3 | 4 | 2 | 3 || 23 Victories Abroad |4|6|7|5|4|7|7||40Defeats Abroad | 6 | 4 | 3 | 4 | 3 | 3 | 1 || 24

### THE PITCHING RECORD.

The pitching record of the champion team of 1888 is worthy of note in regard to the figures showing the victories won and defeats sustained by each pitcher in his games with the seven opposing clubs. Here is the record in full, the names being given in the order of percentage of victories. Despite this method of estimating the pitching strength there is no questioning the fact of the superiority of Keefe, Welch and Titcomb according to the record each made against the clubs they were opposed to:

[Illustration: NEW YORK TEAM.

1 TITCOMB 2 KEIFE\* 3 WHITNEY 4 \* 5 WARD 6 RICHARDSON 7
FOSTER

8 WELCH 9 MUIRIL \* 10 CRANE 11 GEORGE 12 EWING 13 CONNOR 14
HATFIELD.

15 GORE 16 O'ROURKE 17 TIERNAN 18 MURPHY 19 BROWN]

[\*\*Proofreaders note: In some cases the caption identifying the players was indecipherable. These are marked with an \*]

George | 0| 0| 0| 0| 0| 0| 1| 0| 0| 1| 1| 0| 0| 0|| 2| 1|.666

[Footnote 1: The game forfeited by Pittsburg is, of course, not included.]

In the pitching averages, based on the existing method of estimating earned runs off the pitching, the record stands as follows:

[\*\*Proofreaders note B: \* undecipherable number\*\*]

The other three pitchers did not pitch in a dozen games.

# THE FULL LEAGUE RECORD.

The following record presents the scores of the total victories won by every League Club each year since the National League was organized, the table presenting the figures of thirteen consecutive seasons from 1876 to 1888 inclusive:

# THE COMPLETE RECORD.

Following is a summary showing the results of each year's campaign since the organization of the League:

#### 1876.

### 1877.

#### 1878.

### 1879.

|Won |Lost|Per cent. ------Providence | 55 | 23 | .705 Boston | 49 | 29 | .628 Chicago | 44 | 32 | .579 Buffalo | 44 | 32 | .579 Cincinnati | 38 | 36 | .514 Cleveland | 24 | 53 | .312 Troy | 19 | 56 | .253 Syracuse | 15 | 27 | .357

## 1880.

|Won |Lost|Per cent.

Chicago | 67 | 17 | .798
Providence | 52 | 32 | .619
Cleveland | 47 | 37 | .559
Troy | 41 | 42 | .494
Worcester | 40 | 43 | .482
Boston | 40 | 44 | .474
Buffalo | 24 | 58 | .293
Cincinnati | 21 | 59 | .263

#### 1881.

|Won |Lost|Per cent.

Chicago | 56 | 28 | .667

Providence | 47 | 37 | .559

Buffalo | 45 | 38 | .542

Detroit | 41 | 43 | .488

Troy | 39 | 45 | .464

Boston | 38 | 45 | .458

Cleveland | 36 | 48 | .429

Worcester | 32 | 50 | .390

# 1882.

|Won |Lost|Per cent.

Chicago | 55 | 29 | .655
Providence | 52 | 32 | .619
Buffalo | 45 | 39 | .536
Boston | 45 | 39 | .536
Cleveland | 42 | 40 | .512
Detroit | 42 | 41 | .506
Troy | 35 | 48 | .422
Worcester | 18 | 66 | .214

## 1883.

|Won |Lost|Per cent.

Boston | 63 | 35 | .643 Chicago | 59 | 39 | .602 Providence | 58 | 40 | .592 Cleveland | 55 | 42 | .567 Buffalo | 52 | 45 | .539 New York | 46 | 50 | .479 Detroit | 40 | 58 | .408 Philadelphia | 17 | 81 | .173

```
1884.
```

Detroit | 28 | 84 | .250

1885.

|Won |Lost|Per cent.

Chicago | 87 | 25 | .776

New York | 85 | 27 | .758

Philadelphia| 56 | 54 | .509

Providence | 53 | 57 | .481

Boston | 46 | 66 | .410

Detroit | 41 | 67 | .379

Buffalo | 38 | 74 | .339

St. Louis | 36 | 72 | .333

1886.

|Won |Lost|Per cent.

Chicago | 90 | 34 | .725

Detroit | 87 | 36 | .707

New York | 75 | 44 | .630

Philadelphia | 71 | 43 | .622

Boston | 56 | 61 | .478

St. Louis | 43 | 79 | .352

Kansas City | 30 | 91 | .247

Washington | 28 | 92 | .233

1887.

|Won|Lost|Per cent.

Detroit | 79 | 45 | .637 Philadelphia| 75 | 48 | .610 Chicago | 71 | 50 | .587 New York | 68 | 55 | .553 Boston | 61 | 60 | .504 Pittsburg | 55 | 69 | .444 Indianapolis| 46 | 76 | .377 Washington | 37 | 89 | .294

1888.

|Won |Lost|Per cent.

New York | 84 | 47 | .641

```
Chicago | 77 | 58 | .510
Philadelphia | 69 | 61 | .531
Boston | 70 | 64 | .522
Detroit | 68 | 63 | .519
Pittsburg | 66 | 68 | .493
Indianapolis | 50 | 85 | .370
Washington | 48 | 86 | .358
```

A summary of the above shows that the Chicago club won the championship six times; the Boston club three times; the Providence club twice, and the Detroit and New York clubs once each. The Chicago club has the best record of a single season--90 victories and 34 defeats-and the highest percentage of victories .798. The only clubs which played in every single season were the Chicago and Boston clubs.

#### THE LEAGUE AVERAGES FOR 1888.

The following is the official batting record of players members of League Clubs who have taken part in fifteen or more championship games.

#### SEASON OF 1888.

```
[**Proofreaders note: Table has been split into two parts in order to fit on page.**]
```

```
|G|T| |
                |a|i|R|
                |m|m|u|
                |e|e|n|
                |s|s|s|
                1
                |P|a|S|
 1
                |||t|c|
RΙ
                 |a| |o|
a |
                 |y|B|r|
n l
         1
                 | e | a | e | Ave.
k |
         | d | t | d | per
. |NAME.
            ICLUB
                       |.|.|.|Game.
1| Anson
            Chicago
                       |134|515|101| 0.75
2| Beckley
            |Pittsburg | 71|283| 35| 0.49
3| Ryan
            |Chicago
                       |130|549|115| 0.88
4| Kelly
           |Boston
                     |105|440| 85| 0.81
5|{Ewing
            |New York | |103|415| 83| 0.80
 |{Brouthers |Detroit
                     |129|522|118| 0.91
6| Quinn
            |Boston
                      | 38|156| 19| 0.50
7| White
           Detroit
                    |125|527| 75| 0.60
8 Johnston | Boston
                       |135|585|102| 0.75
9| Tiernan | New York | 113|443| 75| 0.66
10| Connor
             |New York | |134|481| 98| 0.63
11| Richardson | Detroit
                       | 57|266| 60| 1.05
12|{Van Haltren|Chicago | 81|318| 46| 0.56
 |{Nash
           |Boston
                      |135|526| 71| 0.52
13 Duffy
            |Chicago
                     | 71|298| 60| 0.84
```

```
14| Thompson | Detroit | 55|238| 51| 0.92
             |Indianapolis|132|513| 84| 0.63
15| Hines
16|{Rowe
              Detroit
                       |105|451| 62| 0.59
 |{Miller
           |Pittsburg |103|404| 50| 0.48
               |Detroit | 44|167| 28| 0.63
17 Conway
            |Washington |136|503| 77| 0.56
18| Hoy
19|{Buckley
              |Indianapolis| 71|260| 27| 0.38
 |{O'Rourke
             |New York | |107|409| 50| 0.46
             |New York | 17| 59| 4| 0.23
20| Brown
21| Glasscock | Indianapolis | 112 | 442 | 63 | 0.56
22|{Hanlon
                       |108|459| 64| 0.59
              Detroit
 |{McGuire
             |Phil. &
                       | 15| 64| 17| 0.46
                 -1 1 1 1
         Detr't.
                       | 72|258| 32| 0.44
23| Bennett
             |Detroit
24|{Dunlap
              |Pittsburg | 81|317| 41| 0.50
 |{Denny
            |Indianapolis|126|524| 92| 0.73
25| Nicholson | Detroit | 24| 85| 11| 0.46
26 Sutcliffe | Detroit
                      | 49|191| 17| 0.34
27| Pettit
            |Chicago
                       | 43|169| 24| 0.56
28| Ward
             |New York | |122|510| 70| 0.57
29|{Williamson |Chicago
                           |132|452| 75| 0.57
 |{Beaton
            Detroit
                      | 16| 56| 8| 0.50
30| Pfeffer
            |Chicago
                        |135|517| 90| 0.66
31| Ganzell
             Detroit
                        | 93|386| 45| 0.48
32|{Clements |Philadelphia| 85|323| 26| 0.30
 |{Brown
            |Boston
                       |107|426| 62| 0.58
 |{Ray
           |Boston
                      | 50|206| 26| 0.52
            |Philadelphia|130|504| 53| 0.40
33| Farrar
              |Philadelphia| 57|236| 27| 0.47
34|{Sanders
                      | 45|167| 14| 0.31
 |{Getzein
            Detroit
 |{Slattery |NewYork
                        |103|391| 49| 0.47
                       |130|524| 71| 0.54
35| Twitchell |Detroit
            |Pittsburg | 90|362| 61| 0.63
36| Carroll
             |Indianapolis|128|481| 57| 0.44
37| Bassett
38|{Hornung
               Boston
                          |107|431| 61| 0.57
                       |104|417| 66| 0.63
 |{Wise
            |Boston
39|{Burns
                         |134|483| 60| 0.44
             |Chicago
             |Philadelphia|123|524| 74| 0.60
 |{Andrews
            |Indianapolis| 66|248| 35| 0.53
 |{Myers
40| Shoeneck | Indianapolis | 48|169| 15| 0.31
41|{Sullivan |Chicago
                        | 75|314| 40| 0.53
            |Philadelphia|120|451| 71| 0.59
 |{Fogarty
42| Kuhne
              |Pittsburg |137|520| 60| 0.44
43| Sunday
              |Pittsburg |119|501| 68| 0.57
44| Farrell
                        | 63|241| 34| 0.54
            Chicago
45|{Wood
              |Philadelphia|105|429| 67| 0.63
 |{Coleman
              |Pittsburg |115|434| 48| 0.41
46|{Tate
            Boston
                       | 40|148| 18| 0.45
            |Indianapolis| 37|131| 14| 0.38
 |{Healy
47| Delehanty | Philadelphia | 74|290 | 40 | 0.54
48| Richardson | New York | | 135 | 561 | 82 | 0.60
49|{Daily
            |Washington |110|453| 56| 0.50
 |{O'Brien
            |Washington |133|528| 42| 0.31
```

```
50|{Wilmot
             |Washington |119|473| 61| 0.51
 |{Dalrymple |Pittsburg | 56|223| 19| 0.33
51| Irwin
            |Washington | 37|126| 14| 0.38
52|{Irwin
            |Philadelphia|124|444| 51| 0.41
            |Indianapolis|133|500| 87| 0.65
 |{Seery
            |New York | 64|254| 37| 0.57
 |{Gore
53|{McGeachy |Indianapolis|118|452| 45| 0.38
 |{Esterbrook |Indianapolis| 64|246| 21| 0.32
 |{Whitney
             NewYork
                         | 90|328| 28| 0.31
                        | 28|110| 16| 0.57
54|{Sutton
             Boston
           |Indianapolis| 57|202| 14| 0.24
 |{Daily
55|{Mulvey
              |Philadelphia| 99|394| 37| 0.37
                          | 24 | 79 | 6 | 0.25
 |{Radbourne |Boston
56|{Cleveland | N.Y.& Pitts.| 40|145| 17| 0.42
 |{Shomberg | Indianapolis | 29|112 | 11 | 0.38
57 Darling
             |Chicago
                        | 20| 75| 13| 0.65
             |Pittsburg | 73|255| 21| 0.29
58| Maul
59|{Myers
             |Washington |132|502| 47| 0.35
 |{Smith
            |Pittsburg |130|477| 61| 0.44
              |Philadelphia| 16| 63| 5| 0.31
60| Hallman
61| Gleason
              |Philadelphia| 23| 83| 4| 0.17
62| Campau
               Detroit
                         | 70|251| 28| 0.40
63|{Scheffler |Detroit
                        | 27 | 94 | 17 | 0.63
 |{Burdock
             |Boston
                        |21|79|5|0.24
64| Donnelly
              |Washington |122|428| 43| 0.35
65| Widner
             |Washington | 15| 60| 4| 0.26
66 Morrill
            |Boston
                       |134|486| 60| 0.44
67 Arundel
             |Washington | 16| 51| 2| 0.12
                         | 54|205| 20| 0.37
68|{Clarkson |Boston
 |{Fields
           |Pittsburg | 44|169| 22| 0.50
69|{Schriver |Philadelphia| 39|134| 15| 0.38
 |{McShannic |Pittsburg | 26| 98| 5| 0.19
             |Philadelphia| 80|275| 31| 0.38
70| Bastian
71| Daily
                       | 65|219| 34| 0.52
            Chicago
72| Welch
             |New York | 47|169| 16| 0.34
73| Mack
             |Washington | 85|300| 49| 0.57
74| Schock
              |Washington | 90|317| 46| 0.51
75|{Fuller
            |Washington | 49|170| 11| 0.22
 |{Shreve
            |Indianapolis| 36|115| 10| 0.28
76|{Flint
                       | 22| 77| 6| 0.27
            |Chicago
 |{Hatfield
           |New York | 27|105| 7| 0.26
77| O'Rourke |Boston
                          | 20| 74| 3| 0.15
78| Buffinton | Philadelphia | 44 | 156 | 13 | 0.29
79| Whitney
              |Washington | 42|141| 13| 0.31
80| Murphy
              New York
                          | 28|106| 11| 0.39
81| Klusman
               |Boston
                          | 28|107| 9| 0.32
82|{Madden
               |Boston
                          | 19| 67| 7| 0.36
 |{Krock
                       | 39|134| 9| 0.23
            Chicago
83|{Deasley
              |Washington | 34|127| 6| 0.17
 |{Wells
            Detroit
                     | 16| 57| 5| 0.31
84| Glenn
             |Boston
                        | 19 | 65 | 8 | 0.42
85| Casey
             |Philadelphia| 33|118| 11| 0.33
86| Baldwin
              |Chicago
                         | 30|106| 11| 0.37
```

```
87|{Sowders |Boston
                        | 35|122| 14| 0.40
           |Indianapolis| 20| 68| 6| 0.30
 |{Burdick
 |{Foster
           |New York | 37|136| 15| 0.40
88| Boyle
            |Indianapolis| 37|125| 13| 0.35
            |Pittsburg | 50|175| 6| 0.12
89| Galvin
90| Gruber
            |Detroit | 27| 92| 8| 0.29
91| O'Day
             |Washington | 47|166| 6| 0.12
92| Staley
            |Pittsburg | 24| 85| 6| 0.25
93| Keefe
            |New York | 51|181| 10| 0.19
94| Titcomb
             |New York | 23| 82| 6|0.26
95| Morris
            |Pittsburg | 54|186| 12|0.22
        |F| | | | |
 |r| | |
        |s| | |
                   |B|
        |t| |T|
                    |a|
        | s |
        |B| e|t|
                    | e |
        |a| r|a|
                    |s|
 |s| c|l| | |
                   |e|e|| |S|
 | | n | B | | t |
R|
         |H|t|a| |o|
a |
         |i| a|s| |I|
         | t | g | e | Ave. | e | Ave.
n |
k |
         |s| e|s|per |n|per
. |NAME.
            | . | . | . |Game.| . |Game.
--+----
1| Anson
            |177|.343|252| 1.88| 28| 0.20
2| Beckley | 97|.342|121| 1.70| 20| 0.28
           |182|.331|285| 2.19| 60| 0.46
3| Ryan
           |140|.318|205| 1.95| 56| 0.53
4| Kelly
           |127|.306|195| 1.89| 53| 0.51
5|{Ewing
 |{Brouthers | 160|.306|270| 1.86| 34| 0.26
            | 47|.301| 43| 1.92| 12| 0.31
6| Quinn
7| White
           |157|.298|200| 1.60| 12| 0.09
8| Johnston | 173|.295|276| 2.04| 35| 0.26
9| Tiernan | | 130 | .293 | 182 | 1.61 | 52 | 0.46
            |140|.291|224| 1.67| 27| 0.20
10 Connor
11| Richardson | 77|.289|117| 2.05| 13| 0.23
12|{Van Haltren| 90|.283|130| 1.60| 21| 0.26
 |{Nash
           |149|.283|209| 1.54| 20| 0.15
13| Duffy
           | 84|.282|121| 1.70| 13| 0.18
14| Thompson | 67|.281|111| 2.02| 5| 0.09
15| Hines
            |144|.280|186| 1.40| 31| 0.23
16|{Rowe
             |125|.277|168| 1.60| 10| 0.09
 |{Miller
         |112|.277|139| 1.35| 27| 0.26
17 Conway
             | 46|.275| 59| 1.34| 1| 0.02
18| Hoy
           |138|.274|171| 1.26| 82| 0.60
19|{Buckley | 71|.273| 95| 1.33| 4| 0.05
 |{O'Rourke |112|.273|154| 1.44| 25| 0.23
```

| 16|.271| 17| 1.00| 1| 0.06

20 Brown

```
21| Glasscock |119|.269|145| 1.29| 48| 0.43
             |122|.265|157| 1.45| 38| 0.35
22|{Hanlon
 |{McGuire | 17|.265| 23| 1.35| 0| 0.00
23| Bennett | 68|.263|102| 1.41| 4| 0.05
             | 83|.261|106| 1.30| 24| 0.29
24|{Dunlap
            |137|.261|220| 1.74| 32| 0.25
 |{Denny
25| Nicholson | 22|.259| 33| 1.37| 6| 0.25
26| Sutcliffe | 49|.257| 59| 1.20| 6| 0.12
          | 43|.254| 62| 1.44| 7| 0.16
27 Pettit
             |128|.251|154| 1.26| 38| 0.31
28| Ward
29|{Williamson |113|.250|175| 1.32| 25| 0.19
 |{Beaton
            | 14|.250| 25| 1.56| 1| 0.06
30| Pfeffer |129|.249|193| 1.43| 64| 0.47
31| Ganzell | 96|.248|119| 1.28| 12| 0.13
32|{Clements | 80|.247|100| 1.17| 3| 0.03
 |{Brown
            |104|.247|155| 1.45| 46| 0.43
           | 51|.247| 65| 1.30| 7| 0.14
 |{Ray
          |124|.246|155| 1.19| 21| 0.17
33| Farrar
34|{Sanders | 58|.245| 74| 1.29| 13| 0.22
 |{Getzein | 41|.245| 50| 1.11| 6| 0.13
 |{Slattery | 96|.245|122| 1.18| 26| 0.25
35| Twitchell |128|.244|167| 1.28| 14| 0.10
36| Carroll | 88|.243|117| 1.22| 18| 0.19
37| Bassett |116|.241|147| 1.15| 24| 0.19
38|{Hornung |103|.239|134| 1.25| 29| 0.27
 |{Wise
            |100|.239|155| 1.49| 33| 0.31
39|{Burns
             |115|.238|152| 1.13| 34| 0.25
 |{Andrews |125|.238|157| 1.27| 35| 0.28
            | 59|.238| 72| 1.09| 28| 0.42
 |{Myers
40| Shoeneck | 40|.237| 44| 0.91| 11| 0.23
41|{Sullivan | 74|.235|117| 1.56| 9| 0.12
 |{Fogarty |106|.235|137| 1.14| 58| 0.48
             |122|.234|175| 1.28| 34| 0.25
42| Kuhne
             |117|.233|140| 1.18| 71| 0.59
43| Sunday
44| Farrell
            | 56|.232| 80| 1.27| 8| 0.12
45|{Wood
             | 99|.230|154| 1.46| 20| 0.19
 |{Coleman | 100|.230|118| 1.02| 15| 0.13
            | 34|.229| 44| 1.10| 3| 0.07
46|{Tate
            | 30|.229| 42| 1.10| 5| 0.13
 |{Healy
47| Delehanty | 66|.227| 82| 1.10| 38| 0.51
48| Richardson |127|.226|176| 1.30| 35| 0.26
            |102|.225|139| 1.26| 44| 0.40
49|{Daily
            |119|.225|167| 1.25| 10| 0.08
 |{O'Brien
50|{Wilmot
            |106|.224|146| 1.22| 46| 0.38
 |{Dalrymple | 50|.224| 64| 1.14| 7| 0.12
51| Irwin
            | 28|.222| 36| 0.97| 15| 0.40
52|{Irwin
            | 98|.220|115| 0.92| 19| 0.15
 |{Seery
            |110|.220|163| 1.23| 80| 0.60
            | 56|.220| 72| 1.12| 11| 0.17
 |{Gore
53|{McGeachy | 99|.219|115| 0.97| 49| 0.41
 |{Esterbrook | 54|.219| 61| 0.95| 11| 0.17
 |{Whitney | 72|.219| 87| 0.96| 7| 0.07
54|{Sutton
            | 24|.218| 32| 1.14| 10| 0.35
```

```
|{Daily
          | 44|.218| 52| 0.91| 15| 0.26
             | 85|.215|105| 1.06| 18| 0.12
55|{Mulvey
 |{Radbourne | 17|.215| 18| 0.75| 4| 0.16
56|{Cleveland | 31|.214| 51| 1.27| 4| 0.10
 |{Shomberg | 24|.214| 33| 1.13| 6| 0.20
57| Darling | 16|.213| 27| 1.35| 0| 0.00
             | 54|.211| 71| 0.97| 9| 0.12
58| Maul
59|{Myers
             |104|.207|139| 1.05| 20| 0.15
            | 99|.207|131| 1.00| 37| 0.27
 |{Smith
60| Hallman | 13|.206| 19| 1.19| 1| 0.06
61| Gleason | 17|.205| 20| 0.87| 3| 0.13
62 Campau
              | 51|.203| 65| 0.93| 27| 0.38
63|{Scheffler | 19|.202| 24| 0.89| 4| 0.15
 |{Burdock | 16|.202| 16| 0.76| 1| 0.05
64| Donnelly | 86|.201|104| 0.85| 44| 0.36
65| Widner | 12|.200| 12| 0.80| 1| 0.06
66| Mo*rill | 96|.197|135| 1.00| 21| 0.15
67| Arundel | 10|.196| 12| 0.75| 1| 0.06
68|{Clarkson | 40|.195| 53| 0.98| 5| 0.09
 |{Fields | 33|.195| 47| 1.07| 9| 0.20
69|{Schriver | 26|.194| 36| 0.92| 2| 0.05
 |{McShannic | 19|.194| 20| 0.77| 3| 0.11
70| Bastian | 53|.192| 62| 0.77| 12| 0.15
71| Daily
            | 42|.191| 54| 0.83| 10| 0.15
72| Welch
             | 32|.189| 42| 0.89| 4| 0.08
73 Mack
             | 56|.186| 77| 0.90| 31| 0.36
74 Schock
             | 58|.183| 77| 0.85| 23| 0.25
75|{Fuller
            | 31|.182| 38| 0.77| 6| 0.12
            | 21|.182| 24| 0.66| 5| 0.14
 |{Shreve
76|{Flint
           | 14|.181| 17| 0.77| 1| 0.04
 |{Hatfield | 19|.181| 20| 0.74| 8| 0.29
77| O'Rourke | 13|.175| 13| 0.65| 2| 0.10
78| Buffinton | 27|.173| 32| 0.72| 1| 0.02
79| Whitney | 24|.170| 27| 0.64| 3| 0.07
80| Murphy
              | 18|.169| 20| 0.71| 3| 0.10
81| Klusman | 18|.168| 28| 1.00| 3| 0.11
              | 11|.164| 11| 0.58| 4| 0.21
82|{Madden
           | 22|.164| 25| 0.64| 1| 0.02
 |{Krock
83|{Deasley | 20|.157| 23| 0.67| 2| 0.06
            | 9|.157| 10| 0.63| 0| 0.00
 |{Wells
84| Glenn
             | 10|.154| 12| 0.63| 0| 0.00
             | 18|.152| 22| 0.66| 2| 0.06
85 Casey
86| Baldwin | 16|.151| 24| 0.80| 4| 0.13
87|{Sowders | 18|.147| 20| 0.57| 1| 0.03
 |{Burdick | 10|.147| 11| 0.55| 0| 0.00
 |{Foster
            | 20|.147| 27| 0.73| 13| 0.35
88| Boyle
             | 18|.144| 21| 0.57| 1| 0.03
89 Galvin
            | 25|.143| 31| 0.62| 4| 0.08
90| Gruber
             | 13|.141| 17| 0.63| 0| 0.00
91| O'Day
             | 23|.138| 25| 0.53| 3| 0.06
92| Staley
             | 11|.129| 12| 0.50| 2| 0.08
93| Keefe
             | 23|.127| 33| 0.64| 3| 0.06
94 | Titcomb | 10|.122 | 13 | 0.56 | 5 | 0.21
```

## FIELDING RECORD.

Of Players, Members of League Clubs, who have taken part in fifteen or more Championship Games, Season of 1888.

## FIRST BASEMEN.

```
1
           | | N|i|i| |e
           | | u | m | e | T | r
     Τ
           |G| m|e|I| o|c
     |a| b|s|d| t|e
     1
           |m|e||i|a|n
     Ι
           |e| r|A|n| I|t
     Ι
           |s| |s|g| |a A
I
     | | P|s| | C|g c
Ι
           |P|u|i|E|h|ec
||| t|s|r|a| e
R|
      |a| |t|r|n| p
a |
      Τ
           |y| O|i|o| c| t
n l
      1
           |e|u|n|r|e| e
k |
      Т
           |d|t|g|s|s|d
. |NAME.
        |CLUB. |.|.|.|.|.
```

--+----

- 1| Anderson | Chicago | | 134 | 1314 | 65 | 20 | 1399 | .985
- 2 | Connor | New York | | 133 | 1337 | 43 | 26 | 1406 | .981
- 3 Beckley | Pittsburg | 71 | 744 | 19 | 16 | 779 | .979
- | Farrar | Philadelphia | 130 | 1345 | 53 | 30 | 1428 | .979
- | Morrill | Boston | | 134 | 1398 | 72 | 31 | 1501 | .979
- 4| Esterbrook|Indianapolis| 61| 628| 20| 16| 654| .976
- 5 | Coleman | Pittsburg | 25 | 235 | 4 | 6 | 245 | .975
- | O'Brien | Washington | 132 | 1272 | 38 | 33 | 1343 | .975
- 6| Shoeneck | Indianapolis | 48 | 501 | 16 | 14 | 531 | .973
- 7| Brouthers | Detroit | |129|1345| 48| 42|1435| .970
- 8 | Maul | | Pittsburg | 37 | 392 | 9 | 13 | 414 | .968
- 9| Shomberg | Indianapolis | 15 | 136 | 0 | 5 | 141 | .964

## SECOND BASEMEN.

		· -···-· ··
1	1	
1	1	
1	1	u m e  T r
1	1	G m e I o c
	1	a  b s d  t e
1	1	m  e   i  a n
1	1	e  r A n  l t
	1	s   s g   a A
1	1	
	1	P  u i E  h e c
1	1	t s r  a  e
R		a   t r n  p
a		y O i o c  t

```
n |
                |e|u|n|r|e| e
               |d|t|g|s|s|d
k |
. NAME.
           CLUB.
                      |.|.|.|.|.
1 | Bastian | Philidelphia | 65 | 145 | 258 | 23 | 427 | .946
2| Richardson|New York | | 135| 321|423| 46| 790| .942
3 | Danlap | Pittsburg | 81 | 237 | 276 | 33 | 546 | .939
4 Nicholson | Detroit | 24 | 44 | 71 | 8 | 123 | .935
5 | Pfeffer | Chicago | 135 | 421 | 457 | 65 | 943 | .931
6| Richardson|Detroit | 57| 173|185| 29| 387| .925
7| Bassett | Indianapolis | 128 | 250 | 423 | 57 | 730 | .921
8 | Meyers | Washington | 132 | 271 | 399 | 60 | 730 | .918
                      | 28| 63| 75| 13| 151| .914
9 Kinsman | Boston
10| Quinn | "
                  | 38| 97|115| 20| 232| .913
           |Pittsburg | 56| 131|184| 33| 348| .905
11| Smith
12| Nash
           |Boston | 31| 90|108| 21| 219| .904
13| Burdock | "
                    | 21| 53| 68| 13| 134| .903
14| Ganzell | Detroit | 51| 110|168| 31| 309| .899
15| Delehanty | Philadelphia | 56 | 129 | 170 | 44 | 343 | .871
THIRD BASEMEN.
       1
               | | N|i|i| |e
               | | u | m | e | T | r
               |G|m|e|I|o|c
               |a| b|s|d| t|e
               |m|e||i|a|n
               |e|r|A|n|I|t
               |s| |s|g| |a A
 | | P|s| | C|g c
 |P| u|i|E| h|e c
 ||| t|s|r|a| e
R|
                |a| |t|r|n| p
        -
a |
                |y| O|i|o| c| t
n |
                |e|u|n|r|e| e
k |
                |d|t|g|s|s|d
           CLUB.
. NAME.
                      |.|.|.|.|.
               -----
                     |104| 139|250| 37| 426| .913
1| Nash
           Boston
           |Pittsburg | 74| 95|166| 26| 287| .909
2 Kuhne
3 | McShannie | " | 26 | 39 | 49 | 9 | 97 | .907
           |Chicago |134| 194|273| 49| 516| .905
4 Burns
           |Indianapolis| 96| 158|214| 44| 416| .894
5 Denny
           |Philadelphia| 99| 87|174| 32| 293| .890
6 Mulvey
7| Whitney | New York | 90| 90|184| 35| 309| .886
8 | Donnelly | Washington | 117 | 126 | 230 | 51 | 407 | .874
                    | 27| 82| 47| 13| 92| .858
9| Sutton
           |Boston
           |Detroit |125| 146|244| 65| 455| .857
10| White
11| Ewing
           |New York | 21| 32| 29| 15| 76| .802
12| Buckley | Indianapolis | 21 | 17 | 28 | 12 | 57 | .789
13| Cleveland |NY & Pitts'g| 40| 27| 57| 23| 107| .785
```

```
| | N|i|i| |e
              | | u | m | e | T | r
              |G| m|e|I| o|c
              |a| b|s|d| t|e
              |m|e||i|a|n
              |e| r|A|n| I|t
              |s| |s|g| |a A
              | | P|s| | C|g c
              |P| u|i|E| h|e c
1
              ||| t|s|r|a| e
R|
               |a| |t|r|n| p
              |y|O|i|o|c|t
a |
              |e|u|n|r|e| e
n |
k |
              |d|t|g|s|s|d
. |NAME.
           CLUB.
                    |.|.|.|.|.
          |Indianapolis| 23| 65| 88| 14| 167| .916
1| Denny
2| Kuhne
           |Pittsburgh | 63| 112|159| 25| 296| .915
3 Smith
          |Pittsburgh | 74| 90|246| 37| 373| .900
3|{Glasscock |Indianapolis|109| 201|334| 59| 594| .900
|{Irwin
        |Philadelphia|121| 204|374| 64| 642| .900
|{Shock
          |Washington | 52| 84|168| 28| 280| .900
|{Sutcliffe | Detroit | 24| 39| 88| 14| 141| .900
4| Williamson|Chicago | | 132 | 120 | 375 | 62 | 557 | .888
                   | 89| 179|271| 57| 507| .887
5| Wise
          |Boston
6| Ray
          Boston
                   | 47| 58|130| 26| 214| .878
          |Detroit |103| 133|312| 72| 517| .860
7 Rowe
         |Washington | 27| 54| 87| 23| 164| .859
8| Irwin
          |New York | | 122 | 185 | 331 | 86 | 602 | .857
9| Ward
10| Fuller
         |Washington | 47| 67|140| 38| 245| .854
FIELDERS
              | | N|i|i| |e
               | | u | m | e | T | r
              |G|m|e|I|o|c
              |a| b|s|d| t|e
              |m|e| |i| a|n
              |e| r|A|n| I|t
              |s| |s|g| |a A
              | | P|s| | C|g c
1
              |P|u|i|E|h|ec
||| t|s|r|a| e
R|
               |a| |t|r|n| p
a |
        |y|O|i|o|c|t
               |e|u|n|r|e| e
n |
k |
        1
               |d|t|g|s|s|d
           CLUB.
. NAME.
                     -----+---+----+----+----
1|{O'Rourke |New York | 87| 136| 13| 6| 149| .959
          |New York | |113 | 174 | 16 | 8 | 198 | .959
|{Tiernan
2 Glenn
           |Boston
                   | 19| 42| 2| 2| 46| .956
```

3| Sanders |Philadelphia| 25| 38| 5| 2| 46| .955 4| Hornung |Boston |107| 151| 10| 9| 170| .947 5| Maul |Pittsburgh | 34| 59| 8| 4| 71| .943 6| Seery |Indianapolis|133| 258| 19| 18| 295| .939 7| Sunday |Pittsburgh |119| 292| 27| 21| 340| .938 |Detroit | 70| 101| 10| 8| 119| .932 8|{Campau |{McGeachy |Indianapolis|117| 194| 27| 16| 237| .932 9| Petit |Chicago | 43| 46| 8| 4| 58| .931 10| Fogarty |Philadelphia|116| 239| 26| 20| 285| .929 11|{Sullivan | Chicago | 75| 114| 13| 10| 137| .927 |{Coleman |Pittsburgh | 90| 160| 20| 14| 194| .927 12|{Slattery | New York | 103| 187| 16| 18| 221| .918 |{Hanlon |Detroit |108| 230| 7| 21| 258| .918 13| Miller |Pittsburgh | 32| 58| 7| 6| 71| .915 14| Daily |Washington |100| 179| 19| 19| 217| .912 15| Hines |Indianapolis|124| 255| 13| 26| 294| .911 15| Delehanty | Philadelphia | 17 | 28 | 3 | 3 | 34 | .911 16| Duffy |Chicago | 67| 103| 19| 12| 134| .910 17| Dalrymple |Pittsburgh | 57| 80| 9| 9| 98| .908 18| Wood |Philadelphia|103| 175| 15| 20| 210| .904 19 Andrews |Philadelphia|123| 210| 23| 25| 258| .903 20 Johnston | Boston |135| 286| 30| 36| 352| .897 20| Hoy |Washington |136| 296| 26| 37| 359| .897 21| Brown |Boston |107| 172| 18| 22| 212| .896 22| Shock |Washington | 35| 59| 7| 8| 74| .892 23| Fields |Pittsburgh | 29| 49| 6| 7| 62| .887 24| Twitchell | Detroit | | 129| 195| 13| 27| 235| .885 |Chicago | 31| 50| 3| 7| 60| .883 25| Farrell 26| Thompson | Detroit | 55| 86| 4| 12| 102| .882 27| Ryan |Chicago | 125 | 217 | 84 | 35 | 286 | .877 28| Van Haltren|Chicago | 54| 73| 9| 12| 94| .872 28| Wilmot |Washington |119| 260| 19| 41| 320| .872 29| Foster |New York | 37| 64| 5| 12| 81| .851 30| Scheffler |Detroit | 27| 49| 1| 9| 59| .847 31| Gore |New York | 64| 88| 4| 18| 110| .836 32| Carroll |Pittsburg | 38 | 45 | 2 | 10 | 57 | .824 33| Kelly |Boston | 31 | 28 | 4 | 12 | 44 | .727

# CATCHERS' AVERAGES.

1		
1	-	N   i   i      e
		u   m   e    T   r
		G m e I P o c
1		a  b   s   d  a  t   e
		m e   i s a n
1		e  r   A   n  s  I   t
		s   s g e   a A
1		P s  d C g c
1		P u i E  h e c
		t   s   r   B   a   e
R		a   t r A n  p
a		y O i o L c  t

```
n |
               |e|u|n|r|L|e|e
k |
               |d|t|g|s|S|s|d
           CLUB.
. NAME.
                     2 | Ganzell | Detroit | |25|156 | 41 | 9|15|221 | .891
3 Daily | Chicago
                   |69|400|107|33|36|576| .880
4| Clements | Philadelphia | 84 | 494 | 104 | 47 | 39 | 684 | .874
5 | Ewing | New York | | 78 | 480 | 143 | 35 | 65 | 723 | .861
6 Wells | Detroit | 16 | 96 | 25 | 11 | 9 | 141 | .858
7| Myers | Indianapolis|46|211| 63|21|27|322| .851
|Washington |79|361|152|47|48|608| .843
9 Mack
10|{Deasley |Washington |31|177| 60|20|25|282| .840
 |{Murphy |New York |28|186| 56|23|23|288| .840
11| Darling | Chicago | |20|139| 26|12|21|198| .833
12| Buckley |Indianapolis|48|213| 60|31|28|332| .822
13| Miller | Pittsburg | 68| 268| 76| 35| 48| 427| .805
14| O'Rourke |Boston
                       |20| 89| 37|17|14|157| .803
15| Tate
          Boston
                    |40|188| 64|43|19|314| .802
16| Kelly
         Boston
                    |74|367|146|77|54|644| .796
17| Carroll |Pittsburg |53|265| 58|37|46|406| .795
18| Daily | Indianapolis|42|215| 69|34|41|359| .791
19| Brown | New York | | 17 | 134 | 24 | 19 | 26 | 203 | .778
20| Farrell | Chicago | |31|171| 50|32|34|287| .770
21| Schriver | Philadelphia | 27 | 148 | 39 | 28 | 29 | 244 | .760
22| Arundel | Washington | 16| 63| 16| 15| 21| 115| .687
```

## PITCHERS' RECORD IN ALPHABETICAL ORDER

[\*\*Proofreaders note: To fit the page I broke this chart into 2 tables\*]

```
1
             | |T
                  |R | |R | |F M|
             | |I |u | |u |
                               li al
             | |m |n | |n | |r d|
      I
             | |e |s | |s | |s e|
      I
             | |s | |
                       |t |
             |G| o |S b| |E b| | b|
             | a|a f |C y|
                         |a y| |B y|
      ١
             | m|t |o |
                         |r | |a | P
             | e| O | r O | | n O | | s O | e
      I
             |s|Bp|ep|
                          |e p| |e p| r
             | |a p |d p|
                          |d p|
                                | p|c
      I
             | P|t o | o|
                         | 0
                               |H o| e
      1
             | | | n | n |
                         | n|
                               |i n| n
      I
             |a| e| e|
                         | e|
                                |t e| t
             | y| n | n|
                         | n| |s n| a
             |e| t | t|Ave. | t|Ave. | t| g
             |d| s| s|per | s|per | s| e
NAME.
         CLUB.
                   |.| .| |Game.| .|Game.| .|.
```

```
Buffinton | Philadelphia | 44 | 1492 | 134 | 3.04 | 72 | 1.63 | 321 | .215
                      |28| 960 | 125|4.46 | 65| 2.32| 233|.242
Baldwin
          |Chicago
Burdick
         |Indianapolis |20| 700 | 88|4.40 | 52| 2.60| 167|.238
Boyle
           " " |37|1294 | 181|4.89 | 90| 2.43| 317|.245
                     |44|1508 | 168|3.82 | 84| 1.81| 315|.208
Conway
          Detroit
Clarkson
                      |53|1885 | 239|4.51 | 120| 2.26| 436|.231
          Boston
          |Philadelphia |32|1141 | 153|4.78 | 86| 2.69| 296|.259
Casey
Getzein
          |Detroit
                    |45|1626 | 224|4.98 | 137| 3.04| 402|.247
          |Philadelphia |23| 791 | 106|4.61 | 57| 2.48| 200|.252
Gleason
                    |50|1760 | 193|3.86 | 123| 2.46| 437|.248
Galvin
         |Pittsburg
Gruber
         |Detroit
                    |27| 934 | 124|4.59 | 57| 2.11| 199|.213
         |Indianapolis |37|1326 | 204|5.51 | 128| 3.46| 357|.269
Healy
Krock
                     |39|1294 | 143|3.66 | 74| 1.89| 293|.226
         |Chicago
                      |50|1643 | 149|2.99 | 75| 1.50| 329|.200
Keefe
         New York
Madden
          IBoston
                      |19| 648 | 84|4.42 | 53| 2.79| 154|.237
Morris
         |Pittsburg
                    |54|1911 | 213|3 94 | 114| 2.11| 459|.240
O'Day
         |Washington |46|1545 | 215|4.67 | 108| 2.34| 374|.242
Radbourne |Boston
                       |24| 791 | 110|4.58 | 67| 2.79| 192|.242
Shreve
          |Indianapolis |35|1235 | 210|6.00 | 134| 3.82| 356|.2*8
          |Boston
Sowders
                      |35|1219 | 155|4.43 | 69| 1.97| 283|.232
Staley
         |Pittsburg
                    |24| 774 | 103|4.29 | 58| 2.41| 186|.240
Sanders
          |Philadelphia |31|1097 | 113|3.64 | 57| 1.84| 247|.225
Titcomb
          New York
                       |23| 756 | 97|4.21 | 41| 1.78| 159|.210
Van Haltren|Chicago
                       |27| 967 | 160|5.92 | 81| 3 00| 264|.273
Welch
         New York
                      |47|1592 | 156|3.32 | 80| 1.70| 330|.207
Whitney
```

```
I
               | | T | F | | B
                              | IP
      I
               | N| i | i| |a
                            | |e
      1
               |u|m|e||so|T|r
      I
               | m| e | I| W|e p c| o |c
               | b| s | d| i|s p a| t |e
      1
               |e| |i| || o ||a|n
               |r|A|n|d|gn||I|t
      I
               | | s | g | | i e e | | a A
               |P|s||P|v n d|C|g c
      1
               |u|i|E|i|e t |h|e c
      I
               |t|s|r|t|nsb|a|e
      1
               | | t | r | c |
                           a|n| p
               |O|i|o|h|o||c|t
      1
               |u|n|r|e| n ||e| e
               | t | g | s | s |
                            s|s|d
NAME
          ICLUB
                      1.1.1.1
                                  | . | . |
```

Buffinton |Philadelphia|31|322|10|12| 62 |437| .808

Baldwin |Chicago |11|208| 5|18| 99 | 341 | .642 **Burdick** |Indianapolis|14| 87| 5|14| 44 | 164 | .616 Boyle " " |14|180| 7|20| 59 |280| .692 Conway Detroit |10|267| 7|12| 57 |353| .784 Clarkson |Boston |24|351|22|37| 119 |553| .678 Casey |Philadelphia|15|176| 9|15| 48 |263| .726 Getzein |Detroit |29|276|16|24| 52 |397| .768

```
Gleason
          |Philadelphia| 6|128|13|14| 53 |214| .626
Galvin
         |Pittsburg |23|224|10|11| 58 |326| .758
Gruber
         |Detroit | 4|121| 8|14| 42 |189| .661
Healy
         |Indianapolis| 5|206|15|22| 81 |329| .641
Krock
         |Chicago
                   | 4|217|12|18| | 45 |296| .746
         |New York | |29|410|17|24| | 86 | 566| .775
Keefe
Madden
          |Boston
                     | 4| 95| 4| 8| 28 |139| .712
Morris
         |Pittsburg |20|240| 8|17| 70 |355| .732
O'Day
         |Washington |19|252| 7|23| 123 |424| .639
                      |14|104| 6| 9| 44 |177| .666
Radbourne |Boston
Shreve
          |Indianapolis| 7|173|16|31| 94 |321| .560
                     |23|192| 8|16| 71 |310| .693
Sowders
          Boston
         |Pittsburg | 8|127| 5| 8| 52 |200| .675
Staley
Sanders | Philadelphia | 17 | 194 | 7 | 10 | 34 | 262 | .805
Titcomb
          |New York | 1|157| 8| 9| 48 |223| .708
Van Haltren|Chicago
                      |25|181| 5|24| 53 |288| .715
Welch
         |New York | |16|248|17|20| 113 |414| .637
Whitney | Washington | 24 | 145 | 11 | 10 | 60 | 250 | .676
```

#### BATTING AND FIELDING RECORD

Of Clubs, Members of the National League of Professional B. B. Clubs.

\* \* \* \* \*

SEASON OF 1888.

[\*\*Proofreaders note: Table split into three parts to fit on page]

```
RΙ
                ||BATTING
        1
            -
a l
               ||Times|
                          |Ave.|
                                  |Ave.
        |Games||Games||at |Runs |per |Runs |per
n l
k |CLUB
           |Played|Won ||Bat |Scored|Game|Earned|Game
1|New York | 137 | 84 || 4751| 659 |4.81| 334 | 2.44
2|Chicago | 135 | 77 || 4616| 734 |5.43| 441 | 3.26
       | [1]|| |
                     - 1
3|Philadelphia| 130 | 69 || 4496| 535 |4.11| 272 | 2.09
          | 137 | 70 || 4835 | 669 |4.88 | 355 | 2.59
5|Detroit | 134 | 68 || 4859| 721 |5.38| 423 | 3.15
6|Indianapolis| 137 | 66 || 4678| 531 |3.87| 308 | 2.27
           | [2]|| |
                      1 1
7|Pittsburg | 136 | 50 || 4626| 600 |4.41| 269 | 1.97
8|Washington | 136 | 48 | 4548 | 482 | 3.54 | 225 | 1.65
```

[Footnote 1: 1 game forfeited to Philadelphia] [Footnote 2: 1 game forfeited to New York]

```
|BATTING
|First| | |Ave. | |Ave.
|Base |Per- |Total| per |Bases |per
|CLUB |Hits |centage|Bases| Game |Stolen|Game
```

-----

```
IFIELDING
          |T |F |
                                ĮΡ
          |i |i |
                               |e
          |m |e |
                     |r
                      1
          |e A|I |
                                c A
         |s s|d |
                            e c
          | s|i |
                               In c
                     1
          | i|n E|
                    |t e
                           | s | g r | Passed | Bases |
                                      a p
          | t | r | Balls | given |
      |Number| i| o|and |Opponents|
                                         e e
      | Put | n | r | Wild | on Called | Total | d
CLUB
         | Out | g | s|Pitches|Balls |Chances|
------
New York | 3633 | 2349 | 432 | 205 | 302 | 6921 | .864
Chicago | 3549 | 2305 | 409 | 200 | 289 | 6752 | .867
Philadelphia 3469 | 2189 | 429 | 144 | 200 | 6431 | .879
        | 3652 | 2288 | 520 | 162 | 270 | 6892 | .861
Boston
Detroit | 3579 | 2172 | 474 | 128 | 181 | 6534 | .880
Indianapolis | 3581 | 2048 | 408 | 159 | 225 | 6421 | .876
Pittsburg | 3545 | 2097 | 453 | 189 |
                                  296 | 6580 | .857
Washington | 3497 | 2062 | 522 | 173 | 313 | 6567 | .846
```

TIE GAMES.--New York 7, Chicago 1, Philadelphia 1, Boston 3, Detroit 3, Pittsbnrg 4, Indianapolis 1, Washington 2.

## THE VETERANS OF THE LEAGUE.

Those of the players who have taken part in League contests for not less than ten years are entitled to the honor of belonging to the ranks of the veterans of the League, and they include the following representative players, the majority of whom are now in League Clubs:

```
James L. White | 13 | 1101 | 4610 | 1439 | .312
            | 13 | 1184 | 5112 | 1591 | .311
Paul Hines
E. B. Sutton | 13 | 1007 | 4196 | 1216 | .289
John F. Morrill | 13 | 1194 | 4685 | 1253 | .267
John J. Burdock | 13 | 871 | 3584 | 911 | .254
           | 11 | 1080 | 4370 | 1421 | .325
M. J. Kelly
A. Dalrymple | 11 | 909 | 4041 | 1198 | .296
Joseph Start | 11 | 776 | 3366 | 995 | .295
E. N. Williamson | 11 | 1071 | 4163 | 1133 | .274
Geo. F. Gore | 10 | 886 | 3689 | 1157 | .313
Hardy Richardson | 10 | 910 | 3974 | 1230 | .309
John W. Glasscock | 10 | 952 | 3847 | 1089 | .283
Chas. W. Bennett | 10 | 709 | 2720 | 761 | .279
Joseph Hornung | 10 | 858 | 3706 | 988 | .266
F. S. Flint | 10 | 708 | 2759 | 669 | .242
Jas. McCormick | 10 | 499 | 1957 | 464 | .237
D. W. Force | 10 | 746 | 2873 | 598 | .208
```

Of these Sutton, Dalrymple, Burdock, and Force are in the service of minor League Clubs, while the retired players include Start and McCormick.

Those who have played for less than ten years and not less than seven include the following second class of veterans, the first class being limited to players who have a credit of a decade of service:

```
|Number |Number |
             lof
                       |First |
                  |Seasons|Games |Times | Base | Perc-
Name.
            |played.|played.|at bat.| hits.| entage
-----
Dennis Brouthers | 9 | 845 | 3578 | 1267 | .354
Rodger Connor | 9 | 943 | 3870 | 1309 | .338
             9 | 827 | 3548 | 1067 | .300
J. C. Howe
Geo. A. Wood | 9 | 854 | 3677 | 1024 | .278
M. C. Dorgan | 9 | 660 | 2719 | 756 | .277
Thomas Burns | 9 | 900 | 3597 | 990 | .275
Edwin Hanlon
             | 9 | 893 | 3629 | 972 | .267
Jno. M. Ward | 9 | 1046 | 4403 | 1169 | .265
           | 9 | 796 | 3136 | 796 | .254
A. A. Irwin
Jno. Farrell | 9 | 729 | 3048 | 776 | .254
M. Welch
            | 9 | 491 | 1817 | 433 | .238
B. Gilligan
           | 9 | 510 | 1848 | 380 | .209
Jos. F. Galvin | 9 | 524 | 2000 | 418 | .208
Wm. Ewing
             | 8 | 640 | 2708 | 812 | .299
Fred Dunlap
            | 8 | 707 | 2972 | 867 | .292
P. Gillespie
           | 8 | 703 | 2907 | 817 | .278
Thomas York | 8 | 566 | 2291 | 617 | .269
Robert Ferguson | 8 | 538 | 2209 | 596 | .269
Jas. E. Whitney | 8 | 525 | 2085 | 555 | .266
Jeremiah Denny | 8 | 824 | 3308 | 881 | .266
Chas. Radbourn | 8 | 530 | 2092 | 517 | .247
George Shaffer | 7 | 521 | 2137 | 602 | .281
Sam W. Wise | 7 | 698 | 2826 | 785 | .277
```

```
Jno. E. Clapp | 7 | 398 | 1688 | 465 | .275

W. A. Purcell | 7 | 500 | 2136 | 559 | .261

J P. Cassidy | 7 | 416 | 1718 | 433 | .252

J. J. Gerhardt | 7 | 565 | 2182 | 489 | .224

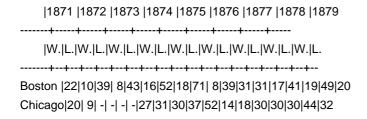
Geo. E. Weidman | 7 | 338 | 1273 | 22* | .1*4

| | | | [A] | [A]

[**Proofreaders note A: * Indecipherable number**]
```

Of the above Gillespie, Dorgan, Clapp, York, Ferguson and Cassidy have retired from field service.

One of the most interesting records of the games played in the professional arena during the past eighteen years of the existence, first of the old National Association from 1871 to 1875 inclusive, and then of the National League from 1876 to 1888 inclusive, is that of the contests each year between the rival Boston and Chicago clubs, the former winning the pennant in 1872, '73, '74, '75, '77 and '78, and also in 1883; while Chicago won it in 1876 and in 1880, '81, '82, '85 and '86. As a matter for interesting reference, we give below the full record of victories and defeats scored by the two clubs from 1871 to 1888 inclusive. The Chicago Club did not play in 1872 and 1873, having been burned out in the great fire of '71.





# THE LEAGUE'S PRESIDENT.

The close of the League campaign of 1888 saw the President of the League, Mr. N. E. Young, enter upon a new era in the history of his official duties, first as Secretary, then as President-Secretary, two positions he has so faithfully and efficiently filled since the organization of the League. Mr. Young was prominent in organizing the first professional National Association; and but for him Mr. Chadwick would not have been able to have carried out his project of dividing the baseball fraternity into the two officially recognized classes which he did when he started the first professional Association in 1871. From that year to 1875 inclusive, Mr. Young acted as Secretary of the old National Association, and when it was superseded by the National League in 1876 he was elected Secretary of the new organization, Mr. Bulkely, the present Governor of Connecticut, being the League's first President. Mr. Young was also

Secretary under the Presidency of Mr. A. G. Mills, and when that gentleman resigned, the worthy Secretary was elected to the joint offices of President, Secretary and Treasurer of the League, and this position he has most capably filled ever since.

A Washington journalist has this well-merited compliment to say of the veteran:

"The rugged honesty of the League president is a matter with which those interested in base ball have long been familiar. His residence is in Washington, and he was for years a player and umpire, having all the ups and downs usual to their lot, but he is now in very comfortable circumstances. The duties of his office require a cool-headed man, able to do justice to all without fear or favor. It is singularly trying at times, but though the intense rivalry of the different clubs sometimes causes the managers to lose their heads and charge unfairness against the umpires, not a word has ever been said that would in any way compromise Nick Young. It is an honor and credit to the baseball magnates that they have such a man at the head of the League."

THE JOINT RULES COMMITTEE AND THEIR WORK.

[Illustration: N.E. Young.]

The work accomplished by the Joint Rules Committee of the National League and the American Association at their meeting in New York in November, 1888, ranks with the best on record in the revision of the playing rules of the game, and the successful results achieved in improving the code was largely due to the marked efficiency evinced by the chairman of the Committee, Mr. Chas. H. Byrne, the president of the Brooklyn club, who was indefatigable in doing the large amount of revisory work which was thrown upon the committee. In the face of a very noisy and sensational demand for radical changes in the rules governing the game, the committee, as a whole, manifested a wise conservatism in several respects, which cannot help but be of material assistance in advancing the welfare of the game at large. In the first place, by reducing the powers of the attack nearer to an equality with those of the defence--which result was accomplished when they reduced the number of called balls from five to four--they not only adopted a rule which will moderate the dangerous speed in delivering the ball to the bat, but they thereby afforded the batsman an additional chance for more effective work at the bat. This latter point, too, has been aided by reducing the number of outs the batsman has hitherto been unfairly subjected to. The rule which puts batsmen out on catches of foul balls, which, since the game originated, has been an unfair rule of play, has seen its best day; and this year the entering wedge to its ultimate disappearance has been driven in, with the practical result of the repeal of the foul tip catch. This improvement, too, is in the line of aiding the batting side, as it gets rid of one of the numerous ways of putting the batsman out.

The argument brought to bear in favor of the elimination of outs from foul balls from the code was in the main as follows:

When the batsman hits a fair ball, while at the same time that he gives the fielders a chance to put him out, he himself is also given an equal chance of making a base or of scoring a run; but when he hits a foul ball, while he affords the fielders an opportunity to catch him out, no such compensating advantage is given him in the way of earning a base or a run as in the case of a fair hit ball; and it is in this that the working of the foul ball rule becomes so palpably unjust. It is sufficient punishment for hitting a foul ball that he, as batsman, be deprived of making a base, without adding the unjust penalty of an out. This one sided condition of things, too, is increased when a double play is made on the catch of a foul ball, for not only is the batsman unfairly punished, but also the base runner who may have made the base by a clean hit.

It is this latter unfair rule which the committee repealed in getting rid of the foul fly tip; and now a batsman who has earned his base by a safe hit and who runs to the next base on a foul fly tip ball caught by the catcher, can no longer be put out on the double play, as he is now allowed to return to the base he left on the hit, as in the case of a foul ball not caught.

Another step in advance was made by the committee when they officially recognized a sacrifice hit as a factor in team work at the bat. Hitherto far too great stress has been laid upon the alleged skill of the batsman in making extra hits--two and three baggers and home runs--at the cost of giving due credit to the batting which forwards base runners and sends in runs. The work of the slugging batsman who, nearly every time he goes to the bat when no one is on the bases, makes an extra hit, does not compare with that of the team worker who either by a single base hit or a sacrifice hit forwards a runner round the bases, or sends a run in. Here is where the batting averages prove to be complete failures so far as affording a criterion of a batsman's value in team work is concerned; which work, by the way, is neither more nor less than that of forwarding base runners or sending runs in by batting--for one batsman may make four extra base hits in a game without forwarding a runner or sending in a run in a single instance, while another batsman may make but one safe hit and three sacrifice hits, and yet either forward as many runners or send in as many runs.

Probably the best piece of work done by the committee was the amendment they made to the rules governing the umpire, wherein, in defining the powers of an umpire to impose a fine of not less than \$5 nor more than \$25 for abusive, threatening or improper language to the umpire, an amendment was made as follows:

"A repetition of the offence shall subject such player to a removal from the game, and the immediate substitution of another player then in uniform."

Lastly, the rule admitting of an extra substitute being allowed to play in the game, at the option of the captain of either of the contesting teams, though an experiment, gives promise of being a desirable amendment. The classifying of the code of rules so as to facilitate the finding of any special rule during the hurry of a contest in progress, was also a

desirable improvement. Take it altogether, the present committee did excellent work at their Fall meeting of 1888.

## OVERRUNNING THE BASES.

Twenty odd years ago George Wright suggested to the Chairman of the old National Association's Committee of Rules that it would be a good plan to allow base runners to overrun first base, giving them the privilege to return and touch the base again without being put out, before attempting to make another base. The suggestion was adopted, and the rule went into effect in 1870, and it has been in operation ever since. When the amendment was presented at the convention of 1869, a delegate wanted the rule applied to all bases, but the majority preferred to test the experiment as proposed at first base. The rule of extending the over-running to all the bases was advocated at the last meeting in 1888 of the Joint Committee of Rules, but it was not adopted. The rule is worthy of consideration, in view of the constant sprains and injuries of one kind and another arising from sliding to bases. There has not been a single instance of an injury occurring from the working of the rule of overrunning first base since the rule was adopted, while serious injuries are of daily occurrence in match games, arising from collisions at other bases than first, and these are due entirely to the absence of the overrunning rule. The most irritating disputes caused by questions involved in sliding to bases and in running up against base players, are also due to the same cause. Why not put a stop to these injuries and these disputes by giving the base runner the same privileges in overrunning second, third and home bases that he now has in overrunning first base? In every way will the adoption of the rule suggested be an improvement, and not the least of its advantages will be its gain to base running, which is, next to fielding, the most attractive feature of our game.

## THE PATRONS OF BALL GROUNDS.

There are two classes of the patrons of professional baseball grounds which club Presidents and Directors have their choice in catering to for each season, and these are, first, the reputable class, who prefer to see the game played scientifically and by gentlemanly exemplars of the beauties of the game; and second, the hoodlum element, who revel in noisy coaching, "dirty ball playing," kicking against the umpires, and exciting disputes and rows in every inning. The Chicago, Philadelphia and Boston Clubs in the League have laid out nearly \$200,000 within the past two years in constructing their grounds for the express purpose of eliciting the very best patronage of their respective cities. The Brooklyn Club have excelled in this respect in the American Association by constructing their grounds for a similar class of patrons. But all of the clubs have not followed this example, the majority committing the blunder of considering only the tastes and requirements of the hoodlum class apparently in catering for patronage. This is a great financial mistake. Experience has shown conclusively that it pays best to cater solely for the best class of patronage. The work in doing this is so much more satisfactory for one thing, and it is sure to be the most remunerative. If there is any sport which yields a fair equivalent in the special attractions it presents for an admission fee of half a dollar, it is such ball playing as was

exhibited during the past season on the grounds of the leading clubs of the National League. A feature of the attendance at the League games of 1888 was the presence of the fair sex in such goodly numbers. Where the ladies congregate as spectators of sports a refining influence is brought to bear which is valuable to the welfare of the game. Besides which, the patronage of ladies improves the character of the assemblages and helps to preserve the order without which first-class patronage cannot be obtained.

#### THE VALUE OF TEAM WORK.

Nothing has been more gratifying to the admirers of the game in the practical experience of improved points of play realized during the season of 1888, than the growing appreciation, by the most intelligent patrons of the game, of the value of team work at the bat, and its great superiority as an element of success in winning pennants, to the old school plan of record batting as shown in the efforts to excel solely in home run hitting and the slugging style of batting.

So intent have been the general class of batsmen on making big batting averages that the science of batting and the advantages to be derived from "playing for the side of the bat" have been entirely lost sight of until within the past year. Now, however, the best judges of play in the game have begun to "tumble to" the benefits and to the attractions of team work at the bat, as illustrated by skillful sacrifice hits, batting to help base-runners around and to bring runs in, and not that of going to the bat with the sole idea of trying to "hit the ball out of the lot," or "knock the stuffing out of it," in the effort to get in the coveted home run. with its costly expenditure of physical strength in the 120 yards spurt in running which it involves.

There is one thing the season's experience has shown, and that is that field captains of intelligence and judgment, like Anson, Comiskey, Ward, Irwin, et al. have come to realize the fact that team batting is a very important element in bringing about pennant winning, and by team batting is meant the rule which makes everything secondary in the work of the batsman to the important point to forward men around the bases and to bring runs in. The batsman who excels in the essentials of the art of batting is the true leader, though he may not make a three-bagger or a home run more than half a dozen times in a season's batting. And a part of team work at the bat is sacrifice hitting--sacrifice hits being hits which, while they result in the striker's retirement, nevertheless either forward runners to the bases or bring runs in. After a batsman has become a base-runner, whether by a hit, a fielding error, or a battery error, if he be forwarded to second by a safe bunt or a neat tap of the ball, both being base hits; or by a sacrifice hit, the batsman is equally entitled to credit if he forward a runner by such hit.

In regard to the slugging tactics which the batsman goes in for extra hits at all costs, it may partly be regarded as a very stupid piece of play at the bat to endeavor to make a home run when there is no one on the bases to benefit by it, and for the reason that it subjects the batsman to a violent sprinting of 120 yards, and professional sprint-runners who enter for runs of that distance, even when in training for the effort,

require a half-hour's good rest before making another such effort. And yet there are batsmen who strive to make hits which necessitate a 120 yards run two or three times in a single game. Do field captains who go in for this sluggish style of batting ever think of the wear and tear of a player's physical strength in this slugging business?

#### EVILS IN THE PROFESSIONAL ARENA.

The two great obstacles in the way of the success of the majority of professional ball players are wine and women. The saloon and the brothel are the evils of the baseball world at the present day; and we see it practically exemplified in the failure of noted players to play up to the standard they are capable of were they to avoid these gross evils. One day it is a noted pitcher who fails to serve his club at a critical period of the campaign. Anon, it is the disgraceful escapade of an equally noted umpire. And so it goes from one season to another, at the cost of the loss of thousands of dollars to clubs who blindly shut their eyes to the costly nature of intemperance and dissipation in their ranks. We tell you, gentlemen of the League and Association, the sooner you introduce the prohibition plank in your contracts the sooner you will get rid of the costly evil of drunkenness and dissipation among your players. Club after club have lost championship honors time and again by this evil, and yet they blindly condone these offences season after season. The prohibition rule from April to October is the only practical rule for removing drunkenness in your teams.

# PRIVATE SIGNALS IN COACHING.

The coaching of base runners by private signals is an improvement in the game which is bound to come into vogue eventually. The noisy method of coaching which disgraced most of the American Association club teams in 1888 is doomed to die out. In the case of the coaching of deaf mutes, like Hoy and others, private signals had to be employed, and it can readily be seen how effective these can be made to be when properly systematized. There is not a single point in noisy verbal coaching which aids base-runners. In fact, in five cases out of six, it is a detriment to the runner. The fact is, the whole object of rowdy coaching is to annoy and confuse the battery players and not to help base-running. The way to rattle both the catcher and pitcher with the best effect, and to do it legitimately, is by private coaching. In this way a pitcher is more likely to get bothered in his endeavors to interpret the private signals than by the noisiest of verbal coaching.

[Illustration: Brooklyn Grounds.]

THE AMERICAN ASSOCIATION.

THE CHAMPIONSHIP CAMPAIGN OF 1888.

The championship campaign of the American Association in 1888 proved to be exceptionally interesting in one respect, and that was in the close contest for the lead between the St. Louis, Brooklyn, Athletic and Cincinnati Clubs. Another feature was the fact that the best managed and

most ably captained team of the eight clubs deservedly bore off the championship honors of the season; and that, too, against the strong team of picked star players which the Brooklyn Club gathered together at such cost to oppose the champions. The season was also made specially noteworthy by the fact that the St. Louis Club came in victors in the race for the fourth consecutive season, a record no other club except the Boston has ever been able to equal, and in the case of the Boston Club it was done before the organization of the National League. The pennant race was commenced on April 18, on which date the Louisville team began play at St. Louis, and the Cincinnatis at Kansas City in the West; while the Cleveland team opened at Brooklyn, and the Baltimore at Philadelphia in the East, the victors being the St. Louis, Cincinnati, Brooklyn, and Baltimore teams. By the end of April the Cincinnati and Athletic teams led in the West and East, with St. Louis and Brooklyn occupying fourth and fifth positions respectively, in the race. Before the end of May, while Cincinnati stood in the van, St. Louis had pulled up to second place, and Brooklyn had secured third position, the Athletics being fourth. In June Cincinnati fell off and St. Louis went to the front, with Brooklyn a close second, and the Athletics third. In July, Cincinnati rallied well and pushed the Athletics down to fourth place, while St. Louis and Brooklyn still occupied the leading positions. It was during the week ending July 15 that Brooklyn held first place with a percentage of .676 to St. Louis .639; before the month ended, however, St. Louis pulled up to .662, while Brooklyn stood at .641.

August proved to be a fatal month for Brooklyn, they only winning 8 games out of 22 won and lost this month, the result of their tumble being their retirement to fourth place, Cincinnati rallying well this month, while St. Louis began to look sure for the pennant, the Athletics ending the month a good third in the race. In September the Athletics pressed the Cincinnatis hard, and drove them out of second place, and before the month ended it was made evident that the closing part of the campaign would see a hot fight for the second position in the race between the Athletic and Brooklyn teams, September seeing the St. Louis team a fixture for first place, while Cincinnati was kept back in fourth position. By the close of September, St. Louis held first with a percentage of .691; the Athletics were second, with .615; Brooklyn third with .606, and Cincinnati fourth with .574. October saw a close struggle between the Athletic and Brooklyn teams for second place, and had the former team been kept temperate they would have finished second; but they "boozed" too much in October, and this gave Brooklyn the chance to take the position from them, and when the campaign ended on the 17th of October the record left the eight clubs occupying the following relative positions:

Won.   Lost.   Per Ct.
St. Louis   92   43   .681
Brooklyn   88   52   .629
Athletic   81   52   .609
Cincinnati  80   54   .597
Baltimore   57   80   .416
Cleveland   50   82   .378
Louisville  48   87   .355

In the above record the Athletic Club is credited with one victory and Baltimore with one defeat less than they were given credit for in the records published at the close of the season. The game was taken out of the record by the following order of President Wikoff:

NEW YORK, October 16.

W.S. KAMES, Esq, Secretary Athletic Base Ball Club, Philadelphia:

\_Dear Sir:\_--I find on examination that the Baltimore Athletic game of June 10, 1888, played at Gloucester, N.J., and won by your club, and which

has been counted in the regular championship series as a postponed game of

April 21, was irregular, for the reason that the said postponed game of April 21 was played off by your club in Philadelphia as per authority of my official circular No. 36, on May 16, 1888. Therefore, the game won by the Athletic Club on June 10 cannot be counted in the regular championship

series. Yours truly,

WHEELER C. WIKOFF, Secy.

It will be seen that the St. Louis Club won the championship, and for the fourth consecutive time, thus breaking the record. The Brooklyns, by a liberal expenditure of money toward the close of the season, succeeded in strengthening sufficiently to head off the Athletics for second place, and the latter had to be content with third position. The Cincinnatis did good work toward the close, despite the sale of several valuable players, and almost succeeded in closing the gap between fourth and third places; as it was, they ended a close fourth. Baltimore secured fifth place by a goodly margin over the sixth club, Cleveland. Louisville finished seventh, the lowest position the club ever occupied. Kansas City, though the tail-ender, nevertheless made an excellent first-season record. Neither the St. Louis nor Brooklyn Clubs lost a series. They split even with ten victories each in their games, and Brooklyn stood alone in winning the series from every other club. The Brooklyn Club alone played its full schedule of 140 games.

The following is a full and complete summary of the work done by the eight clubs in the championship arena during 1888:

# | i| y| i| t| r| n| l| t | s| n| c| i| e| d| e| y | .| .| .| .| .| .| .| .

Victories | 92| 88| 81| 80| 57| 50| 48| 43 Defeats | 43| 52| 52| 54| 80| 82| 87| 89 Drawn Games | 2| 3| 3| 3| 0| 3| 4| 0 **Total Played** | 137| 143| 136| 137| 137| 135| 139| 132 Per Cent. of Victories |.681|.629|.609|.597|.416|.378|.355|.326 | 4| 6| 4| 3| 2| 0| 1| 0 Series Won Series Lost | 0| 0| 1| 1| 4| 3| 5| 6 Series Tied | 1| 1| 1| 1| 0| 0| 0| 0 Series Unfinished | 2| 0| 1| 2| 1| 4| 1| 1 "Chicago" Victories | 12| 9| 13| 9| 3| 5| 6| 4 "Chicago" Defeats | 4| 9| 5| 7| 8| 12| 6| 10 Home Victories | 60| 52| 51| 56| 30| 32| 26| 25 Home Defeats | 21| 20| 20| 24| 26| 27| 29| 33 Victories Abroad | 29| 36| 30| 24| 27| 18| 22| 18 **Defeats Abroad** | 22| 32| 32| 50| 31| 23| 58| 56 Extra Innings Victories | 3 | 7 | 5 | 8 | 3 | 1 | 2 | 1 Extra Innings Defeats | 6| 3| 7| 4| 3| 1| 5 2 Extra Innings Drawn | 2| 2| 2| 2| 0| 1| 1| 0 Single Figure Victories | 73 | 74 | 57 | 56 | 48 | 37 | 37 | 32 Single Figure Defeats | 38 | 46 | 46 | 44 | 59 | 58 | 62 | 65 Double Figure Victories | 19 | 14 | 24 | 24 | 9 | 13 | 11 | 11 Double Figure Defeats | 5| 6| 6| 10| 21| 24| 25| 24 **Batting Average** |.250|.243|.263|.240|.231|.235|.248|.221 Fielding Average |.930|.924|.934|.940|.928|.941|.913|.921 Highest Score in a Game | 18 | 18 | 28 | 18 | 12 | 23 | 18 | 26 Worst Defeat | 5-0| 7-0| 8-0|12-0|14-0|15-0| 9-0|14-0 Won by One Run | 15| 20| 11| 19| 16| 14| 11| 16 Lost by One Run | 18| 15| 15| 14| 10| 19| 10| 15 **Total Runs Scored** | 790| 757| 828| 734| 653| 641|.678| 578 **Total Stolen Bases** | 526| 413| 568| 464| 374| 399| 368| 266

#### THE CHAMPION CLUB TEAM OF 1888.

There were fourteen players of the St. Louis team who took part in forty games and over, the first nine being as follows:

King, pitcher, 65 games; Boyle, catcher, 71 games; Comiskey, first baseman, 137 games; Robinson, second baseman, 134 games; Latham, third baseman, 133 games; White, shortstop, 109 games; O'Neill, left field, 130 games; Lyons, center field, 123 games; and McCarthy, right field, 131 games. The other battery players were Hudson, pitcher, 55 games; Milligan, catcher, 63 games; Chamberlain, pitcher, 40 games; Herr, shortstop, 43 games, and McGarr, second base, 35 games. The other players are not named in the official averages. The first nine who played in one hundred games and over, and who led in batting averages, were O'Neill, McCarthy, Comiskey, Latham, Robinson, White, and Lyons; Hudson, Milligan, Boyle, King and Chamberlain, all of whom played in less than one hundred games, following in order.

In fielding averages, Comiskey, Milligan, O'Neill, Boyle, McCarthy, Lyons, Robinson and Latham.

The feature of the work of the team in winning the pennant was the ability shown by Captain Comiskey in his position; the fine infield work, too, of Latham and Robinson, and the outfielding of O'Neill and McCarthy greatly aiding the batteries of the team. The full summary of the team's work is given below:

```
Victories
               | 10| 10| 10| 14| 16| 16| 16| 92
Defeats
               | 10| 7| 8| 6| 4| 4| 4|| 43
Drawn Games
                   | 1| 1| 0| 0| 0| 0| 0| 2
Series Won
                 | 0| 0| 0| 1| 1| 1| 4
Series Tied
                | 1| 0| 0| 0| 0| 0| 0| 1
Series Unfinished
                   | 0| 1| 1| 0| 0| 0| 0| 2
"Chicago" Victories | 3| 2| 0| 2| 4| 1| 0|| 12
"Chicago" Defeats
                   | 1| 1| 1| 0| 1| 0| 0|| 4
Single Figure Victories | 9 | 10 | 8 | 11 | 13 | 10 | 14 | 75
Single Figure Defeats | 9| 5| 7| 6| 4| 3| 4|| 38
Double Figure Victories | 1 | 0 | 2 | 3 | 4 | 6 | 2 | 18
Double Figure Defeats | 1| 2| 1| 0| 0| 1| 0|| 5
Extra Innings Games | 2| 2| 0| 1| 0| 0| 0|| 5
Victories at Home
                   | 6| 6| 6| 8| 9| 11| 14|| 60
Defeats at Home
                   | 4| 3| 4| 3| 1| 2| 3||21
Victories Abroad
                  | 4| 4| 4| 6| 7| 5| 2||32
Defeats Abroad
                  | 6| 4| 4| 2| 3| 2| 1|| 22
                   | 2| 3| 2| 0| 3| 4| 1|| 15
Won by One Run
Lost by One Run
                   | 5| 1| 4| 4| 1| 1| 2||18
Highest Score in a Game|13-4| 8-1|17-5|16-9|14-4|18-1|14-5|
Worst Defeat
                 |2-11| 0-5|1-10| 2-6| 2-8|4-10| 7-9|
```

The pitching record of the champion team for 1888 is appended:

[\*\*Proofreaders note: Table split into two parts to fit on page]



| B | A | n | a | I | u | s | r | t | c | I | e | i | a | o | h | i | t | v | s | s | I | I | n | i | e | v | | k | e | n | m | I | i | C | I | t | a | o | a | I | i | y | i | t | r | n | I | t | n | c | i | e | d | e | y | . | . | . | . | . | . | | W.|L.|W.|L.|W.|L.|W.|L.|W.|L.|W.|L.|W.|L. | King | 8 | 4 | 6 | 3 | 5 | 4 | 6 | 5 | 1 | 6 | 3 | 6 | 1 | 1 | Hudson | I I | 3 | 3 | 2 | 2 | 0 | 5 | 1 | 7 | 2 | 6 | 0 | 2 | 2

King | 8 | 4 | 6 | 3 | 5 | 4 | 6 | 5 | 1 | 6 | 3 | 6 | 1 | 1

Hudson | 1 | 3 | 3 | 2 | 2 | 0 | 5 | 1 | 7 | 2 | 6 | 0 | 2 | 2

Chamberlain | 1 | 1 | 1 | 1 | 3 | 0 | 1 | 0 | 1 | 0 | 2 | 0 | 2 | 0

Devlin | 0 | 1 | 0 | 1 | 0 | 2 | 0 | 0 | 1 | 0 | 1 | 0 | 4 | 1

Totals |10|10|10| 7|10| 8|14| 6|16| 4|16| 4|16| 4

|Per |Cent of |Totals. Victories. -----+-----| W. | L. | P. | -----| 44 | 21 | 65 | .671 King Hudson | 26 | 10 | 36 | .722 Chamberlain | 11 | 2 | 13 | .853 Devlin | 6 | 5 | 11 | .545 Knauff | 5 | 4 | 9 | .555 Freeman | 0 | 1 | 1 | .000 -----Totals | 92 | 43 | 135 |

The appended record of the six years' work in the American Association championship arena, showing the winning clubs and their managers, as also their victories, defeats and percentage of victories, will be found interesting:

**WINNING** 1 1 YEAR.|CLUB. |MANAGER.|Victories.|Defeats.|Games.|Percentage. ----+------1882 |Cincinnati |Thorner | 55 | 25 | 80 | .680 1883 | Athletic | Simmons | 66 | 32 | 98 | .670 1884 | Metropolitan | Mutrie | 75 | 32 | 107 | .700 1885 |St. Louis |Comiskey| 79 | 33 | 112 | .705

```
      1886 | St. Louis | Comiskey|
      93 | 46 | 139 | .669

      1887 | St. Louis | Comiskey|
      95 | 40 | 135 | .704

      1888 | St. Louis | Comiskey|
      92 | 43 | 135 | .681
```

#### THE MONTHLY RECORD.

The record of the victories and defeats scored each month of the championship campaign is appended, by which it will be seen that the record of the Brooklyn team for October surpassed that of any other club's monthly record of the season. Cincinnatis led in April, Brooklyn in May, the Athletics in June, Cincinnatis in July, St. Louis in August, while in September St. Louis and Brooklyn tied, Brooklyn leading in October. St. Louis's best month's work was done in August, Brooklyn's in October, the Athletics' in June, the Cincinnatis' in July, the Baltimores' in September, the Clevelands' in September, the Louisvilles' in July, and the Kansas Citys' in August. Kansas City was the only club which failed in at least one month to score more victories than defeats, their best record for any month being a tie in victories and defeats. Here is the table in full:



The Athletics' victory over Baltimore on June 10, is not counted in the above table.

The official record of the American Association for the season of 1888 as sent us by President Wikoff, will be found in full below:

# BATTING RECORD.

(In the following, no in or outfielders' record is given unless twenty games have been played in the position, and no pitcher or catcher's record is given unless fifteen games have been played.)

3  Lyons  Athletic	111
4  Reilly  Cincinnati	126
5  Collins  Louisville and B	rooklyn   126
6 Browning  Louisville	99
	. '
7  Orr  Brooklyn	95
8  Burns  Baltimore and B	Brooklyn   129
9  Wolf  Louisville	127
10  McKean  Cleveland	130
11 {Tucker  Baltimore	l 136
{Welch  Athletic	136
.,	
12  Corkhill  Cincinnati and I	
13 {Foutz  Brooklyn	140
{Larkin  Athletic	135
14  Bierbauer  Athletic	134
15  Sullivan  Athletic	28
16  McCarthy  St. Louis	131
17 {Trott  Baltimore	31
., .	1 -
{O'Brien  Brooklyn	136
18  Weaver  Louisville	26
19  Comiskey  St. Louis	137
20  Carpenter  Cincinnati	135
21 {Robinson  Athletic	67
{Mattimore  Athletic	41
22 {Davis  Kansas City	122
	·
{Herr  St. Louis	43
{Stratton  Louisville	65
23  Smith   Athletic and	35
•	35 
Baltimore	
Baltimore 24 {Latham  St. Louis	133
Baltimore 24 {Latham  St. Louis  {Fantz  Cleveland	   133   120
Baltimore 24 {Latham  St. Louis  {Fantz  Cleveland 25  Hudson  St. Louis	   133   120   55
Baltimore 24 {Latham  St. Louis  {Fantz  Cleveland 25  Hudson  St. Louis 26  Griffin  Baltimore	133   120   55   137
Baltimore 24 {Latham  St. Louis  {Fantz  Cleveland 25  Hudson  St. Louis 26  Griffin  Baltimore 27  Pinkney  Brooklyn	133   120   55   137   143
Baltimore 24 {Latham  St. Louis  {Fantz  Cleveland 25  Hudson  St. Louis 26  Griffin  Baltimore	133   120   55   137
Baltimore 24 {Latham  St. Louis  {Fantz  Cleveland 25  Hudson  St. Louis 26  Griffin  Baltimore 27  Pinkney  Brooklyn	133   120   55   137   143
Baltimore 24 {Latham  St. Louis  {Fantz  Cleveland 25  Hudson  St. Louis 26  Griffin  Baltimore 27  Pinkney  Brooklyn 28  Hecker  Louisville	133   120   55   137   143   55
Baltimore 24 {Latham  St. Louis  {Fantz  Cleveland 25  Hudson  St. Louis 26  Griffin  Baltimore 27  Pinkney  Brooklyn 28  Hecker  Louisville 29 {Kappell  Cincinnati  {Terry  Brooklyn	133   120   55   137   143   55   35
Baltimore 24 {Latham  St. Louis  {Fantz  Cleveland 25  Hudson  St. Louis 26  Griffin  Baltimore 27  Pinkney  Brooklyn 28  Hecker  Louisville 29 {Kappell  Cincinnati  {Terry  Brooklyn 30  Milligan  St. Louis	133   120   55   137   143   55   35   30   63
Baltimore 24 {Latham  St. Louis  {Fantz  Cleveland} 25  Hudson  St. Louis 26  Griffin  Baltimore 27  Pinkney  Brooklyn 28  Hecker  Louisville 29 {Kappell  Cincinnati  {Terry  Brooklyn} 30  Milligan  St. Louis 31 {McTamany  Kansas City	133   120   55   137   143   55   35   30   63
Baltimore 24 {Latham  St. Louis  {Fantz  Cleveland} 25  Hudson  St. Louis 26  Griffin  Baltimore 27  Pinkney  Brooklyn 28  Hecker  Louisville 29 {Kappell  Cincinnati  {Terry  Brooklyn} 30  Milligan  St. Louis 31 {McTamany  Kansas City  {Mullane  Cincinnati	133   120   55   137   143   55   35   30   63
Baltimore   24 {Latham   St. Louis   {Fantz   Cleveland   25  Hudson   St. Louis   26  Griffin   Baltimore   27  Pinkney   Brooklyn   28  Hecker   Louisville   29 {Kappell   Cincinnati   {Terry   Brooklyn   30  Milligan   St. Louis   31 {McTamany   Kansas City   {Mullane   Cincinnati   32 {Hamilton   Kansas City   150	133  120   55  137  143   55   35   30   63 /  110
Baltimore   24 {Latham   St. Louis   {Fantz   Cleveland   25  Hudson   St. Louis   26  Griffin   Baltimore   27  Pinkney   Brooklyn   28  Hecker   Louisville   29 {Kappell   Cincinnati   {Terry   Brooklyn   30  Milligan   St. Louis   31 {McTamany   Kansas City   {Mullane   Cincinnati   32 {Hamilton   Kansas City   {Zimmer   Cleveland   Cincinnati   150	133   120   55   137   143   55   35   30   63 /   110   51   35   63
Baltimore   24 {Latham   St. Louis   {Fantz   Cleveland   25  Hudson   St. Louis   26  Griffin   Baltimore   27  Pinkney   Brooklyn   28  Hecker   Louisville   29 {Kappell   Cincinnati   {Terry   Brooklyn   30  Milligan   St. Louis   31 {McTamany   Kansas City   {Mullane   Cincinnati   32 {Hamilton   Kansas City   150	133  120   55  137  143   55   35   30   63 /  110
Baltimore   24 {Latham   St. Louis   {Fantz   Cleveland   25  Hudson   St. Louis   26  Griffin   Baltimore   27  Pinkney   Brooklyn   28  Hecker   Louisville   29 {Kappell   Cincinnati   {Terry   Brooklyn   30  Milligan   St. Louis   31 {McTamany   Kansas City   {Mullane   Cincinnati   32 {Hamilton   Kansas City   {Zimmer   Cleveland   Cincinnati   150	133   120   55   137   143   55   35   30   63 /   110   51   35   63
Baltimore   24 {Latham   St. Louis   {Fantz   Cleveland   25  Hudson   St. Louis   26  Griffin   Baltimore   27  Pinkney   Brooklyn   28  Hecker   Louisville   29 {Kappell   Cincinnati   {Terry   Brooklyn   30  Milligan   St. Louis   31 {McTamany   Kansas City   {Mullane   Cincinnati   32 {Hamilton   Kansas City   {Zimmer   Cleveland   {Goodfellow Cleveland   25    15	133   120   55   137   143   55   35   30   63   63   51   35   63   63   69
Baltimore   24 {Latham   St. Louis   {Fantz   Cleveland   25  Hudson   St. Louis   26  Griffin   Baltimore   27  Pinkney   Brooklyn   28  Hecker   Louisville   29 {Kappell   Cincinnati   {Terry   Brooklyn   30  Milligan   St. Louis   31 {McTamany   Kansas City   {Mullane   Cincinnati   32 {Hamilton   Kansas City   {Zimmer   Cleveland   {Goodfellow Cleveland   {Hotaling   Cleveland   33  Smith   Louisville   Course   Cleveland   C	133   120   55   137   143   55   35   30   63 /   110   51   35   63   69   97   56
Baltimore   24 {Latham   St. Louis   {Fantz   Cleveland   25  Hudson   St. Louis   26  Griffin   Baltimore   27  Pinkney   Brooklyn   28  Hecker   Louisville   29 {Kappell   Cincinnati   {Terry   Brooklyn   30  Milligan   St. Louis   31 {McTamany   Kansas City   {Mullane   Cincinnati   32 {Hamilton   Kansas City   {Zimmer   Cleveland   {Goodfellow Cleveland   {Hotaling   Cleveland   33  Smith   Louisville   34 {Boyle   St. Louis   St. Louis   St. Louis   25  Cleveland   34 {Boyle   St. Louis   St. Lo	133   120   55   137   143   55   35   30   63   63   51   35   63   69   97   56   71
Baltimore   24 {Latham   St. Louis   {Fantz   Cleveland   25  Hudson   St. Louis   26  Griffin   Baltimore   27  Pinkney   Brooklyn   28  Hecker   Louisville   29 {Kappell   Cincinnati   {Terry   Brooklyn   30  Milligan   St. Louis   31 {McTamany   Kansas City   {Mullane   Cincinnati   32 {Hamilton   Kansas City   {Zimmer   Cleveland   {Goodfellow Cleveland   {Hotaling   Cleveland   33  Smith   Louisville   34 {Boyle   St. Louis   {Clark   Brooklyn   25    15	133  120   55  137   143   55   35   30   63 /   110   51   35   63   69   97   56   71
Baltimore   24 {Latham   St. Louis   {Fantz   Cleveland   25  Hudson   St. Louis   26  Griffin   Baltimore   27  Pinkney   Brooklyn   28  Hecker   Louisville   29 {Kappell   Cincinnati   {Terry   Brooklyn   30  Milligan   St. Louis   31 {McTamany   Kansas City   {Mullane   Cincinnati   32 {Hamilton   Kansas City   {Zimmer   Cleveland   {Goodfellow Cleveland   {Hotaling   Cleveland   33  Smith   Louisville   34 {Boyle   St. Louis   {Clark   Brooklyn   35  Cline   Kansas City   Kansas City     35  Cline   Kansas City   35  Cline   Kansas City   35  Cline   Kansas City   35  Cline   Kansas City   35  Cline   Kansas City   35  Cline   Kansas City   35  Cline   Kansas City   35  Cline   Kansas City   35  Cline   Kansas City   35  Cline   35	133   120   55   137   143   55   35   30   63   63   63   69   97   56   71   45   73
Baltimore   24 {Latham   St. Louis   {Fantz   Cleveland   25  Hudson   St. Louis   26  Griffin   Baltimore   27  Pinkney   Brooklyn   28  Hecker   Louisville   29 {Kappell   Cincinnati   {Terry   Brooklyn   30  Milligan   St. Louis   31 {McTamany   Kansas City   {Mullane   Cincinnati   32 {Hamilton   Kansas City   {Zimmer   Cleveland   {Goodfellow Cleveland   {Hotaling   Cleveland   33  Smith   Louisville   34 {Boyle   St. Louis   {Clark   Brooklyn   35  Cline   Kansas City   36  Donohue   36  Do	133   120   55   137   143   55   35   30   63   63   63     110   51   35   63   69   97   56   71   45   73   87
Baltimore   24 {Latham   St. Louis   {Fantz   Cleveland   25  Hudson   St. Louis   26  Griffin   Baltimore   27  Pinkney   Brooklyn   28  Hecker   Louisville   29 {Kappell   Cincinnati   {Terry   Brooklyn   30  Milligan   St. Louis   31 {McTamany   Kansas City   {Mullane   Cincinnati   32 {Hamilton   Kansas City   {Zimmer   Cleveland   {Goodfellow Cleveland   {Hotaling   Cleveland   33  Smith   Louisville   34 {Boyle   St. Louis   {Clark   Brooklyn   35  Cline   Kansas City   36  Donohue   Kansas City   37  Kerins   Louisville   Louisville   Cleveland   Cleveland   Clark   Clark	133  120   55  137   143   55   35   30   63   63   63   63   69   97   56   71   45   73   87
Baltimore   24 {Latham   St. Louis   {Fantz   Cleveland   25  Hudson   St. Louis   26  Griffin   Baltimore   27  Pinkney   Brooklyn   28  Hecker   Louisville   29 {Kappell   Cincinnati   {Terry   Brooklyn   30  Milligan   St. Louis   31 {McTamany   Kansas City   {Mullane   Cincinnati   32 {Hamilton   Kansas City   {Zimmer   Cleveland   {Goodfellow Cleveland   {Hotaling   Cleveland   33  Smith   Louisville   34 {Boyle   St. Louis   {Clark   Brooklyn   35  Cline   Kansas City   37  Kerins   Louisville   38 {Nicol   Cincinnati   Clincinnati   28 {Nicol   Cincinnati   Clincinnati	133   120   55   137   143   55   35   30   63   63   63     110   51   35   63   69   97   56   71   45   73   87
Baltimore   24 {Latham   St. Louis   {Fantz   Cleveland   25  Hudson   St. Louis   26  Griffin   Baltimore   27  Pinkney   Brooklyn   28  Hecker   Louisville   29 {Kappell   Cincinnati   {Terry   Brooklyn   30  Milligan   St. Louis   31 {McTamany   Kansas City   {Mullane   Cincinnati   32 {Hamilton   Kansas City   {Zimmer   Cleveland   {Goodfellow Cleveland   {Hotaling   Cleveland   33  Smith   Louisville   34 {Boyle   St. Louis   {Clark   Brooklyn   35  Cline   Kansas City   36  Donohue   Kansas City   37  Kerins   Louisville   Louisville   Cleveland   Cleveland   Clark   Clark	133  120   55  137   143   55   35   30   63   63   63   63   69   97   56   71   45   73   87
Baltimore   24 {Latham   St. Louis   {Fantz   Cleveland   25  Hudson   St. Louis   26  Griffin   Baltimore   27  Pinkney   Brooklyn   28  Hecker   Louisville   29 {Kappell   Cincinnati   {Terry   Brooklyn   30  Milligan   St. Louis   31 {McTamany   Kansas City   {Mullane   Cincinnati   32 {Hamilton   Kansas City   {Zimmer   Cleveland   {Goodfellow Cleveland   {Hotaling   Cleveland   33  Smith   Louisville   34 {Boyle   St. Louis   {Clark   Brooklyn   35  Cline   Kansas City   37  Kerins   Louisville   38 {Nicol   Cincinnati   Clincinnati   28 {Nicol   Cincinnati   Clincinnati	133   120   55   137   143   55   35   30   63   63   63     110   51   35   63   69   97   56   71   45   73   87   81
Baltimore   24 {Latham   St. Louis   {Fantz   Cleveland   25  Hudson   St. Louis   26  Griffin   Baltimore   27  Pinkney   Brooklyn   28  Hecker   Louisville   29 {Kappell   Cincinnati   {Terry   Brooklyn   30  Milligan   St. Louis   31 {McTamany   Kansas City   {Mullane   Cincinnati   32 {Hamilton   Kansas City   {Zimmer   Cleveland   {Goodfellow Cleveland   {Hotaling   Cleveland   33  Smith   Louisville   34 {Boyle   St. Louis   {Clark   Brooklyn   35  Cline   Kansas City   36  Donohue   Kansas City   37  Kerins   Louisville   38 {Nicol   Cincinnati   {Hogan   Cleveland   Clevelan	133   120   55   137   143   55   35   30   63   63   63     110   51   35   63   69   97   56   71   45   73   87   81   134   77

```
| 134
 41|{Robinson |St. Louis
  |{Stricker |Cleveland
                              | 126
 42|{McPhee |Cincinnati
                                 | 110
  |{Carruthers|Brooklyn
                                | 94
 43| Keenan | Cincinnati
                                | 84
 44|{Tebean
              |Cincinnati
                                | 121
  |{Mack
                              | 110
            |Louisville
 45|{Goldsby |Baltimore
                                | 44
  |{Poorman |Athletic
                               | 85
 46| Esterbrook|Louisville
                                | 23
 47|{O'Brien |Baltimore
                                | 57
  |{Radford |Brooklyn
                               | 91
 48|{Gleason |Athletic
                               | 123
  |{Purcell |Baltimore
                              |119
         and Athletic
 49| White
            |Louisville
                              | 109
         and St Louis.
 50|{Barkley |Kansas City
                                 | 116
  |{Smith
           |Cincinnati
                              | 40
  |{_Bushong__|Brooklyn
                                 | 69
  |{Baldwin |Cincinnati
                               | 66
 51|{Weybing |Athletic
                               | 49
  |{Fagan |Kansas City
                                | 18
 52 Gunning | Athletic
                               | 23
                                | 135
 53|{Shindle |Baltimore
                               | 63
  |{Snyder |Cleveland
 54|{McClellan |Brooklyn and
                                  | 97
         |Cleveland
                                | 79
  |{Sommer |Baltimore
                              | 37
  |{Allen
          |Kansas City
 55| Smith | Brooklyn
                                | 103
 56| Cross
                              | 47
             |Louisville
 57| King
            |St. Louis
                              | 65
 58 | Werrick | Louisville
                               | 109
         |No. of|No. of|
         |Base |Stolen|Av. B.H.
              |Hit. |Bases.|to A.B.
Rank Name.
---+----
 1 O'Neill | 176 | 24 | .332
 2 | Stovey | 171 | 156 | .318
 3| Lyons | 145 | 45 | .325
 4| Reilly | 167 | 80 | .324
 5 | Collins | 164 | 91 | .318
 6| Browning | 120 | 39 | .313
 7| Orr
           | 119 | 16 | .303
 8 | Burns | 158 | 48 | .298
 9| Wolf
           | 159 | 40 | .298
 10| McKean | 161 | 66 | .297
 11|{Tucker | 152 | 49 | .291
```

|{Welch | 160 | 121 | .291 | 12 | Corkhill | 159 | 41 | .285

```
13|{Foutz | 159 | 40 | .283
```

|{Larkin | 154 | 19 | .283

- 14| Bierbauer | 148 | 56 | .279
- 15| Sullivan | 31 | 8 | .277
- 16 | McCarthy | 141 | 109 | .276
- 17|{Trott | 30 | 3 | .275
- |{O'Brien | 147 | 68 | .275
- 18| Weaver | 31 | 12 | .274
- 19 | Comiskey | 156 | 77 | .271
- 20| Carpenter | 147 | 56 | .269
- 21|{Robinson | 67 | 15 | .268
- |{Mattimore | 38 | 14 | .268
- 22|{Davis | 131 | 45 | .266
- |{Herr | 46 | 9 | .266
- |{Stratton | 64 | 15 | .266
- 23| Smith | 31 | 3 | .265
- 24|{Latham | 150 | 124 | .264
- |{Fantz | 124 | 68 | .264
- 25| Hudson | 51 | 6 | .262
- 26| Griffin | 141 | 53 | .261
- 27| Pinkney | 150 | 56 | .260
- 28 | Hecker | 53 | 23 | .255
- 29|{Kappell | 35 | 22 | .254
- |{Terry | 29 | 13 | .254
- 30| Milligan | 55 | 8 | .252
- 31|{McTamany | 130 | 56 | .251
- |{Mullane | 44 | 13 | .251
- 32|{Hamilton | 32 | 23 | .250
- |{Zimmer | 53 | 18 | .250
- |{Goodfellow| 68 | 7 | .250
- |{Hotaling | 103 | 33 | .250
- 33| Smith | 48 | 48 | .246
- 34|{Boyle | 63 | 15 | .245
- |{Clark | 37 | 12 | .245 35| Cline | 71 | 30 | .243
- 36| Donohue | 80 | 12 | .241
- 37| Kerins | 74 | 20 | .239
- 38|{Nicol | 128 | 104 | .236
- |{Hogan | 63 | 35 | .236
- 39| Phillips | 120 | 11 | .235
- 40 | Gilks | 110 | 19 | .232
- 41|{Robinson | 106 | 62 | .231
- |{Stricker | 113 | 68 | .231
- 42|{McPhee | 104 | 53 | .230
- |{Carruthers| 77 | 33 | .230
- 43| Keenan | 72 | 8 | .225
- 44|{Tebean | 95 | 33 | .228
- |{Mack | 100 | 23 | .228
- 45|{Goldsby | 37 | 19 | .227
- |{Poorman | 87 | 43 | .227
- 46 | Esterbrook | 21 | 6 | .226
- 47|{O'Brien | 44 | 15 | .224 |{Radford | 70 | 36 | .224

```
48|{Gleason | 112 | 37 | .224
 |{Purcell | 105 | 25 | .224
49| White | 104 | 30 | .221
50|{Barkley | 106 | 16 | .220
 |{Smith | 29 | 3 | .220
 |{_Bushong__| 55 | 11 | .220
 |{Baldwin | 58 | 2 | .220
51|{Weybing | 40 | 8 | .219
 |{Fagan | 14 | 0 | .219
52| Gunning | 20 | 15 | .217
53|{Shindle | 111 | 59 | .216
 |{Snyder | 50 | 10 | .216
54|{McClellan | 75 | 29 | .215
 |{Sommer | 64 | 15 | .215
 |{Allen | 29 | 5 | .215
55| Smith | 86 | 31 | .214
56 | Cross | 39 | 9 | .213
57 King
         | 42 | 5 | .212
58| Werrick | 86 | 21 | .210
```

A mistake is made in the above record in placing the names of batsmen whose averages are alike, in the wrong order. Thus, Pratt who played in but 31 games is placed ahead of O'Brien, who played in 136, both making the same batting averages.

The official record of the American Association for the season of 1888 as sent us by President Wikoff, will be found in full below:

## BATTING RECORD.

(In the following, no in or outfielders' record is given unless twenty games have been played in the position, and no pitcher or catcher's record is given unless fifteen games have been played.)

```
RΙ
                            Av.
                    |No. of|No. of|B.H.
a |
                No. of Base |Stolen|to
n |
            | Club. | Games.|Hit. |Bases.|A.B.
k | Name.
--+-----
1| O'Neill
            |St. Louis | 130 | 176 | 24 | .332
            |Athletic | 130 | 171 | 156 | .318
2 Stovey
3| Lyons
            |Athletic | 111 | 145 | 45 | .325
4| Reilly
           |Cincinnati | 126 | 167 | 80 | .324
5| Collins
            |Louisville | 126 | 164 | 91 | .318
         and
                 1
                   |Brooklyn |
                     |Louisville | 99 | 120 | 39 | .313
6| Browning
7| Orr
           |Brooklyn | 95 | 119 | 16 | .303
8| Burns
            |Baltimore | 129 | 158 | 48 | .298
         and
                 |Brooklyn |
                     9| Wolf
            |Louisville | 127 | 159 | 40 | .298
10 McKean
              |Cleveland | 130 | 161 | 66 | .297
```

```
11|{Tucker
               |Baltimore | 136 | 152 | 49 | .291
              |Athletic | 136 | 160 | 121 | .291
 |{Welch
12| Corkhill
              |Cincinnati | 137 | 159 | 41 | .285
          and
          |Brooklyn |
 |Brooklyn | 140 | 159 | 40 | .283
13|{Foutz
             |Athletic | 135 | 154 | 19 | .283
 |{Larkin
14| Bierbauer
                |Athletic | 134 | 148 | 56 | .279
15 Sullivan
               |Athletic | 28 | 31 | 8 | .277
16| McCarthy
                |St. Louis | 131 | 141 | 109 | .276
17|{Trott
             |Baltimore | 31 | 30 | 3 | .275
 |{O'Brien
              |Brooklyn | 136 | 147 | 68 | .275
18| Weaver
                |Louisville | 26 | 31 | 12 | .274
                |St. Louis | 137 | 156 | 77 | .271
19| Comiskey
                |Cincinnati | 135 | 147 | 56 | .269
20| Carpenter
21|{Robinson
                |Athletic | 67 | 67 | 15 | .268
               |Athletic | 41 | 38 | 14 | .268
 |{Mattimore
22|{Davis
              |Kansas City| 122 | 131 | 45 | .266
 |{Herr
             |St. Louis | 43 | 46 | 9 | .266
 |{Stratton
             |Louisville | 65 | 64 | 15 | .266
23| Smith
              |Athletic | 35 | 31 | 3 | .265
          and
 Τ
                       Τ
                          |Baltimore |
                            1
24|{Latham
                |St. Louis | 133 | 150 | 124 | .264
             |Cleveland | 120 | 124 | 68 | .264
 |{Fantz
25| Hudson
                |St. Louis | 55 | 51 | 6 | .262
26 Griffin
             |Baltimore | 137 | 141 | 53 | .261
27 Pinkney
               |Brooklyn | 143 | 150 | 56 | .260
28| Hecker
               |Louisville | 55 | 53 | 23 | .255
               |Cincinnati | 35 | 35 | 22 | .254
29|{Kappell
 |{Terry
             |Brooklyn | 30 | 29 | 13 | .254
              |St. Louis | 63 | 55 | 8 | .252
30| Milligan
31|{McTamany
                  |Kansas City| 110 | 130 | 56 | .251
              |Cincinnati | 51 | 44 | 13 | .251
 |{Mullane
32|{Hamilton
                |Kansas City| 35 | 32 | 23 | .250
               |Cleveland | 63 | 53 | 18 | .250
 |{Zimmer
 |{Goodfellow
               |Cleveland | 69 | 68 | 7 | .250
              |Cleveland | 97 | 103 | 33 | .250
 |{Hotaling
33| Smith
              |Louisville | 56 | 48 | 48 | .246
              |St. Louis | 71 | 63 | 15 | .245
34|{Boyle
 |{Clark
             |Brooklyn | 45 | 37 | 12 | .245
35| Cline
              |Kansas City| 73 | 71 | 30 | .243
36| Donohue
                 |Kansas City| 87 | 80 | 12 | .241
37| Kerins
              |Louisville | 81 | 74 | 20 | .239
38|{Nicol
              |Cincinnati | 134 | 128 | 104 | .236
 |{Hogan
              |Cleveland | 77 | 63 | 35 | .236
39| Phillips
              |Kansas City| 129 | 120 | 11 | .235
40| Gilks
              |Cleveland | 118 | 110 | 19 | .232
41|{Robinson
                |St. Louis | 134 | 106 | 62 | .231
 |{Stricker
             |Cleveland | 126 | 113 | 68 | .231
42|{McPhee
                |Cincinnati | 110 | 104 | 53 | .230
 |{Carruthers
               |Brooklyn | 94 | 77 | 33 | .230
43| Keenan
                |Cincinnati | 84 | 72 | 8 | .225
```

```
|Cincinnati | 121 | 95 | 33 | .228
44|{Tebean
             |Louisville | 110 | 100 | 23 | .228
 |{Mack
45|{Goldsby
               |Baltimore | 44 | 37 | 19 | .227
 |{Poorman
               |Athletic | 85 | 87 | 43 | .227
              |Louisville | 23 | 21 | 6 | .226
46 Esterbrook
47|{O'Brien
               |Baltimore | 57 | 44 | 15 | .224
 |{Radford
              |Brooklyn | 91 | 70 | 36 | .224
48|{Gleason
               |Athletic | 123 | 112 | 37 | .224
             |Baltimore | 119 | 105 | 25 | .224
 |{Purcell
 and
                   |Athletic |
                            49| White
              |Louisville | 109 | 104 | 30 | .221
          and St. |
 1
                       |Louis
                               1
                   50|{Barkley
               |Kansas City| 116 | 106 | 16 | .220
 |{Smith
             |Cincinnati | 40 | 29 | 3 | .220
                |Brooklyn | 69 | 55 | 11 | .220
 |{_Bushong_
              |Cincinnati | 66 | 58 | 2 | .220
 |{Baldwin
51|{Weybing
                |Athletic | 49 | 40 | 8 | .219
 |{Fagan
             |Kansas City| 18 | 14 | 0 | .219
52| Gunning
               |Athletic | 23 | 20 | 15 | .217
53|{Shindle
              |Baltimore | 135 | 111 | 59 | .216
 |{Snyder
              |Cleveland | 63 | 50 | 10 | .216
54|{McClellan
               |Brooklyn | 97 | 75 | 29 | .215
          and
                     |Cleveland |
                         - 1
 |{Sommer
               |Baltimore | 79 | 64 | 15 | .215
            |Kansas City| 37 | 29 | 5 | .215
 |{Allen
               |Brooklyn | 103 | 86 | 31 | .214
55| Smith
              |Louisville | 47 | 39 | 9 | .213
56 Cross
57| King
             |St. Louis | 65 | 42 | 5 | .212
              |Louisville | 109 | 86 | 21 | .210
58| Werrick
59| Raymond
                 |Louisville | 32 | 26 | 6 | .208
60| McGuire
               |Cleveland | 25 | 18 | 1 | .207
61| Ewing
              |Louisville | 21 | 16 | 6 | .205
62| Daniels
              |Kansas City| 61 | 46 | 19 | .205
63| Vaughn
               |Louisville | 49 | 37 | 5 | .203
64| Greenwood
                 |Baltimore | 113 | 82 | 54 | .202
64| Andrews
               |Louisville | 27 | 20 | 5 | .202
65| O'Connor
                |Cincinnati | 36 | 28 | 13 | .201
66| Cook
              |Louisville | 53 | 35 | 15 | .200
67 Peoples
                |Brooklyn | 33 | 21 | 9 | .198
68| Farrell
             |Baltimore | 103 | 79 | 32 | .197
69| Fennelly
               |Cincinnati | 127 | 96 | 49 | .196
 1
          and
 1
          |Athletic |
                      70| Esterday
               |Kansas City| 114 | 78 | 18 | .195
70| Rowe
               |Kansas City| 32 | 24 | 1 | .195
71| Albert
              |Cleveland | 101 | 69 | 32 | .192
72| Lyons
              |St. Louis | 123 | 95 | 42 | .190
73 | Cunningham
                 |Baltimore | 51 | 33 | 2 | .198
74| McGarr
               |St. Louis | 35 | 25 | 25 | .187
75| O'Brien
              |Cleveland | 31 | 20 | 2 | .185
```

```
76| McGlone
               |Cleveland | 55 | 37 | 26 | .183
77| Fulmer
              |Baltimore | 51 | 30 | 17 | .179
78 Hankinson
                |Kansas City| 37 | 27 | 2 | .175
79| Brennan
               |Kansas City| 34 | 20 | 6 | .174
80| Kilroy
             |Baltimore | 43 | 24 | 12 | .166
              |Baltimore | 37 | 21 | 1 | .165
81| Cantz
82| Chamberlain | Louisville | 40 | 23 | 12 | .161
1
          |and St. | | |
1
          Louis
                  1 1
83| Seward
               |Athletic | 64 | 35 | 12 | .154
84| Townsend
                |Athletic | 43 | 24 | 1 | .150
84| Hughes
               |Brooklyn | 39 | 20 | 3 | .150
85| Tomney
               |Louisville | 34 | 18 | 12 | .149
86| Porter
              |Kansas City| 55 | 27 | 1 | .137
87| Bakely
              |Cleveland | 60 | 25 | 1 | .131
88| Burdock
               |Brooklyn | 60 | 30 | 9 | .125
89| Ramsey
               |Louisville | 41 | 17 | 0 | .123
90| Holbert
              |Brooklyn | 15 | 6 | 1 | .115
91| Sullivan
              |Kansas City| 28 | 10 | 7 | .109
92| Mays
              |Brooklyn | 18 | 6 | 2 | .095
93| Viau
             |Cincinnati | 41 | 12 | 3 | .085
94| Crowell
              |Louisville | 19 | 5 | 2 | .080
          and
 Т
 |Cleveland |
```

# FIELDING RECORD.

## CATCHERS.

```
Rank|NAME.
              CLUB.
                        |Number|Chances|Per Cent.
               |Games.|Offered|Accepted.
  1 | Donohue | Kansas City | 66 | 395 | .965
2 |(Robinson | Athletic | 66 | 595 | .955
  |{Keenan | Cincinnati | 70 | 536 | .955
3 | Milligan | St. Louis | 58 | 429 | .944
4 | Holbert | Brooklyn | 15 | 106 | .934
5 | Boyle | St. Louis | 70 | 539 | .933
6 | Cross | Louisville | 38 | 292 | .928
7 | Snyder | Cleveland | 43 | 334 | .922
8 | Zimmer | Cleveland | 56 | 443 | .921
9 | Trott | Baltimore | 27 | 205 | .917
10 |{Vaughn |Louisville | 25 | 184 | .913
  |{Baldwin |Cincinnati | 64 | 483 | .913
11 | Bushong | Brooklyn | 68 | 489 | .9**
                       | [A]
        12 | Townsend | Athletic | 43 | 330 | .906
13 | O'Brien | Baltimore | 38 | 274 | .905
14 | Fulmer | Baltimore | 46 | 309 | .903
           |Louisville | 50 | 316 | .902
15 | Cook
16 | Gunning | Athletic | 23 | 192 | .896
17 | Cantz | Baltimore | 33 | 227 | .890
```

```
18 | Kerins | Louisville | 30 | 320 | .888
19 | Brennan | Kansas City | 25 | 176 | .887
20 | McGuire | Cleveland | 16 | 131 | .885
21 | Daniels | Kansas City | 31 | 232 | .875
22 | Clark | Brooklyn | 36 | 307 | .857
23 | Peoples | Brooklyn | 26 | 252 | .841
[*Proofreaders Note A: * number indecipherable.]
PITCHERS.
Rank NAME.
                CLUB.
                          |Number|Chances|Per Cent.
                |Games.|Offered|Accepted.
          ---+----+----
1 | Chamberlain|Louisville | 37 | 255 | .988
         and St. |
 1
 1
         Louis
                 2 | Ewing
             |Louisville | 21 | 135 | .985
3 | Terry
            |Brooklyn | 24 | 186 | .978
4 | Mays
             |Brooklyn | 18 | 120 | .975
5 | Foutz
            |Brooklyn | 19 | 115 | .974
6 | Sullivan | Kansas City | 24 | 167 | .970
7 | Stratton | Louisville | 34 | 184 | .968
8 |(Hudson
              |St. Louis | 37 | 230 | .962
  |{Kilroy
           |Baltimore | 42 | 229 | .965
              |Brooklyn | 39 | 261 | .962
9 |{Hughes
  |{King
           |St. Louis | 65 | 397 | .962
10 |{Crowell |Cleveland | |
                  |Louisville | 19 | 103 | .961
            |Cleveland | 60 | 359 | .961
  |{Bakely
  |{Mullane
             |Cincinnati | 44 | 284 | .961
           |Cincinnati | 41 | 257 | .961
  |{Viau
11 | Seward
              |Athletic | 57 | 428 | .957
12 | O'Brien | Cleveland | 29 | 213 | .953
13 | Porter
             |Kansas City| 55 | 507 | .951
14 | {Weyhing | Athletic | 48 | 328 | .948
  |{Smith
            |Cincinnati | 40 | 211 | .948
15 | Carruthers | Brooklyn | 45 | 273 | .945
16 | Hecker
             |Louisville | 28 | 154 | .942
17 | Smith
             |Athletic | 38 | 248 | .940
         and
                     |Baltimore |
 1
                       19 | Cunningham | Baltimore | 51 | 335 | .934
20 | Ramsey | Louisville | 37 | 290 | .924
21 | Mattimore | Athletic | 26 | 162 | .914
81 | Fagan
             |Kansas City| 17 | 92 | .913
{sic.}|
```

This table is rendered useless as a criterion of a pitcher's skill as a fielder, on account of the mixing up of assistances on strikes with fielding assistances, which are distinct and separate figures for data.

FIRST BASEMEN.

```
Rank|NAME.
              CLUB.
                       |Number|Chances|Per Cent.
               |Games.|Offered|Accepted.
----+------+------
1 | Andrews | Louisville. | 27 | 302 | .993
          |Brooklyn | 42 | 371 | .986
2 |{Foutz
 |{Faatz
           |Cleveland | 120 | 1247 | .986
3 | Orr
          |Brooklyn | 95 | 1044 | .980
4 | Reilly
          |Cincinnati | 116 | 1313 | .979
5 | Phillips | Kansas City | 119 | 1500 | .977
6 | Tucker | Baltimore | 129 | 1441 | .975
7 | Smith
           |Louisville | 56 | 578 | .974
8 |{Larkin | Athletic | 121 | 1294 | .972
 |{Comiskey | St. Louis | 133 | 1379 | .972
9 | Esterbrook | Louisville | 23 | 238 | .958
            |Louisville | 27 | 294 | .952
10 |Hecker
SECOND BASEMEN.
Rank|NAME.
              CLUB.
                       |Number|Chances|Per Cent.
              |Games.|Offered|Accepted.
 1 1
       -----+----
1 | Berkley | Kansas City | 116 | 683 | .941
2 |{Striekler |Cleveland | 122 | 791 | .938
 |{McPhee | Cincinnati | 110 | 776 | .938
3 | Bierbauer | Athletics | 122 | 795 | .935
4 | Collins | Louisville | 30 | 170 | .926
 and
                |Brooklyn | | |
5 | McClellan | Brooklyn | 62 | 346 | .920
        and
 1 1 1
 -1
        |Cleveland. | |
6 | Burdock | Brooklyn | 69 | 431 | .919
7 | Mack
           |Louisville | 110 | 703 | .915
8 |{Greenwood |Baltimore | 87 | 442 | .914
  |{Farrell |Baltimore | 47 | 174 | .913
9 | McGarr | St. Louis | 34 | 193 | .915
10 | Robinson | St. Louis | 100 | 496 | .904
SHORT STOPS.
Rank|NAME. |CLUB.
                       |Number|Chances|Per Cent.
 1 |Farell |Baltimore | 56 | 395 | .937
2 |Tomney |Louisville | 34 | 174 | .914
3 |Esterday |Kansas City | 114 | 640 | .900
4 |McKean |Cleveland | 75 | 380 | .895
5 |Sommer |Baltimore | 32 | 161 | .885
6 |Herr |St.Louis | 28 | 133 | .872
7 |Fenelly |Cincinnati | 120 | 723 | .871
 and
```

```
|Athletic | | |
8 |Gleason |Athletic | 121 | 565 | .865
9 |Wolf |Louisville | 38 | 222 | .860
10 |Alberts |Cleveland | 52 | 272 | .857
11 |Burns |Baltimore | 53 | 277 | .848
 1
       and
                1
       |Brooklyn | | |
12 |Smith |Brooklyn | 103 | 600 | .847
13 |Robinson |St. Louis | 34 | 168 | .845
14 |Greenwood|Baltimore | 26 | 118 | .831
15 |White |Louisville | 96 | 596 | .827
 1
       |and St. Louis| | |
16 |Kapell |Cincinnati | 21 | 107 | .785
LEFT FIELDERS.
Rank|NAME.
               CLUB.
                        |Number|Chances|Per Cent.
 |Games.|Offered|Accepted.
             -----+----
1 |Stovey |Athletic | 117 | 226 | .950
2 |Browning |Louisville | 21 | 35 | .943
3 |Allen |Kansas City| 33 | 80 | .938
4 |O'Neill |St. Louis | 130 | 257 | .934
5 |O'Brien |Brooklyn | 136 | 261 | .931
6 |Collins |Louisville | 57 | 152 | .921
 land
               1 1 1
       |Brooklyn | | |
 7 | Sommer | Baltimore | 30 | 56 | .911
 |{Tebeau |Cincinnati | 121 | 235 | .911
8 |Vaughn |Louisville | 20 | 40 | .900
9 |Goldsby |Baltimore | 42 | 58 | .893
10 |McKean |Cleveland | 43 | 88 | .886
11 | {Hogan | Cleveland | 26 | 41 | .878
  |{Gilks |Cleveland | 58 | 115 | .878
12 |Burns |Baltimore | 47 | 120 | .833
       and
               |Brooklyn | | |
 13 |Cline |Kansas City| 26 | 46 | .826
14 |Sullivan |Kansas City| 16 | 25 | .800
15 |Stratton |Louisville | 23 | 37 | .730
THIRD BASEMEN.
Rank|NAME. |CLUB.
                      |Number|Chances|Per Cent.
             |Games.|Offered|Accepted.
---+----+-----
1 |Shindle |Baltimore | 135 | 606 | .919
2 | Pinkney | Brooklyn | 143 | 470 | .896
3 |Albert |Cleveland | 48 | 198 | .894
4 |Lyons |Athletic | 111 | 397 | .889
```

5 |Latham |St. Louis | 132 | 525 | .882

```
6 |Carpenter|Cincinnati | 135 | 491 | .878
7 |Raymond |Louisville | 31 | 129 | .876
8 |Davis |Kansas City| 114 | 576 | .849
9 |Werrick |Louisville | 89 | 321 | .822
10 |Gilks |Cleveland | 26 | 109 | .798
11 |McGlone |Cleveland | 48 | 198 | .793
RIGHT FIELDERS
Rank|NAME. |CLUB. |Number|Chances|Per Cent.
```

```
|Games.|Offered|Accepted.
---+----
1 |Hogan |Cleveland | 51 | 90 | .988
2 |McClellan |Brooklyn | 32 | 52 | .962
 Τ
        land
                1 1
        |Cleveland | | |
 3 |Nicol |Cincinnati | 124 | 218 | .959
4 |Hamilton |Kansas City| 29 | 35 | .943
5 |Foutz |Brooklyn | 78 | 251 | .932
6 |McCarthy |St. Louis | 118 | 276 | .924
7 | Purcell | Athletic | 111 | 182 | .923
 1
        and
               1 1
                        Τ
        |Baltimore | |
8 | Carruthers | Brooklyn | 31 | 80 | .900
8 |Cline |Kansas City| 44 | 80 | .900
9 | Poorman | Athletic | 85 | 134 | .896
10 |Wolf
          |Louisville | 83 | 158 | .892
11 |McTamany |Kansas City| 48 | 92 | .891
12 |Goodfellow|Cleveland | 51 | 100 | .850
13 |Kerins |Louisville | 35 | 61 | .820
```

# CENTER FIELDERS.

```
Rank|NAME. |CLUB.
                     |Number |Chances |Per Cent.
 |Games. |Offered |Accepted.
1 |Welch |Athletic | 135 | 309 | .968
2 |Corkhill|Cincinnati | 131 | 320 | .966
      and
              |Brooklyn | | |
3 |Gilks |Cleveland | 26 | 50 | .960
4 |Radford |Brooklyn | 84 | 208 | .947
5 |Griffin |Baltimore | 137 | 323 | .941
6 |McTamany|Kansas City| 68 | 206 | .932
7 |Lyons |St. Louis | 108 | 267 | .910
8 |Weaver |Louisville | 26 | 49 | .898
8 |Rowe |Kansas City| 32 | 68 | .897
9 |Browning|Louisville | 78 | 181 | .884
10 |Hotaling|Cleveland | 97 | 200 | .875
11 |Collins |Louisville | 24 | 61 | .852
 and
                 1
      |Brooklyn | | |
12 |O'Connor|Cincinnati | 19 | 39 | .846
```

### **CLUB BATTING RECORD**

```
Rank|Clubs
            |Number |Times |Runs|Number |Stolen|Per cent
 |of Games|at Bat| |of Base|Bases |B. H. to
 ----+-----
1 |Athletic | 136 | 4801 | 828 | 1262 | 568 | .263
2 |St. Louis | 137 | 4753 | 790 | 1188 | 526 | .250
3 |Louisville | 137 | 4807 | 678 | 1190 | 368 | .248
4 |Brooklyn | 143 | 4868 | 757 | 1183 | 413 | .243
5 |Cincinnati | 136 | 4762 | 734 | 1143 | 464 | .240
6 |Cleveland | 134 | 4560 | 641 | 1073 | 399 | .235
7 | Baltimore | 137 | 4654 | 653 | 1073 | 379 | .231
8 |Kansas City| 132 | 4582 | 578 | 1011 | 266 | .221
        +-----
  |Total | 1092 |37787 |5659 | 9123 | 3383 | .241
```

### CLUB FIELDING RECORD.

```
Rank|Clubs
             |Number|Put |Assists.|Errors.|Total |Per c.
 1
        |Of |Outs.|
                    | |Chances |Chances
        |Games| | | Offered.|Accepted.
 Ι
---+-----
 1|Cincinnati | 136 | 3671 | 2266 | 445 | 6382 | .940
 2|Athletic | 136 | 3623| 2315 | 422 | 6360 | .934
 3|St. Louis | 137 | 3635| 2092 | 432 | 6159 | .930
 4|Baltimore | 137 | 3597| 2226 | 452 | 6269 | .928
 5|Brooklyn | 143 | 3851 | 2318 | 508 | 6677 | .924
 6|{Kansas City| 132 | 3471 | 2321 | 500 | 6292 | .921
  |{Cleveland | 134 | 3484 | 2217 | 487 | 6188 | .921
 7|Louisville | 137 | 3631 | 2307 | 566 | 6504 | .913
            +----+-----
  |Total
        | | 8963| 18056 | 3812 | 50831 | .927
```

# CHICAGO GAMES.

The following is the record of the "Chicago" games played in the American Association championship arena in 1888, games in which the defeated nine fails to score a single run:

### EXTRA INNINGS GAME.

The ganes-victories, defeats and drawn-which required extra innings to be played, were as follows:

St. Louis | --| 2| 2| 0| 1| 0| 1| 0|| 5| 2

Brooklyn | 2| --| 2| 3| 0| 0| 2| 1||10| 2

Athletic | 1| 1| --| 2| 1| 0| 2| 0|| 7| 2

Cincinnati | 3| 2| 2| --| 1| 2| 1| 0||11| 2

Baltimore | 2| 0| 0| 0| --| 0| 1| 0|| 3| 0

Cleveland | 0| 0| 1| 1| 0| --| 0| 0|| 2| 1

Louisville | 0| 0| 2| 0| 0| 0| --| 1|| 3| 1

Kansas City| 0| 0| 0| 1| 0| 0| 0| --| 1| 0

Defeats | 8| 5| 9| 7| 3| 2| 6| 2||42| 10

The record of the series of games won and lost by each club with every other club in the American Association championship arena in 1888 is as follows:

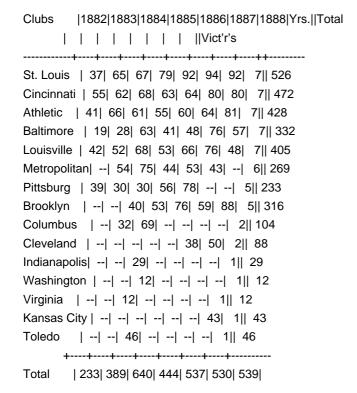


Brooklyn |--|--|10|10|12| 8|14| 6|12| 8|13| 8|16| 4|11| 9|| 6| 0 St. Louis |10|10|--|--|10| 7|10| 8|15| 5|16| 4|16| 4|16| 4|| 4| 0 Athletic | 8|12| 7|10|--|--|10|10|15| 5|15| 5|13| 7|11| 3|| 4| 1 Cincinnati | 6|14| 8|10|10|10|--|--|14| 6|17| 3|10| 7|15| 4|| 3| 1 Baltimore | 8|12| 5|15| 5|15| 6|14|--|--|11| 9|10| 9|11| 9|| 2| 4 Louisville | 8|13| 4|16| 5|15| 3|17| 9|11|--|--| 8| 9|11| 6|| 1| 5 Cleveland | 4|16| 4|16| 7|13| 7|10| 9|10| 9| 8|--|--| 9| 9|| 0| 3 Kansas City| 9|11| 4|16| 3|14| 4|15| 9|11| 6|11| 9| 9|--|--|| 0| 6

The St. Louis, Brooklyn, Athletic and Cincinnati Clubs, each had one series tied; while the Baltimore Club had four unfinished series; the St. Louis and Cincinnati Clubs two each, and the Athletic, Baltimore, Louisville and Kansas City Clubs one each, The Brooklyn Club playing their full quota of scheduled games.

## THE YEARLY RECORD.

The appended table gives the number of games won by all the clubs which have competed for the American Association championship from 1882 to 1888 inclusive:



#### A COMPARATIVE RECORD.

The following table gives the comparative figures of the League and the Association in their Championship contests in 1888:

```
Clubs |Vic.|Def |Pct. ||Clubs |Vic.|Def.|Pct. ||Clubs ||Clubs
```

### NEW YORK AND BROOKLYN RECORDS.

The New York League Club and the Brooklyn American Association Club closed the first six years of their existence in 1888. The New York Club joined the League in 1883, and won the championship in 1888. The principal statistics of the club's work on the diamond field during that period is shown in the appended table:

During these six seasons the New Yorks played 398 games with the Chicagos, Detroits, Bostons and Philadelphias, winning 223 and losing 175. Of these four clubs the New Yorks found the Chicagos to be their strongest opponents, and the Bostons their weakest. One hundred games were played with each of the two clubs, the New Yorks winning sixty-one from Boston, and only forty-one from Chicago.

The Brooklyn Club began its career in 1883 by winning the championship of the Interstate Association of that year, and in 1884 the club entered the American Association.

The following is the record of the Brooklyn Club's field work in the first six years of its history:

```
Years. |Victories.|Defeats.|Games |Drawn.|Pr. Ct. of | |Played.| |Champ. Victs.
```

```
1883
      65 |
                 33 | 101 | 3 | .643
1884
           57 |
                75 | 136 | 4 | .384
1885 |
           83 |
                 67 | 142 | 2 | .473
1886
           91 |
                 63 | 160 | 6 | .557
1887
                 80 | 156 | 4 | .448
           78 |
1888
                 52 | 160 | 3 | .629
           88 |
Totals +---
           462 | 370 | 875 | 22
six years
```

Each club won championship honors in but one season out of six, the Brooklyns beginning by winning a pennant, and the New Yorkers ending with championship honors.

### THE PHILADELPHIA CITY CHAMPIONSHIP.

The Philadelphia League Club and the American Association Athletic Club played a spring and fall exhibition game series for the professional championship of Philadelphia, the result of which was a victory for the American teams, as will be seen by the appended record:

### ATHLETIC VICTORIES.

#### ATHLETIC VS. PHILADELPHIA.

DATE. PITCHERS. Score.

April 9 Seward, Gleason 4-2
April 11 Seward, Sanders 15-4
April 12 Weyhing Casey 7-1
April 14 Seward, Gleason 3-1
April 16 Weyhing, Tyng 13-7
October 18 Seward, Sanders 8-5

-----

### PHILADELPHIA VICTORIES.

## PHILADELPHIA VS. ATHLETIC.

----

DATE. PITCHERS. Score.

April 13 Gleason, Mattimore 8-2

April 17 Buffinton, Blair 7-1

October 19 Casey, Weyhing 8-0

October 20 Buffinton, Smith 12-0

## THE EXHIBITION GAME CAMPAIGN.

The experience of the season of 1888 in the playing of exhibition games during the spring and fall between League and American Clubs, shows that while the spring series prove attractive, owing to the desire of the patrons of the game to see how the club teams of the two organizations compare with each other in relative strength, preparatory to the opening

of the championship campaign in each arena; those played in the fall, after the two championships have been decided, have ceased to draw paying patronage. This decrease of interest in the fall exhibition games, too, has been largely due to the introduction of the World's Championship series, which now monopolize public interest after the regular championship season has ended. It has been proposed to substitute a series of regular championship matches, on the basis of the series of the world's championship contests for the old time fall exhibition games, the plan in question including not only games between the championship teams of the League and the Association, but also between all the eight clubs of each organization, so as to show which are the eight leading club teams of the League, and the American Association. Had this plan been carried out in 1888, we should not only have had the interesting series between the two champion teams of New York and St. Louis, but also those between Chicago and Brooklyn, Philadelphia and Athletic, Boston and Cincinnati, Detroit and Baltimore, Pittsburg and Cleveland, Indianapolis and Louisville, and Washington and Kansas City. It is to be hoped that a grand test series of games of this character will mark the closing professional campaign of 1889, for such a series would substitute very interesting championship matches for October in the place of the unmeaning and useless exhibition games of the past fall campaigns.

### THE WORLD'S CHAMPIONSHIP.

### THE FULL RECORD OF THE SERIES.

It has now become an established rule of the National League and the American Association, to close each season with a supplementary championship series of games between the teams of the two leading clubs winning the respective championships of the two organizations each year, to decide as to which of the two champion clubs is entitled to the honor of being the champion club of the United States, and consequently the world's champions in base ball. This supplementary series of games has grown in importance each year since the inaugural trial games of 1884, when a short series of games of this character took place on the Polo Grounds in October, 1884, between the League championship team of the Providence Club and the American championship team of the Metropolitan Club. It was a short series of best two games of the three played, the result being an easy victory for the League team, as the appended record shows:

### THE SERIES OF 1884.

Oct. 23, Providence vs. Metropolitan, at the Polo Grounds 6--0
Oct. 24, Providence vs. Metropolitan, at the Polo Grounds 3--1
Oct. 25, Providence vs. Metropolitan, at the Polo Grounds 12--2
Total 21--3

## THE SERIES OF 1885.

In 1885 the St. Louis Club first won the honors in the American pennant

race, and the Chicago team in that of the League, and in October of that year the rival teams contested for the United States championship in a series of best four out of seven games. Though the series was a far more important one than that of 1884, still the rules governing the special games were not what they should have been, and consequently the result was not satisfactory, as a dispute, followed by a forfeited game, led to a draw contest and an equal division of the gate receipts.

In this series \$1,000 was the prize competed for, and as neither team won the series, each club received \$500 of the prize money, each winning three games after the first game had been drawn. The record of these games is appended:

Oct. 14, St, Louis vs. Chicago, at Chicago (8 innings)	5-5
Oct. 15, Chicago vs. St. Louis, at St. Louis (6 innings) for	orfeited 5-4
Oct. 16, St. Louis vs. Chicago, at St. Louis	7-4
Oct. 17, St. Louis vs. Chicago, at St.Louis	3-2
Oct. 22, Chicago vs. St. Louis, at Pittsburg (7 innings)	9-2
Oct 23, Chicago vs. St. Louis, at Cincinnati	9-2
Oct. 24, St. Louis vs. Chicago, at Cincinnati	13-4

Total victories for Chicago, 3: for St. Louis, 3, with one game drawn Total runs scored by Chicago, 43: by St. Louis, 41.

### THE SERIES OF 1886.

In 1886 the Chicago and St. Louis club teams again won the championship honors of their respective associations, and they again entered the lists for the "world's championship," this series being best out of six games, three being played at Chicago, and three at St. Louis; the winner of the series taking ail the gate receipts. The result was the success of the St. Louis team, the scores being as follows:

Oct. 18, Chicago vs. St. Louis, at Chicago	6-0
Oct. 19, St. Louis vs. Chicago, at Chicago (8 innings)	12-0
Oct. 20, Chicago vs. St. Louis, at Chicago (8 innings)	11-4
Oct. 21, St. Louis vs. Chicago, at St. Louis (7 innings)	8-5
Oct. 22, St. Louis vs. Chicago, at St. Louis (6 innings)	10-3
Oct. 23, St. Louis vs. Chicago, at St. Louis (10 inning	s) 4-3

Total runs for St. Louis, 38; for Chicago, 29.

### THE SERIES OF 1887.

In 1887 the world's championship series had become an established supplementary series of contests, and in this year these contests excited more interest than had previously been manifested in regard to them, the demands made upon the two contesting teams--the Detroit champions of the League and the St. Louis champions of the American Association--for a game of the series from the large cities of the East and West being such as to lead the two clubs to extend the series to one of best out of

fifteen games. These were played at St. Louis, Detroit, Chicago, and Pittsburg in the W st, and at New York, Brooklyn, Boston, Philadelphia, and Baltimore in the East. The series began in St. Louis, and the eighth victory of the Detroits was won at Baltimore, St. Louis winning the last game of the series at St. Louis. The record of the fifteen games, showing the pitchers in each contest, is as follows:

```
Date. |Contesting |Cities. |Pitchers.
                                |Innings.|Score.
   Clubs.
               Oct. 10|St. Louis v. |St. Louis |Carruthers, | 9 | 6-1
   | Detroit | Getzein |
" 11|Detroit v. |St. Louis |Conway, Foutz | 9 | 5-3
   | St. Louis | |
                         " 12| " " | Detroit | Getzein, | 13 | 2-1
                |Carruthers | |
" 13| " " | Pittsburg | Baldwin, King | 9 | 8-0
" 14|St. Louis v. |Brooklyn |Carruthers, | 9 | 5-2
   | Detroit |
                  |Conway
                             " 15|Detroit v. |New York |Getzein, Foutz| 9 | 9-0
   | St. Louis | |
                          1 1
" 17|" " | Philadelphia|Baldwin, | 9 | 3-1
                |Carruthers |
" 18| " " |Boston |Baldwin, | 9 | 9-2
                 |Carruthers |
                              " 19| " " | Philadelphia|Conway, King | 9 | 4-2
" 21|St. Louis v. |Washington |Carruthers, | 9 | 11-4
 [1] | Detroit |
                 |Getzein | |
" 21|Detroit v. |Baltimore |Baldwin, Foutz|
 [2] | St. Louis | | |
" 22|" " |Baltimore |Baldwin, Foutz|
" 24|" " | Detroit | Baldwin, | 9 | 6-3
                 |Carruthers | |
   " 25|" " | Chicago | Getzein, King | 9 | 4-3
" 26|St. Louis v. |St. Louis |Carruthers, | 6 | 9-2
   | Detroit | Baldwin | |
[Footnote 1: A.M.]
```

THE SERIES OF 1888.

[Footnote 2: P.M.]

The contest for the world's championship in 1888 was the most exciting and important of any yet played; and the public attention given to the series throughout the entire base ball world, was such as to show that it would be a paying policy on the part of the League and the Association to establish a supplementary championship season, to begin on the first of October each year, the series of games to be played including not only that for the world's championship, but also to include contests between the other clubs of each organization so as to settle the question as to which were the eight leading professional teams of the country.

Prior to 1888 but three clubs had participated in the regular series, and these were: St. Louis on the one hand, and Chicago (twice) and Detroit on the other. In 1888, however, a new League candidate entered the field against the St. Louis champions, and that was the New York club team, it being the first time the two clubs had ever encountered each other. The series arranged between the two clubs was one of ten games, the first six victories to decide the contest. They were commenced at the Polo Grounds on October 16, and the opening contest gave promise of a very interesting series of games, and when the St. Louis team "Chicagoed" their League adversaries the next day the interest in the matches doubled. But the close of the first week's games left New York in the van with a credit of four victories out of the five games played. The contest of the 19th took place in Brooklyn, but the other four were played at the Polo Grounds, the largest attendance of the whole series being that of Saturday, Oct. 20, when the receipts exceeded \$5,000. At the four games played at the Polo Grounds the aggregate of receipts was \$15,405, while the aggregate of receipts at the four games at St. Louis, was but \$5,612, less than that at the Saturday game at the Polo Grounds the previous week. The game at Brooklyn was marred by the bad weather, while that at Philadelphia was dampened by the lead the New York team had previously attained. The series virtually ended at St. Louis on October 25, when New York won their sixth victory and the championship. After that Ward left the New York team to join the Australian tourists, and the interest in the games ended, the receipts falling off from \$2,365 on October 25 to \$411 on October 26. The last game of the series was a mere ordinary exhibition game, Titcomb pitching in four innings and Hatfield in four. The player's game on the 28th was even less attractive, the St. Louis team winning easily by 6 to 0, Keefe, Welch and George taking turns in the box for New York. The record of the series in full is as follows:

```
Date. |Contesting |Cities. |Pitchers. |In's.|Scr. |Rec
   Clubs.
                Oct 16 |N. York v. |New York |Keefe
                                | St. Louis |
                 |King
                         | 9 | 2-1 | $2,876
" 17 |St. Louis v. | " " |Chamberlain | | |
                 Welch
   N. York
                          | 9 | 3-0 | 3,375
" 18 |N. York v. | " " |Keefe
                           \perp
   | St. Louis |
                 |King
                         | 9 | 4-2 | 3,530
" 19 | " " | Brooklyn | Crane
                           |Chamberlain | 9 | 6-3 | 1,502
   " 20 | " " | New York | Keefe
                           King
                       | 8 | 6-4 | 5,624
         1
" 22 | " " | Phild'l'a | Welch
                         |Chamberlain | 8 | 12-5 | 1,781
" 24 |St. Louis v. |St. Louis |King | | |
   N. York
                 |Crane | 8 | 7-5 | 2,624
" 25 |N. York v. | " " |King
                          \perp
   | St. Louis |
                 |Chamberlain | 9 | 11-3 | 2,365
" 26 |St. Louis v. | " " |King
                           1 1
                                 |George
                         | 10 | 14-11 | 411
```

Pitchers' Victories--Keefe, 4; Welch, 1; King, 2; Chamberlain, 2; Crane, 1.

Pitchers' Defeats--Keefe, 0; Welch, 1; Crane, 1; Titcomb, 1; King, 3; Chamberlain, 3.

THE STATISTICS OF THE GAMES.

THE BATTING FIGURES.

The batting figures of those of the New York team who played in five games and over, are as follows:

PLAYERS. |Games.|A.B.|R. |B.H.|S.B.|Per ct.

Of those who played in less than five games, the batting figures were as follows:

PLAYERS. |Games.|A.B.|R. |B.H.|S.B.|Per cent.

Keefe | 4 | 11 | 2 | 2 | 0 | .090

Murphy | 3 | 10 | 1 | 1 | 0 | .100

Of those of the St. Louis team who took part in five games and over, the batting figures were as follows:

```
PLAYERS. |Games.|A.B.| R. |B.H.|S.B.|Per cent.
    -----
Milligan | 8 | 25 | 5 | 10 | 0 | .400
Comiskey | 10 | 38 | 6 | 10 | 4 | .263
Robinson | 10 | 38 | 7 | 10 | 2 | .263
O'Neil | 10 | 38 | 9 | 10 | 0 | .263
McCarthy | 10 | 41 | 10 | 10 | 4 | .244
Latham | 10 | 41 | 10 | 9 | 10 | .219
White | 10 | 35 | 4 | 5 | 1 | .143
Lyons | 5 | 18 | 0 | 2 | 0 | .111
King | 5 | 16 | 1 | 1 | 0 | .063
Chamberlain | 5 | 13 | 3 | 0 | 1 | .000
Of those who played in less than five games, the batting figures were as
follows:
PLAYERS.|Games.|A.B.|R. |B.H.|S.B.|Per ct.
   -----+----+----+----+----+----+-----
Boyle | 4 | 16 | 4 | 6 | 3 | .375
Herr | 3 | 11 | 2 | 0 | 1 | .000
Devlin | 1 | 3 | 0 | 0 | 0 | .000
THE PITCHERS' FIGURES
The pitchers' figures showing their work in the box, are as follows:
NEW YORK.
PLAYERS. |Games.|At |Runs.|Earned|Hits.|Totals.|Wild |Struck |Bases
    | |Bat. | |Runs. | | |Pitches. |Out. |on
   ------
Keefe | 4 | 123 | 10 | 2 | 18 | 19 | 0 | 32 | 9
Welch | 2 | 56 | 8 | 2 | 10 | 14 |
                               1 | 3 | 6
Crane | 2 | 62 | 10 | 3 | 14 | 17 | 3 | 12 | 6
    +----+----+-----+-----+-----
Total | 8 | 241 | 28 | 7 | 42 | 50 | 4 | 47 | 21
ST. LOUIS.
PLAYERS. |Games.|At |Runs.|Earned|Hits.|Totals.|Wild |Struck |Bases
    | |Bat. | |Runs. | | |Pitches. |Out. |on
    | 5 | 137 | 25 | 8 | 34 | 43 | 2 | 11 | 9
King
Chamberlain 4 210 43 22 64 94 7 14 20
     +----+
```

```
---
```

Total | 10 | 347 | 68 | 30 | 98 | 137 | 9 | 25 | 29

In the fielding figures of pitchers the assistances on strikes were mixed up with the fielding assistances which rendered them useless.

The record of the batting and fielding of the two club teams as a whole, is as follows:

### CLUB BATTING.

THE FINANCIAL RECORD.

The appended figures showing the gate receipts of each day in each city, are as follows:

Total | \$24,362.10

Total expenses | 8,000.00

Total amount divided | 16,362.10

Fifty per cent. each amounted to | 8,181.05

Of the New York's share of the receipts, \$200 was paid to each of their eighteen players, reducing the club's profits by some \$3,600. The general expense account includes traveling expenses and advertising for both clubs. The following table shows the figures for the series between St. Louis and Detroit in 1887:

RECEIPTS.--At St. Louis, \$9,000; Detroit, \$6,750; Pittsburgh, \$2,300; Brooklyn, \$5,800; New York, \$4,100; Philadelphia, \$8,000; Washington, \$800; Boston, \$3,100; Baltimore, \$2,000; Chicago, \$200; total \$42,000. The expenses of the trip was \$18,000, leaving a balance of \$24,000. This was divided evenly, so that St. Louis received \$12,000 and Detroit \$12,000.

The St. Louis papers complimented the visiting New York team highly. In fact, the St. Louis \_Post-Dispatch\_ said that no more gentlemanly appearing or behaving set of men belonging to a ball club ever played in St. Louis. Messrs. Von der Ahe and the secretary of his club, Mr. George Munson, did everything in their power for the visiting newspaper men.

# THE FIELDING FIGURES.

### NEW YORK.

PLAYERS. |Positions.|Games.|Fielding

I	-	Average.
		-+
Ewing	C	7  .875
Brown	C	2  1.000
Murphy	C	3  .759
Connor	1B	7  .975
Richards	on  2B	9  .978
Whitney	3B	10  .862
Ward	S S	8  .919
O'Rourke	e  LF	10  .955
Slattery	C F	10  .826
Tiernan	R F	10  .783

## ST. LOUIS.

PLAYERS. |Positions.|Games.|Fielding

	Average.
	+
Milligan  C	8  .932
Comiskey  1B	10  .966
Robinson  2B	10  .891
Latham  3B	10  .923
White  SS	10  .796
O'Neill  L F	10  .885
Lyons  C F	5  .941
McCarthy  R F	10  .765

THE AMERICAN PENNANT HOLDERS OF 1886, 1887 AND 1888.

An interesting chapter of American club history is the record made by the four leading clubs of the Association in their games together during the seasons of 1886, 1887 and 1888. In each year the St. Louis Club occupied the leading position at the end of the season, while the other three followed close after the champions. Here is the record of 1886:

	+	+	+-	+	++
St. Lo	uis		13	15	15   43
Brook	lyn	7		12	13   32
Athlet	ic	5	7		10   22
Cincin	nati	5	7	10	22
	+	+	+	+	++
Lost		17	27	37	38   119

It will be seen that while St. Louis led in 1886 Brooklyn stood second, with the Athletics third, and Cincinnati fourth. The record of 1887 is appended:

1887. |Cincinnati.|Brooklyn.|Athletic.|St. Louis.||Won.

	+	+-	+	
Cincinnati		12	11	13   36
St. Louis	6		12	16   34
Athletic	9	8		8   25
Brooklyn	4	4	10	18
+	+	+	+	++
Lost	19	24	33	37   113

This year, though St. Louis won the pennant, it will be seen that in their games together Cincinnati held the lead, the Athletics being second, the St. Louis third and Brooklyn last, the season being a very hard one for Brooklyn through the drinking habits of the players, which the management failed to repress. The record for 1888 is as follows:

1888. |Brooklyn.|St. Louis.|Athletic.|Cincinnati.||Won.

+	+-	+	+	++
Brooklyn		10	12	14   36
St. Louis	10		10	9   29
Athletic	7	8		10   25
Cincinnati	7	6	10	23
+	+	+	+-	
Lost	24	24	32	33   113

Last season, it will be seen, that while St. Louis again won the pennant, in their games together Brooklyn took the lead, St. Louis being second, the Athletics third, and Cincinnati last.

EAST vs. WEST.

# THE LEAGUE GAMES.

The contests between the four clubs of the East and the four of the West in the League in 1888 ended in favor of the East, as will be seen by the appended record:

EAST VS. WEST.

```
| | | | n || |a |
| | | P | d || |m | P
| | | i | i || G | e | e
| | | t | a || a | s | r
| C | D | t | n || m | | c
| h | e | s | a || e | P | e
| I | t | b | p || s | I | n
| c | r | u | o || | a | t
| a | o | r | I || W | y | a
| g | i | g | i || o | e | g
| o | t | h | s || n | d | e
| . | . | . | . | .
```

-----

Philadelphia 10 7 14 13 44 73 693

New York | 8 11 10 14 43 73 589

Boston | 7 10 10 11 38 75 567

Washington | 6 7 9 8 30 76 359

Games lost | 31| 35| 43| 46|| 155|297|

WEST VS. EAST.

+---+---+---+---+ Games lost | 29| 30| 37| 46|| 142|297|

It will be seen that the four Eastern clubs won 155 victories to 142 by the four Western clubs.

THE AMERICAN GAMES.

The struggle between the East and the West in the American arena in 1888 resulted as follows:

EAST VS. WEST.

```
CLUBS. | | | K | | | G |
    | |C|a|L|| |a|
    |S|i|n|o|| | m|P
    |t|n|s|u||G||e|e
    |.|c|a|i||a|s|r
    | |i|s|s||m | |c
    |L|n| |v||e | P|e
    |o|n|C|i||s||I|n
    |u|a|i|I| |a|t
    |i|t|t||W|y|a
    |s|i|y|e||o||e|g
    |.|.|.|n|d|e
    -----
Athletic | 7| 10| 14| 15|| 46| 74|.622
Brooklyn | 10| 14| 11| 13|| 48| 80|.600
Baltimore | 6| 6| 11| 11|| 34| 79|.430
Cleveland | 4| 7| 10| 9|| 30| 73|.411
    +---+---+
Games lost | 27 | 37 | 40 | 48 | 158 | 306 |
WEST VS. EAST.
CLUBS. | | | | | | | G |
     | | | | | | a |
     | | | | | | m | P
     |A|B|a|I||a|s|r
     |t|r|l|e||m | |c
     |h|o|t|v||e|P|e
     |||o|i|e||s|||n
     |e|k|m|l|| |a|t
     |t|||o|a||W||y||a
     |i|y|r|n||o|e|g
     |c|n|e|d||n||d||e
     1.1.1.1.1.1.1.
-----
St. Louis | 10| 10| 14| 16|| 50| 77|.649
Cincinnati | 10| 6| 14| 10|| 40| 77|.519
Kansas City | 3| 9| 8| 9|| 29| 75|.387
Louisville | 5| 7| 9| 8|| 29| 77|.377
```

It will be seen that the East won by 158 to 148.

## PHENOMENAL CONTEST.

The most noteworthy contest of the season in the League championship arena in 1888, was the game played at the Polo Grounds on September 4, between the New York and Philadelphia teams. In this game eleven innings

had been completed without either side being able to score a single run when sunset obliged the umpire to call the game on account of darkness. The turnstile count showed that 9,505 people had passed through the gates.

It was a pitchers' contest from start to finish, both Keefe and Sanders doing great work in the curving line. But ten base hits were made in the eleven innings, six against Sanders and but four against Keefe. O'Rourke, Richardson and Andrews led the little batting that was done.

The fielding play was of a phenomenal order, brilliant stops, catches and throws occurring in every inning, and being loudly applauded.

The Philadelphians all but had the game in the tenth inning, but over anxiety lost them the chance. Farrar was on third and might have scored on Mulvey's fly to Slattery. He left the base, however, before the ball was caught, and was promptly declared out. The score was:

## NEW YORK.

### PHILADELPHIA.

+---+---+---+---+---Totals | 36| 0| 4| 33| 18| 0

Two-base hit--O'Rourke. Double plays--Keefe and Connor, Farrar and

Sanders. First base on balls--Connor, Whitney, Bastain. First base on errors--Philadelphia, 1. Struck out--Tiernan, Whitney, Keefe, 2; Andrews, Fogarty, 2: Delehanty, Mulvey, Sanders, Schriver, Irwin. Wild pitches--Keefe, 2; Sanders, 1. Time--Two hours. Umpire--Kelly.

### REMARKABLE EVENTS.

LONGEST GAME.--Played at Boston May 11, 1877, between the Harvard College nine and the Manchester professional team, twenty-four innings, score 0 to 0.

BEST LEAGUE CHAMPIONSHIP MATCH.--Played August 17, 1882, at Providence, between the Providence and Detroit teams, eighteen innings, score 1 to 0-\_seventeen innings without a run!\_

NEXT BEST LEAGUE CLUB GAME.--Played at St. Louis on May 1, 1877, between the St. Louis team and the Syracuse Stars, fifteen innings, score 0 to 0--a drawn match.

BEST INTERNATIONAL ASSOCIATION GAME.--Played May 7, 1878, at Lynn, Mass., between the Live Oak team of Lynn, and the Crickets of Binghamton, fifteen innings, score 1 to 0.

BEST JUNIOR GAME.--Played at Hoboken, August 19, 1878, fifteen innings, score 1 to 0.

SHORTEST GAME.--Excelsior vs. Field in Brooklyn on Excelsior's grounds, in May, 1861--50 minutes, 9 innings.

LONGEST THROW.--By John Hatfield, made at Union Grounds, Brooklyn, Oct. 15, 1872. Distance 133 yards, 1 foot, 7 inches-- over 400 feet.

GREATEST SCORE.--In match between the Niagara Club, of Buffalo, and a visiting nine at Buffalo in 1864, score 202 to 26.

### THE THROWING CONTESTS RECORDS.

The longest throw of a baseball on record up to 1872 was that made in 1868 by John Hatfield, then a member of the Cincinnati team, he then throwing a ball 132 yards. In October, 1872, a throwing contest took place on the old Union ball grounds, Brooklyn, in which John Hatfield--then of the Mutuals--threw the ball 133 yds, 1 ft 7-1/2 in., the distance being officially measured. The contest was also participated in by Andy Leonard, whose record was 119 yds. 1 ft. 10 in.; George Wright, 117 yds. 1 ft. 1 in.; Billy Boyd, 115 yds. 1 ft. 7 in.; Fisler, 112 yds. 6 in., and Anson, 110 yds. 6 in. This throw of Hatfield's--over 400 ft.--has never been equaled in any regular throwing contest.

On September 9, 1882, a throwing match took place on the Chicago ball grounds between E. Williamson of the Chicago Club and Pfeffer of the Troys. Three trials were had and Pfeffer's best throw was 132 yards and 5 inches. Williamson's best throw was 132 yards, 1 foot, or four feet seven and one half inches short of Hatfield's champion throw.

In 1884, while connected with the Boston Union Association Club, Ed Crane, while in Cincinnati October 12 of that year, was credited with throwing a baseball 135 yards, 1 foot, and 1/2 inch, and also again at St. Louis on October 19, he was credited with throwing a ball 134 yards, 5 inches. But the circumstances attendant upon both trials were not such as to warrant an official record, so the \_Clipper\_ says, through its editor for 1888, Mr. A. H. Wright, in his answer to a query on the subject. At any rate, Crane has not since reached such figures, and he is as swift a thrower now as ever.

The throwing contest which took place at Cincinnati in 1888, at intervals through the summer and fall, failed to result in the record being beaten, though some very good long distance throwing was done, as will be seen by the appended record:

```
Rank| PLAYERS. | CLUB. | Distance Thrown.
```

```
----+-----
1 | Williamson | Chicago | 399 feet 11 inches.
2 | Griffin | Baltimore | 372 " 8 "
3 | Stovey | Athletic | 369 " 2 "
4 | Vaughn | Louisville | 366 " 9 "
5 | Burns | Brooklyn | 364 " 6 "
6 | O'Brien | Brooklyn | 361 " 5 "
7 | Collins | Brooklyn | 354 " 6 "
8 | Tebeau | Cincinnati | 353 " 0 "
9 | Gilks | | Cleveland | 343 " 11
10 | Reilly | | Cincinnati | 341 " 6 "
11 | Brennan | Kansas City | 339 " 6
12 | Stricker | Cleveland | 337 " 8
13 | Foutz
            |Brooklyn | 335 " 4 "
14 | Davis | | Kansas City | 333 " 6 "
15 | O'Connor | Cincinnati | 330 " 0 "
16 | McTamany | Kansas City | 327 " 6 "
```

When Williamson threw, the grounds were slippery, but he managed to easily win the \$100 prize money and diamond locket. One hundred and thirty-three yards eight inches, was the distance Williamson threw, and he would have done still better and beaten Hatfield's throw, had the conditions been more favorable.

The best throw of a cricket ball on record is that of W. F. Torbes, of Eton College, England, in March, 1876, the distance foeing 132 yards.

The longest throw of a lacrosse ball is that made by W. B. Kenny, at Melbourne, Australia, in September, 1886, the ball being thrown from his lacrosse stick 446 feet. The longest in America was that of Ross McKenzie, in Montreal, on October, 1882, he throwing the ball 422 feet.

# THE TRIP TO ENGLAND IN 1874.

Mr. Spalding made an effort to introduce base ball in England in 1874, but the experiment proved to be a costly one financially, and it did not

result favorably in popularizing the American game in England. The two teams who visited England in July, 1874, included the following players of the Boston and Athletic clubs of that year:

```
BOSTON.
               POSITIONS. ATHLETIC.
James White
               Catcher
                          James E. Clapp.
A.G. Spalding Pitcher
                        James D. McBride.
James O'Rourke First Base West D. Fisler.
Ross C. Barnes Second Base Joseph Battin.
Henry Shafer
              Third Base Edward B. Sutton.
George Wright Short Stop M.H. McGeary.
And. J. Leonard Left Field Albert W. Gedney.
Harry Wright
              Center Field James F. McMullen.
Col. C. McVey
               Right Field A.C. Arisen.
George W. Hall Substitute Al. J. Reach.
Thomas L. Beals Substitute J.P. Sensenderfer.
Sam Wright, Jr Substitute Thomas Murnan.[A]
```

[\*\*Proofreaders note A: "Murnan" might be a typo, as it appears as "Murnam" later on the page.]

The record of the games played in England on the trip is as follows:

## DATE. |CONTESTING CLUBS. |CITIES. |PITCHERS. |SCORES.

```
July 30|Athletic vs. Boston|Liverpool |McBride, |
   |Spalding |
   Τ
            |10in. | 14-11
  31|Boston vs. Athletic| " |Spalding, |
   |McBride | 23-18
Aug. 1 | Athletic vs. Boston | Manchester | McBride, |
                    |Spalding | 13-12
   " 3 |Boston vs. Athletic|London |Spalding, |
             |McBride | 24-7
  6 | " " | | Spalding, |
                    |McMullen | 14-11
   8 |Athletic vs. Boston|Richmond |McBride, |
                    |Spalding | 11-3
              " 10|Boston vs. Athletic|Crystal |Spalding, |
              | Pal. | McBride | 17-8
   " 11|Athletic vs. Boston| " |McBride, |
                    |Spalding | 19-8
              " 13|Boston vs. Athletic|Kensington|Spalding, |
   |McBride | 16-6
" 14|Spalding's Nine vs.| " |Spalding, |
   |McMullen's Nine |
                          |McMullen | 14-11
" 15|Boston vs. Athletic|Sheffield | " , " | 19-8
" 17|" " | " | " ,"|18-17
  20|Athletic vs. Boston|Manchester|McBride, |
             |Spalding | 7-2
  24|Boston vs. Athletic|Dublin |Spalding, |
                    |McBride | 12-7
```

```
" 25|Athletic vs. Boston| " |McMullen, | | |H. Wright | 13-4
```

Boston victories 8, Athletic victories 6.

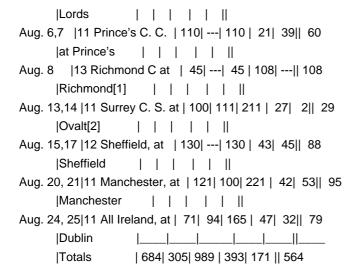
In the percentage of base hits of those who played in a majority of the games on the Boston side McVey led with .435, Leonard being second, with .418, and George Hall third, with .364, Barnes, O'Rourke, Schafer, Harry and George Wright and Spalding following in order. On the Athletic side Anson led with .437, McGeary being second, with .388, and McMullen third, with .367. McBride, Clapp, Murnam, Sutter, Gedner and Battin following in order, the latter having a percentage of .323. Sensenderfer only played in 9 games, Kent in 8, Fisler in 5, and Beals in 4. All the others played in 10 games and over.

In the description of the players of the team given in the London papers at the time of their visit the following paragraph appeared, quoted from Mr. Chadwick's comments in the \_Clipper\_:

"Spalding is justly regarded as one of the most successful of the strategic class of pitchers. In judgment, command of the ball, pluck, endurance, and nerve, in his position he has no superior; while his education and gentlemanly qualities place him above the generality of baseball pitchers. As a batsman he now equals the best of what are called 'scientific' batsmen--men who use their heads more than their muscle in handling the ash. His force in delivery is the success with which he disguises a change of pace from swift to medium, a great essential in successful pitching. Spalding is a thorough representative of the spirited young men of the Western States, he being from Illinois."

Of George Wright the same writer said: "George Wright is generally regarded as a model base-ball player, especially in his responsible position of short-stop; and until he injured his leg he had no equal in the position. He is a jolly, good-natured youth full of life and spirit, up to all the dodges of the game, and especially is he noted for his sure catching of high balls in the infield, and for his swift and accurate throwing. At the bat, too, he excels; while as a bowler, fielder, and batsman, in cricket, he ranks with the best of American cricketers. He comes of real old English stock, his father being a veteran English cricketer, and formerly the professional of the St. George Cricket Club of New York."

Besides the base-ball matches played during the tour, the following table shows what the two clubs combined did on the cricket field, against the strongest players of London, Sheffield, Manchester and Dublin. The sides in each contest were eighteen Americans against twelve British cricketers:



[Footnote 1: Unfinished innings, only six wickets down.]

[Footnote 2: Second innings unfinished, only four wickets down.]

The ball players did not lose a single game, and had the best of it in the games which were drawn from not having time to put them out. The trip cost the two clubs over \$2,000, exclusive of the amount received at the gate. In fact, the Britishers did not take to the game kindly at all.

To show what the All England eleven could do in the way of playing base ball, the score of a game played in Boston in October, 1868, after the All England eleven had played their cricket match there, is given below:

American Nine 3 2 0 0 1 6 3 5 0 || 20 English Cricketers' Nine 4 0 0 0 0 0 0 0 0 0 || 4

George Wright pitched for the cricketers, the nine including Smith c; Tarrant 1b; Peeley 2b; Shaw 3b; Humphrey ss; Jupp If; Clarkwood cf, and Rowbotham rf.

The American nine was a weak picked nine, including O'Brien--a Boston cricketer--and Archy Buch, of Harvard, as the battery; Shaw, Barrows and Lowell on the bases; Pratt as short stop, and Smith Rogers and Conant in the out field.

In all the base-ball games in which the English professional cricketers took part during their visits to America from 1859 to 1880, they failed to begin to equal in their ball play the work done by the ball players in cricket in England.

\* \* \* \* \*

THE GREAT BASE BALL TRIP AROUND THE WORLD IN 1888-'89.

[Illustration: ALL AMERICA.

BROWN FOGARTY CARROLL WARD HEALY HANLON WOOD CRANE MANNING EARLE.]

[Illustration: CHICAGO TEAM.]

The greatest historical event recorded in the annals of the national game was undoubtedly the journey to Australia, which began in November, 1888, and ended in March, 1889, on a trip around the world. While in 1874 Mr. A. G. Spalding was the \_avant cornier\_ of the visiting party of base ball players to England, and also one of the most prominent of the victorious team players; in 1888 Mr. Spalding was the originator of the trip, the master spirit of the remarkable enterprise, and the leader of the band of base ball missionaries to the antipodes. Of course, in recording the Australian trip in the GUIDE for 1889, only a cursory glance can be taken of the trip, as it would require a volume of itself to do the tour justice. Suffice it to say that the pluck, energy and business enterprise which characterized the unequaled event reflected the highest credit not only on Mr. Albert G. Spalding, as the representative spirit of Western business men, but also on the American name in every respect, and it did for the extension of the popularity of our national game in six short months what as many years of effort under ordinary circumstances would have failed to do.

The party of tourists which started on their journey to Australia on October 20, 1888, met with an enthusiastic welcome on their route to San Francisco, and in that city they were given a reception on their arrival and a send-off on their departure for Australia, unequaled in the history of the game on the Pacific coast. The record of the series of games played by the two teams--Chicago and All America--en route to San Francisco and while in that city, is appended:

```
DATE |CLUBS.
                 CITIES.
                            PITCHERS.
                                           SCORE.
-----+------
Oct. 20|Chicago vs. |Chicago
                             |Spalding,
                                         | 11--6
   America.
                      |Hutchinson
        " "|St. Paul |Baldwin, Healy | 8--5
" 21|"
" 22|"
           "|Minneapolis |Baldwin, Duryca | 1--0
" 22|America vs. | "
                        |Van Haltren, | 6--3
   |Chicago. |
                      Tener
" 23|Chicago vs. |Cedar Rapids |Tener,
   |America. |
                      |Hutchinson
" 24|America vs. |Des Moines |Hutchinson, | 3--2
                      |Baldwin.
   |Chicago. |
" 25|" " "|Omaha
                        |Healy, Ryan
                                     | 12--2
  26|Chicago vs. |Hastings
                           |Baldwin,
                                       8--4
   America.
                      | Van Haltren |
  27|" " "|Denver
                       |Tener, Healy | 16--2
" 28|America vs. | "
                        |Crane, Baldwin | 9--8
   |Chicago. |
                      " 29|Chicago vs. |Colorado
                            |Ryan, Healy | 3--9
   |America. | Spr's
" 31|America vs. |Salt Lake
                           |Crane, Tener | 19--3
   |Chicago. | City
                       Nov. 1|" " | " | Healy, Baldwin | 10--3
   4|" " | |San Francisco.| "
  11|" " "| "
                " |Van Haltren, | 9--6
                   |Tener
```

14|Chicago vs. |Los Angeles |Baldwin, Healy | 5--0 |America. | | |
 15|America vs. | " | |Crane, Tener | 7--4 |Chicago. | | |

The teams, when they left San Francisco on November 18, 1888, included the following players:

### CHICAGO TEAM.

A. C. Anson, Capt. and 1st baseman.

N. F. Pfeffer, 2d baseman.

Thos. Burns, 3d baseman.

E. N. Williamson, .short stop.

M. Sullivan, left fielder.

Jas. Ryan, center fielder.

R. Pettitt, right fielder.

Thos. P. Daly, catcher.

J. K. Tener, .pitcher.

M. Baldwin, pitcher.

#### ALL AMERICA TEAM.

J. M. Ward, Capt. and short stop.

G. A. Wood. 1st baseman.

H. C. Long, 2d baseman.

H. Manning, 3d baseman.

J. Fogarty, left fielder.

E. Hanlon, center fielder.

J. C. Earl, right fielder.

F. H. Carroll, catcher.

John Healy, pitcher.

F. N. Crane, pitcher.

Earl also acted as change catcher. The All America team included players from the League clubs of New York, Philadelphia, Detroit, Pittsburg and Indianapolis, and from the American Association clubs of Cincinnati and Kansas City. Mr. Spalding stood at the head of the tourist party, with Mr. Leigh S. Lynch as his business manager, and H. H. Simpson as assistant, Mr. J. K. Tener being the treasurer and cashier.

The record of the games played by the two teams with outside clubs en route to San Francisco and in California is as follows:

DATE. |CLUBS. |CITIES. |PITCHERS. |SCORE.

Oct. 21|St. Paul vs. Chicago|St. Paul |Duryea, Tener | 8-5

Nov. 6|Haverly vs. America |San Francisco|Anderson, Crane| 12-5

- " 8|Chicago vs. Stockton|Stockton |Tener, Harper | 2-2
- " 8|Pioneer vs. America |San Francisco|Purcell, Healy | 9-4
- " 9|America vs. Stockton|Stockton |Crane, Baker | 16-1
- " 10|Chicago vs. Haverly |San Francisco|Baldwin Inal | 6-1

While en route to Australia the tourists stopped at Honolulu, where they were given a public reception, by King Kalakaua, but their first game

played after they had left California was at Auckland, where they first realized what a cordial reception the Australians had prepared for them. On their arrival at Sydney, and afterward at Melbourne, the hearty welcome accorded them, not only as ball players but as representatives of the great Western Republic, was such as to surpass all their anticipations, the heartiness of the greeting, the boundless hospitality and the crowded attendance at their games imparting to their visit a brilliancy of success which fully remunerated Mr. Spalding for all the pecuniary risks he had incurred by the trip. It was originally intended to have made the tour of the colonies a more extended one than was afterward found possible, and so the sojourn of the players on the Australian continent ended sooner than anticipated, only four cities being visited, instead of eight or ten, as laid out. The record of the games played in Australia is as follows:

```
DATE. |CLUBS.
                 |CITIES. |PITCHERS. |Score.
-----+------
Dec. 10|Chicago vs. America|Auckland |Baldwin, Crane| 22-13
" 15|America vs. Chicago|Sydney |Healy, Tener | 5-4
" 17| " " | " | Healy, Baldwin| 7-5
" 18| " " | Healy, Tener | 6-3
" 22|Chicago vs. America|Melbourne|Tener, Crane | 5-3
" 24|America vs. Chicago| " |Healy, Ryan | 10-13
" 26| " " | Adelaide | Healy, Tener | 19-14
" 27|Chicago vs. America| " |Baldwin, Healy| 12-9
" 28| " " " | Ryan, Simpson | 11-4
Dec. 29|America vs. Chicago|Ballarat |Healy, Baldwin| 11-7
Jan. 1 | Chicago vs. America| Melbourne | Tener, Healy | 14-7
" 1 | " " | Baldwin, Crane | 9-4
" 5 | " " " | Baldwin, Crane| 5-0
" 26 |America vs. Chicago|Colombo |Crane, Baldwin| 3-3
```

After leaving Australia the tourists called at Colombo, Ceylon, and from thence went to Cairo, and while in that city visited the Pyramids, and they managed to get off a game on the sands in front of the Pyramid Cheops on Feb. 9. Their first game in Europe was played at Naples on Feb. 19, and from there they went to Rome, Florence and Nice, the teams reaching Paris on March 3. The record of their games in Europe is as follows:

In commenting on the physique of the American ball players, the editor of the Melbourne \_Argus\_ says:

"Right worthy of welcome did those visitors appear-stalwarts every man, lumps of muscle showing beneath their tight fitting jersey garments, and a springiness in every movement which denoted grand animal vigor and the perfection of condition. We could not pick eighteen such men from the

ranks of all our cricketers, and it is doubtful if we could beat them by a draft from the foot ballers. If base ball has anything to do with building up such physique we ought to encourage it, for it must evidently be above and beyond all other exercises in one at least of the essentials of true athletics."

The Melbourne \_Sporteman\_ in its report of the inaugural game in that city, said: "The best evidence offered that Melbournites were pleased and interested in the exhibition lies in the fact that the crowd of nearly ten thousand people remained through not only nine but twelve innings of play, and then many of them stayed to see a four inning game between the Chicago team and a nine composed mainly of our local cricket players, who made a very creditable show, considering the strength of the team they were playing against, and the fact that they were almost utter strangers to base ball. Not only did the spectators remain upon the ground but they heartily applauded the heavy batting, the base running and base sliding and the brilliant fielding executed by our Yankee visitors. Perhaps the truest realization of just how difficult it is to play a finished game of base ball was obtained by the cricketers who went in against the Chicagos. A man may be able to guard a wicket with a degree of skill that would win him wide fame in cricket circles, but when it comes to standing beside the home plate of a base ball diamond, and mastering the terrific delivery of an American professional pitcher, the average cricketer is compelled to acknowledge the wide difference existing between the two positions. Then again, the guick handling of a batted or thrown ball, that it may be returned with all accuracy and lightning like rapidity to the waiting basemen are points which our cricketers are deficient in, when compared with the American professional ball player. It can be seen at a glance that the game is prolific of opportunities for quick and brilliant fielding."

The following is the score of the first match at cricket played by the base ball tourists with Australian cricketers in Sydney on December 18. 1888:

15

### BASE BALL EIGHTEEN.

Anson, b. Charlton Williamson, c. Woolcott, b. Charlton 0 Ward, b. Charlton Spalding, b. Charlton 0 Wright, b. Gregory 11 Pfeffer, b. Gregory 16 Wood, b. Gregory 0 Carroll, c. Robinson, b. Gregory Earle, st. Crane, b. Gregory 0 0 Fogarty, b. Charlton Burns, b. Charlton 10 Hanlon, hit wicket, b. Gregory Manning, c. Woolcott, b. Gregory 14 Pettit, b. Gregory Ryan, c. Robinson, b. Gregory 3 Sullivan, c. Halligan, b. Gregory,

Baldwin, not out 0 Sundries 5

Total 81

### SYDNEY ELEVEN.

Robinson, I. b. w., b. Earle Halligan, c. Burns, b. Anson 21 Kidman, c. Pfeffer, b. Anson 19 Woolcott, c. and b. Anson 4 Crane, c. Williamson b. Earle 14 A. Gregory, c. Burns, b. Wright 35 Hemsley, not out 18 Sundries 3

Total for six wickets 115

We are compelled to omit the National Agreement for want of space. It will be given in the Official League Book.

[Illustration: A. G. MILLS.]

Mr. A. G. Mills was connected with the Chicago Club at the organization of the National League, and he participated in the legislative work of the League from 1876 to 1885 when he resigned his position as President, to which position he was unanimously elected on the death of President Hulbert. To his efficient services as President and one of the Board of Directors is the success of the League after the death of its founder largely due. He was the originator of the National Agreement which has so firmly bound together the National League and the American Association. Since he resigned his position as President of the League in 1885, he has been practically out of Base Ball, although he still takes a deep interest in the game. He was succeeded by the worthy President, Mr. N. E. Young.

### INDEX TO RULES AND REGULATIONS

	RUL	E.	
The Ground		1	
The Infield		2	
The Bases		3	
Number of	(1)	) 3	
The Home Bases		(2)	3
First, Second and Third		(3)	3
Position	(4)	3	
Foul Lines		4	
Pitcher's Lines		5	
Catcher's Lines		6	

Captain's Lines	7
Player's Lines	8
Batman's Lines	9
Three Feet Lines	10
Lines must be Marked	11
The Ball	12
Weight and Size	(1) 12
Number Balls Furnished	(2) 12
Furnished by Home Club	(3) 12
Replaced if Injured	(4) 12
The Bat	13
Material of	(1) 13
Shape of	(2) 13

# THE PLAYERS AND THEIR POSITIONS.

Number of Players in Game	14
Players' Positions	15
•	. •
Players not to Sit with Spectators	16
Club Uniforms	17
The Pitcher's Position	18
The Batsman's Position	19
Order of Batting	20
Where Players Must Remain	(1) 20
Space Reserved for Umpire	(2) 20
Space Allotted Players "at Bat"	(3) 20
The Players' Benches	21

# THE GAME.

Time of Championship Game	(1) 22
Number of Innings	(2) 22
Termination of Game	(a) 22
The Winning Run	(b) 22
A Tie Game	23
A Drawn Game	24
A Called Game	25
A Forfeited Game	26
Failure of the Nine to Appear	(1) 26
Refusal of One Side to Play	(2) 26
Failure to Resume Playing	(3) 26
Willful Violation	(4) 26
Disobeying Order to Remove F	Player (5) 26
Written Notice to President	(6) 26
No Game	27
Substitutes	28
One or More Substitute Player	s (1) 28
Extra Player	(2) 28
Base Runner	(3) 28
Choice of Innings	29
A Fair Ball	30
An Unfair Ball	31
A Balk	32

Matian to Descive	(4) 20
Motion to Deceive	(1) 32
Delay by Holding	(2) 32
Pitcher Outside of Lines	(3) 32
A Dead Ball	33
A Foul Strike	34
Block Balls	35
Stopped by Person Not in Ga	me (1) 35
Ball Returned	(2) 35
Base Runner Must Stop	(3) 35
The Scoring of Runs	36
A Fair Hit	37
A Foul Hit	38
Batted Ball Outside Grounds	39
A Fair Batted Ball	40
Strikes	41
Ball Struck at by Batsman	(1) 41
A Fair Ball Delivered by Pitch	er (2) 41
Attempt to Make Foul Hit	(3) 41
A Foul Strike	42
The Batsman is Out	43
Failure to Take Position at Ba	
Failure to Take Position Within	( )
after Being Called	(2) 43
If He Makes a Foul Hit	(3) 43
If He Makes a Foul Strike	(4) 43
Attempt to Hinder Catcher	(5) 43
Three Strikes Called by Umpi	, ,
	• •
If Ball Hits Him while Making	• •
Attempted Foul Hit after Two	• •
The Batsman Becomes a Base	
After a Fair Hit	(1) 44
After Four Balls are Called	(2) 44
After Three Strikes are Declar	· /
If Hit by Ball While at Bat	(4) 44
After Illegal Delivery of Ball	(5) 44
Bases to be Touched	45
Entitled to Base	46
If Umpire Call Four Balls	(1) 46
If Umpire Award Succeeding Ba	
If Umpire Calls Balk	tsman Base (2) 46 (3) 46
If Umpire Calls Balk	(3) 46
If Umpire Calls Balk If Pitcher's Ball Passes Catcher	(3) 46 (4) 46
If Umpire Calls Balk If Pitcher's Ball Passes Catcher Ball Strikes Umpire	(3) 46 (4) 46 (5) 46
If Umpire Calls Balk If Pitcher's Ball Passes Catcher Ball Strikes Umpire Prevented from Making Base	(3) 46 (4) 46 (5) 46 (6) 46
If Umpire Calls Balk If Pitcher's Ball Passes Catcher Ball Strikes Umpire Prevented from Making Base Fielder Stops Ball	(3) 46 (4) 46 (5) 46 (6) 46 (7) 46
If Umpire Calls Balk If Pitcher's Ball Passes Catcher Ball Strikes Umpire Prevented from Making Base Fielder Stops Ball Returning to Bases	(3) 46 (4) 46 (5) 46 (6) 46 (7) 46 47
If Umpire Calls Balk If Pitcher's Ball Passes Catcher Ball Strikes Umpire Prevented from Making Base Fielder Stops Ball Returning to Bases If Foul Tip	(3) 46 (4) 46 (5) 46 (6) 46 (7) 46 47 (1) 47
If Umpire Calls Balk If Pitcher's Ball Passes Catcher Ball Strikes Umpire Prevented from Making Base Fielder Stops Ball Returning to Bases If Foul Tip If Foul Strike	(3) 46 (4) 46 (5) 46 (6) 46 (7) 46 47 (1) 47 (2) 47 (3) 47
If Umpire Calls Balk If Pitcher's Ball Passes Catcher Ball Strikes Umpire Prevented from Making Base Fielder Stops Ball Returning to Bases If Foul Tip If Foul Strike If Dead Ball	(3) 46 (4) 46 (5) 46 (6) 46 (7) 46 47 (1) 47 (2) 47 (3) 47
If Umpire Calls Balk If Pitcher's Ball Passes Catcher Ball Strikes Umpire Prevented from Making Base Fielder Stops Ball Returning to Bases If Foul Tip If Foul Strike If Dead Ball Ball Thrown to Intercept Base Re	(3) 46 (4) 46 (5) 46 (6) 46 (7) 46 47 (1) 47 (2) 47 (3) 47 unner (4) 47
If Umpire Calls Balk If Pitcher's Ball Passes Catcher Ball Strikes Umpire Prevented from Making Base Fielder Stops Ball Returning to Bases If Foul Tip If Foul Strike If Dead Ball Ball Thrown to Intercept Base R Base Runner Out	(3) 46 (4) 46 (5) 46 (6) 46 (7) 46 47 (1) 47 (2) 47 (3) 47 unner (4) 47
If Umpire Calls Balk If Pitcher's Ball Passes Catcher Ball Strikes Umpire Prevented from Making Base Fielder Stops Ball Returning to Bases If Foul Tip If Foul Strike If Dead Ball Ball Thrown to Intercept Base R Base Runner Out Attempt to Hinder Catcher from	(3) 46 (4) 46 (5) 46 (6) 46 (7) 46 47 (1) 47 (2) 47 (3) 47 unner (4) 47 48 Fielding Ball (1) 48 (2) 48

Touched with Ball after Three	e Strikes (4) 48	
Touching First Base	(5) 48	
Running from Home Base to	· /	
•	, ,	
Running from First to Second Base (7) 48		
Failure to Avoid Fielder	(8) 48	
Touched by Ball While in Play (9) 48		
Fair or Foul Hit Caught by Fig	elder (10) 48	
Batsman Becomes a Base Runner (11) 48		
Touched by Hit Ball before Touching Fielder (12) 48		
Running to Base	(13) 48	
Umpire Calls Play	(14) 48	
When Batsman or Base Runne	er is Out 49	
Coaching Rules	50	
Codoming realist		
THE UMPIRE.		
Umpire's Power	51, 52	
When Master of the Field	(1) 52	
Must Compel Observance of	Playing Rules (2) 52	
Special Duties	53	
Is Sole Judge of Play	(1) 53	
· ·	efore Commencing Game (2) 53	
Must Keep Contesting Nines		
Must Count and Call Balls	(4) 53	
Attention of Umpire is Directed	d Against 54	
Laziness or Loafing ,	(1) 54	
Seeking to Disconcert Fielde	r (2) 54	
Violation of Rules by Base Ru	unner (3) 54	
Umpire Must Call Play	55	
Umpire Allowed to Call Time	56	
Umpire is Empowered to Infli	ct Fines 57	
For Indecent Language	(1) 57	
Wilful Failure of Captain to Remain within Bounds (2) 57		
Disobedience of a Player	(3) 57	
Shall Notify Captain	(4) 57	
Repetition of Offenses	(5) 57	
repetition of Offerioes	(5) 57	
FIELD RULES.		
No Club Shall Allow Open Be	etting 58	
Who Shall be Allowed in the	•	
Audience Shall Not be Addre		
Every Club Shall Furnish Poli		
Livery Club Shall I diffisit I of	ice i dice	
GENERAL DEFINITIONS.		
Play	62	
Time	63	
Game	64	
An Inning	65	
<del>-</del>		
A Time at Bat	66	
	E /	

67

Legal

Scoring	68
Batting	(1) 68
Runs Made	(2) 68
Base Hits	(3) 68
Sacrifice Hits	(4) 68
Fielding	(5) 68
Assists	(6) 68
Error	(7) 68
Stolen Bases	(8) 68
Runs Earned	(9) 68
The Summary	69
Number of Earned Runs	(1) 69
Number of Two Base Hits	(2) 69
Number of Three Base Hits	(3) 69
Number of Home Runs	(4) 69
Number of Stolen Bases	(5) 69
Number of Double and Triple	e Plays (6) 69
Bases on Called Balls	(7) 69
Bases from Being Hit	(8) 69
Men Struck Out	(9) 69
Passed Balls	(10) 69
Wild Pitches	(11) 69
Time of Game	(12) 69
Name of Umpire	(13) 69
Amendments	70

# NATIONAL PLAYING RULES OF

Professional Base Ball Clubs

AS ADOPTED JOINTLY BY THE NATIONAL LEAGUE AND AMERICAN ASSOCIATION, AND GOVERNING ALL CLUBS PARTIES TO THE NATIONAL AGREEMENT.

1889.

\* \* \* \* \*

## THE BALL GROUND.

RULE 1. The Ground must be an enclosed field, sufficient in size to enable each player to play in his position as required by these Rules.

RULE 2. The Infield must be a space of ground thirty yards square.

THE BASES.

RULE 3. The Bases must be

SEC. 1. Four in number, and designated as First Base, Second Base, Third Base and Home Base.

SEC. 2. The Home Base must be of whitened rubber twelve inches square, so

fixed in the ground as to be even with the surface, and so placed in the corner of the infield that two of its sides will form part of the boundaries of said infield.

SEC. 3. The First, Second and Third Bases must be canvas bags, fifteen inches square, painted white, and filled with some soft material, and so placed that the center of the second base shall be upon its corner of the infield, and the center of the first and third bases shall be on the lines running to and from second base and seven and one-half inches from the foul lines, providing that each base shall be entirely within the foul lines.

SEC. 4. All the bases must be securely fastened in their positions, and so placed as to be distinctly seen by the Umpire.

### THE FOUL LINES.

RULE 4. The Foul Lines must be drawn in straight lines from the outer corner of the Home Base, along the outer edge of the First and Third Bases, to the boundaries of the Ground.

### THE POSITION LINES.

RULE 5. The Pitcher's Lines must be straight lines forming the boundaries of a space of ground, in the infield, five and one-half feet long by four feet wide, distant fifty feet from the center of the Home Base, and so placed that the five and one half feet lines would each be two feet distant from and parallel with a straight line passing through the center of the Home and Second Bases. Each corner of this space must be marked by a flat iron plate or stone six inches square, fixed in the ground even with the surface.

RULE 6. The Catcher's Lines must be drawn from the outer corner of the Home Base, in continuation of the Foul Lines, straight to the limits of the Ground back of Home Base.

RULE 7. The Captain's or Coacher's Lines must be a line fifteen feet from and parallel with the Foul Lines, said lines commencing at a line parallel with and seventy-five feet distant from the catcher's lines, and running thence to the limits of the grounds.

RULE 8. The Players' Lines must be drawn from the Catcher's Lines to the limits of the Ground, fifty feet distant from and parallel with, the foul lines.

RULE 9. The Batsman's Lines must be straight lines forming the boundaries of a space on the right, and of a similar space on the left of the Home Base, six feet long by four feet wide, extending three feet in front of and three feet behind the center of the Home Base, and with its nearest line distant six inches from the Home Base.

RULE 10. The Three Feet Lines must be drawn as follows: From a point on the Foul Line from Home Base to First Base, and equally distant from such

bases, shall be drawn a line on Foul Ground, at a right angle to said Foul Line, and to a point three feet distant from it; thence running parallel with said Foul Line, to a point three feet distant from the First Base; thence in a straight line to the Foul Line, and thence upon the Foul Line to point of beginning.

RULE 11. The lines designated in Rules 4, 5, 6, 7, 8, 9, and 10 must be marked with chalk or other suitable material, so as to be distinctly seen by the Umpire. They must all be so marked their entire length, except the Captain's and Player's Lines, which must be so marked for a distance of at least thirty-five yards from the Catcher's Lines.

THE BALL.

RULE 12. The Ball.

SEC. 1. Must not weigh less than five or more than five and one-quarter ounces avoirdupois, and measure not less than nine nor more than nine and one-quarter inches in circumference. The Spalding League Ball, or the Reach American Association Ball must be used in all games played under these rules.

SEC. 2. For each championship game two balls shall be furnished by the Home Club to the Umpire for use. When the ball in play is batted over the fence or stands, on to foul ground out of sight of the players, the other ball shall be immediately put into play by the Umpire. As often as one of the two in use shall be lost, a new one must be substituted, so that the Umpire may at all times, after the game begins, have two for use. The moment the Umpire delivers the alternate ball to the catcher or pitcher it comes into play, and shall not be exchanged until it, in turn, passes out of sight on to foul ground.

SEC. 3. In all games the ball or balls played with shall be furnished by the Home Club, and the last ball in play becomes the property of the winning club. Each ball to be used in championship games shall be examined, measured and weighed by the Secretary of the Association, inclosed in a paper box and sealed with the seal of the Secretary, which seal shall not be broken except by the Umpire in the presence of the captains of the two contesting nines after play has been called.

SEC. 4. Should the ball become out of shape, or cut or ripped so as to expose the yarn, or in any way so injured as to be--in the opinion of the Umpire--unfit for fair use, the Umpire, on being appealed to by either captain, shall at once put the alternate ball into play and call for a new one.

THE BAT.

RULE 13. The Bat.

SEC. 1. Must be made wholly of wood, except that the handle may be wound with twine or a granulated substance applied, not to exceed eighteen inches from the end.

SEC. 2. It must be round, except that a portion of the surface may be flat on one side, but it must not exceed two and one-half inches in diameter in the thickest part, and must not exceed forty-two inches in length.

#### THE PLAYERS AND THEIR POSITIONS.

RULE 14. The players of each club in a game shall be nine in number, one of whom shall act as Captain, and in no case shall less than nine men be allowed to play on each side.

RULE 15. The players' positions shall be such as may be assigned them by their Captain, except that the Pitcher must take his position within the Pitcher's Lines, as defined in Rule 5. When in position on the field, all players will be designated "Fielders" in these rules.

RULE 16. Players in uniform shall not be permitted to seat themselves among the spectators.

RULE 17. Every Club shall be required to adopt uniforms for its players, and each player shall be required to present himself upon the field during said game in a neat and cleanly condition, but no player shall attach anything to the sole or heel of his shoes other than the ordinary base ball shoe plate.

# THE PITCHER'S POSITION.

RULE 18. The pitcher shall take his position facing the batsman with both feet square on the ground, one foot on the rear line of the "box." He shall not raise either foot, unless in the act of delivering the ball, nor make more than one step in such delivery. He shall hold the ball, before the delivery, fairly in front of his body, and in sight of the Umpire. When the pitcher feigns to throw the ball to a base he must resume the above position and pause momentarily before delivering the ball to the bat.

## THE BATSMEN'S POSITION--ORDER OF BATTING.

RULE 19. The batsmen must take their positions within the Batsmen's Lines, as defined in Rule 9, in the order in which they are named on \_the score\_, which must contain the batting order of both nines, and be submitted by the Captains of the opposing teams to the Umpire before the game, and when approved by him THIS SCORE must be followed except in the case of a substitute player, in which case the substitute must take the place of the original player in the batting order. After the first inning the first striker in each inning shall be the batsman whose name follows that of the last man who has completed his turn--time at bat--in the preceding inning.

RULE 20. SEC. 1. When their side goes to the bat the players must immediately return to and seat themselves upon the players' bench and remain there until the side is put out, except when batsman or base runner. All bats not in use must be kept in the bat racks, and the two

players next succeeding the batsman, in the order in which they are named on the score, must be ready with bat in hand to promptly take position as batsman; provided, that the Captain and one assistant only may occupy the space between the players' lines and the Captain's lines to coach base runners.

SEC. 2. No player of the side at bat, except when Batsman, shall occupy any portion of the space within the Catcher's Lines, as defined in Rule 6. The triangular space behind the Home Base is reserved for the exclusive use of the Umpire, Catcher and Batsman, and the Umpire must prohibit any player of the side "at bat" from crossing the same at any time while the ball is in the hands of, or passing between, the Pitcher and Catcher, while standing in their positions.

SEC. 3. The players of the side "at bat" must occupy the portion of the field allotted them, but must speedily vacate any portion thereof that may be in the way of the ball, or of any Fielder attempting to catch or field it.

## PLAYERS' BENCHES.

RULE 21. The Players' Benches must be furnished by the home club, and placed upon a portion of the ground outside the Players' Lines. They must be twelve feet in length, and must be immovably fastened to the ground. At the end of each bench must be immovably fixed a bat rack, with fixtures for holding twenty bats; one such rack must be designated for the exclusive use of the Visiting Club, and the other for the exclusive use of the Home Club.

## THE GAME.

RULE 22 SEC. I. Every Championship Game must be commenced not later than two hours before sunset.

SEC. 2. A Game shall consist of nine innings to each contesting nine, except that,

- (a) If the side first at bat scores less runs in nine innings than the other side has scored in eight innings, the game shall then terminate.
- (b) If the side last at bat in the ninth inning scores the winning run before the third man is out, the game shall terminate, upon the return of the ball to the pitcher.

### A TIE GAME.

RULE 23. If the score be a tie at the end of nine innings to each side, play shall only be continued until the side first at bat shall have scored one or more runs than the other side, in an equal number of innings, or until the other side shall score one or more runs than the side first at bat.

#### A DRAWN GAME.

RULE 24. A Drawn Game shall be declared by the Umpire when he terminates a game on account of darkness or rain, after five equal innings have been played, if the score at the time is equal on the last even innings played; but if the side that went second to bat is then at the bat, and has scored the same number of runs as the other side, the Umpire shall declare the game drawn, without regard to the score of the last equal innings.

#### A CALLED GAME.

RULE 25 If the Umpire calls "Game" on account of darkness or rain at any time after five innings have been completed by both sides, the score shall be that of the last equal innings played, unless the side second at bat shall have scored one or more runs than the side first at bat, in which case the score of the game shall be the total number of runs made.

#### A FORFEITED GAME.

RULE 26. A Forfeited Game shall be declared by the Umpire in favor of the club not in fault, at the request of such club, in the following cases:

SEC. 1. If the nine of a club fail to appear upon the field, or being upon the field, fail to begin the game within five minutes after the Umpire has called "Play," at the hour appointed for the beginning of the game, unless such delay in appearing or in commencing the game be unavoidable.

SEC. 2. If, after the game has begun, one side refuses or fails to continue playing, unless such game has been suspended or terminated by the Umpire

SEC. 3. If, after play has been suspended by the Umpire, one side fails to resume playing within five minutes after the Umpire has called "Play."

SEC. 4. If, in the opinion of the Umpire, any one of these rules is willfully violated.

SEC. 5. If, after ordering the removal of a player, as authorized by Rule 57, Sec. 5, said order is not obeyed within five minutes.

SEC. 6. In case the Umpire declares a game forfeited, he shall transmit a written notice thereof to the President of the Association within twenty four hours thereafter.

### NO GAME.

RULE 27. "No Game" shall be declared by the Umpire if he shall terminate play on account of rain or darkness, before five innings on each side are completed.

# SUBSTITUTES.

RULE 28. SEC. 1. In every championship game each team shall be required

to have present on the field, in uniform, at least one or more substitute players.

SEC. 2. One player, whose name shall be printed on the score card as an extra player, may be substituted at the end of any completed innings by either club, but the player retired shall not thereafter participate in the game In addition thereto a substitute may be allowed at any time in place of a player disabled in the game then being played, by reason of illness or injury, of the nature and extent of which the Umpire shall be the sole judge.

SEC. 3. The Base Runner shall not have a substitute run for him, except by consent of the Captains of the contesting teams.

CHOICE OF INNINGS--CONDITION OF GROUND.

RULE 29. The choice of innings shall be given to the Captain of the Home Club, who shall also be the sole judge of the fitness of the ground for beginning a game after rain.

THE DELIVERY OF THE BALL--FAIR AND UNFAIR BALLS.

RULE 30. A Fair Ball is a ball delivered by the Pitcher while standing wholly within the lines of his position, and facing the batsman, the ball, so delivered to pass over the home base, not lower than the batsman's knee, nor higher than his shoulder.

RULE 31. An Unfair Ball is a ball delivered by the Pitcher, as in Rule 30, except that the ball does not pass over the Home Base, or does pass over the Home Base above the batsman's shoulder, or below the knee.

BALKING.

RULE 32. A Balk is

SEC. 1. Any motion made by the Pitcher to deliver the ball to the bat without delivering it, and shall be held to include any and every accustomed motion with the hands, arms or feet, or position of the body assumed by the Pitcher in his delivery of the ball, and any motion calculated to deceive a base runner, except the ball be accidentally dropped.

SEC. 2. The holding of the ball by the Pitcher so long as to delay the game unnecessarily; or

SEC. 3. Any motion to deliver the ball, or the delivering the ball to the bat by the Pitcher when any part of his person is upon ground outside of the lines of his position, including all preliminary motions with the hands, arms and feet.

DEAD BALLS.

RULE 33. A Dead Ball is a ball delivered to the bat by the Pitcher that

touches the Batsman's bat without being struck at, or any part of the Batsman's person or clothing while standing in his position without being struck at; or any part of the Umpire's person or clothing, while on foul ground, without first passing the Catcher.

RULE 34. In case of a Foul Strike, Foul Hit ball not legally caught out, Dead Ball, or Base Runner put out for being struck by a fair hit ball, the ball shall not be considered in play until it is held by the Pitcher standing in his position.

## BLOCK BALLS.

RULE 35. SEC. 1. A Block is a batted or thrown ball that is stopped or handled by any person not engaged in the game.

SEC. 2. Whenever a Block occurs the Umpire shall declare it, and Base Runners may run the bases, without being put out, until the ball has been returned to and held by the Pitcher standing in his position.

SEC. 3. In the case of a Block, if the person not engaged in the game should retain possession of the ball, or throw or kick it beyond the reach of the Fielders, the Umpire should call "Time," and require each base runner to stop at the last base touched by him until the ball be returned to the Pitcher standing in his position.

# THE SCORING OF RUNS.

RULE 36. One Run shall be scored every time a Base Runner, after having legally touched the first three bases, shall touch the Home Base before three men are put out. If the third man is forced out, or is put out before reaching First Base, a run shall not be scored.

#### THE BATTING RULES.

RULE 37. A Fair Hit is a ball batted by the batsman, standing in his position, that first touches the ground, the First Base, the Third Base, any part of the person of a player, Umpire, or any other object that is in front of or on either of the Foul Lines, or batted directly to the ground by the Batsman, standing in his position, that (whether it first touches Foul or Fair Ground) bounds or rolls within the Foul Lines, between Home and First, or Home and Third Bases, without interference by a player.

RULE 38. A Foul Hit is a ball batted by the Batsman, standing in his position, that first touches the ground, any part of the person of a player, or any other object that is behind either of the Foul Lines, or that strikes the person of such Batsman, while standing in his position, or batted directly to the ground by the Batsman, standing in his position, that (whether it first touches Foul or Fair Ground) bounds or rolls outside the Foul Lines, between Home and First or Home and Third Bases, without interference by a player. Provided, that a Foul Hit not rising above the Batsman's head and caught by the Catcher playing within ten feet of the Home Base, shall be termed a Foul Tip.

#### BALLS BATTED OUTSIDE THE GROUNDS.

RULE 39. When a batted ball passes outside the grounds, the Umpire shall decide it Fair should it disappear within, or Foul should it disappear outside of the range of the Foul Lines, and Rules 37 and 38 are to be construed accordingly.

RULE 40. A Fair batted ball that goes over the fence at a less distance than two hundred and ten feet from Home Base shall entitle the Batsman to two bases and a distinctive line shall be marked on the fence at this point.

STRIKES.

RULE 41. A Strike is

SEC. 1. A ball struck at by the Batsman without its touching his bat; or

SEC. 2. A fair ball, legally delivered by the Pitcher, but not struck at by the Batsman.

SEC. 3. Any obvious attempt to make a foul hit.

RULE 42. A foul strike is a ball batted by the Batsman when any part of his person is upon ground outside the lines of the Batsman's position.

THE BATSMAN IS OUT.

RULE 43. The Batsman is out:

SEC. 1. If he fails to take his position at the bat in his order of batting, unless the error be discovered and the proper Batsman takes his position before a fair hit has been made, and in such case the balls and strikes called must be counted in the time at bat of the proper Batsman: \_Provided\_, this rule shall not take effect unless \_the out\_ is declared before the ball is delivered to the succeeding Batsman.

SEC. 2. If he fails to take his position within one minute after the Umpire has called for the Batsman.

SEC. 3. If he makes a foul hit, other than a foul tip as defined in Rule 38 and the ball be momentarily held by a Fielder before touching the ground, provided it be not caught in a Fielder's hat or cap, or touch some object other than a Fielder before being caught.

SEC. 4. If he makes a foul strike.

SEC. 5. If he attempts to hinder the Catcher from fielding the ball, evidently without effort to make a fair hit.

SEC. 6. If, while the first base be occupied by a base runner, three strikes be called on him by the Umpire, except when two men are already

out.

SEC. 7. If, while making the third strike, the ball hits his person or clothing.

SEC. 8. If, after two strikes have been called, the Batsman obviously attempts to make a foul hit, as in Section 3, Rule 41.

BASE RUNNING RULES.

WHEN THE BATSMAN BECOMES A BASE RUNNER.

RULE 44. The Batsman becomes a Base Runner:

SEC. 1. Instantly after he makes a fair hit.

SEC. 2. Instantly after four Balls have been called by the Umpire.

SEC. 3. Instantly after three strikes have been declared by the Umpire.

SEC. 4. If, while he be a Batsman, his person or clothing be hit by a ball from the pitcher, unless--in the opinion of the Umpire--he intentionally permits himself to be so hit.

SEC. 5. Instantly after an illegal delivery of a ball by the pitcher.

BASES TO BE TOUCHED.

RULE 45. The Base Runner must touch each Base in regular order, viz.: First, Second, Third and Home Bases; and when obliged to return (except on a foul hit) must retouch the base or bases in reverse order. He shall only be considered as holding a base after touching it, and shall then be entitled to hold such base until he has legally touched the next base in order, or has been legally forced to vacate it for a succeeding Base Runner.

ENTITLED TO BASES.

RULE 46. The Base Runner shall be entitled, without being put out, to take one Base in the following cases:

SEC. 1. If, while he was Batsman, the Umpire called four Balls.

SEC. 2. If the Umpire awards a succeeding Batsman a base on four balls, or for being hit with a pitched ball, or in case of an illegal deliveryas in Rule 44, Sec. 5--and the Base Runner is thereby forced to vacate the base held by him.

SEC. 3. If the Umpire calls a "balk."

SEC. 4. If a ball delivered by the Pitcher pass the Catcher and touch the Umpire or any fence or building within ninety feet of the Home Base.

- SEC. 5. If upon a fair hit the Ball strikes the person or clothing of the Umpire on fair ground.
- SEC. 6. If he be prevented from making a base by the obstruction of an adversary.
- SEC. 7. If the Fielder stop or catch a batted ball with his hat or any part of his dress.

#### RETURNING TO BASES.

- RULE 47. The Base Runner shall return to his Base, and shall be entitled to so return without being put out.
- SEC. 1. If the Umpire declares a Foul Tip (as defined in Rule 38) or any other Foul Hit not legally caught by a Fielder.
- SEC. 2. If the Umpire declares a Foul Strike.
- SEC. 3. If the Umpire declares a Dead Ball, unless it be also the fourth Unfair Ball, and he be thereby forced to take the next base, as provided in Rule 46, Sec. 2.
- SEC. 4. If the person or clothing of the Umpire is struck by a ball thrown by the Catcher to intercept a Base Runner.

WHEN BASE RUNNERS ARE OUT.

- RULE 48. The Base Runner is out:
- SEC. 1. If, after three strikes have been declared against him while Batsman, and the Catcher fail to catch the third strike ball, he plainly attempts to hinder the Catcher from fielding the ball.
- SEC. 2. If, having made a Fair Hit while Batsman, such fair hit ball be momentarily held by a Fielder, before touching the ground or any object other than a Fielder. \_Provided\_, it be not caught in a Fielder's hat or cap.
- SEC. 3. If, when the Umpire has declared three strikes on him, while batsman, the third strike ball be momentarily held by a Fielder before touching the ground. \_Provided\_, it be not caught in a Fielder's hat or cap, or touch some object other than a Fielder before being caught.
- SEC. 4. If, after Three Strikes or a Fair Hit, he be touched with the ball in the hand of a Fielder before such Base Runner touches First Base.
- SEC. 5. If, after Three Strikes or a Fair Hit, the ball be securely held by a Fielder, while touching First Base with any part of his person, before such Base Runner touches First Base.
- SEC. 6. If, in running the last half of the distance from Home Base to First Base, he runs outside the Three Feet Lines, as defined in Rule 10;

except that he must do so if necessary to avoid a Fielder attempting to field a batted ball, and in such case shall not be declared out.

SEC. 7. If, in running from First to Second Base, from Second to Third Base, or from Third to Home Base, he runs more than three feet from a direct line between such bases to avoid being touched by the ball in the hands of a Fielder; but in case a Fielder be occupying the Base Runner's proper path, attempting to field a batted ball, then the Base Runner shall run out of the path and behind said Fielder, and shall not be declared out for so doing.

SEC. 8. If he fails to avoid a Fielder attempting to field a batted ball, in the manner prescribed in Sections 6 and 7 of this Rule; or if he, in any way, obstructs a Fielder attempting to field a batted ball, or intentionally interferes with a thrown ball: \_Provided\_, That if two or more Fielders attempt to field a batted ball, and the Base Runner comes in contact with one or more of them, the Umpire shall determine which Fielder is entitled to the benefit of this Rule, and shall not decide the Base Runner out for coming in contact with any other Fielder.

SEC. 9. If, at any time while the ball is in play, he be touched by the ball in the hands of a Fielder, unless some part of his person is touching a base he is entitled to occupy: \_Provided\_, The ball be held by the Fielder after touching him; but (exception as to First Base), in running to First Base, he may overrun said base without being put out for being off said base, after first touching it, provided he returns at once and retouches the base, after which he may be put out as at any other base. If, in overrunning First Base, he also attempts to run to Second Base, or, after passing the base he turns to his left from the foul line, he shall forfeit such exemption from being put out.

SEC. 10. If, when a Fair or Foul Hit ball, other than a foul tip as referred to in Rule 38, is legally caught by a Fielder, such ball is legally held by a Fielder on the base occupied by the Base Runner when such ball was struck (or the Base Runner be touched with the ball in the hands of a Fielder), before he retouches said base after such Fair or Foul Hit ball was so caught. \_Provided\_, That the Base Runner shall not be out in such case, if, after the ball was legally caught as above, it be delivered to the bat by the Pitcher before the Fielder holds it on said base, or touches the Base Runner with it; but if the Base Runner in attempting to reach a base, detaches it before being touched or forced out he shall be declared safe.

SEC. 11. If, when a Batsman becomes a Base Runner, the First Base, or the First and Second Bases, or the First, Second and Third Bases, be occupied, any Base Runner so occupying a base shall cease to be entitled to hold it, until any following Base Runner is put out and may be put out at the next base or by being touched by the ball in the hands of a Fielder in the same manner as in running to First Base, at any time before any following Base Runner is put out.

SEC. 12. If a Fair Hit ball strike him \_before touching the fielder\_ and in such case no base shall be run unless forced by the Batsman becoming a

Base Runner, and no run shall be scored.

SEC. 13. If when running to a base or forced to return to a base, he fail to touch the intervening base or bases, if any, in the order prescribed in Rule 45, he may be put out at the base he fails to touch, or by being touched by the ball in the hands of a Fielder, in the same manner as in running to First Base.

SEC. 14. If, when the Umpire calls "Play," after any suspension of a game, he fails to return to and touch the base he occupied when "Time" was called before touching the next base.

#### WHEN BATSMAN OR BASE RUNNER IS OUT.

RULE 49. The Umpire shall declare the Batsman or Base Runner out, without waiting for an appeal for such decision, in all cases where such player is put out in accordance with these rules, except as provided in Rule 48, Sections 10 and 14.

## COACHING RULES.

RULE 50. The Captains and Coachers are restricted in coaching to the Base Runner only, and are not allowed to address any remarks except to the Base Runner, and then only in words of necessary direction; and no player shall use language which will in any manner refer to or reflect upon a player of the opposing club, or the audience. To enforce the above, the Captain of the opposite side may call the attention of the Umpire to the offence, and upon a repetition of the same the club shall be debarred from further coaching during the game.

# THE UMPIRE.

RULE 51. The Umpire shall not be changed during the progress of a game, except for reasons of illness or injury.

## HIS POWERS AND JURISDICTION.

RULE 52. SEC. 1. The Umpire is master of the Field from the commencement to the termination of the game, and is entitled to the respect of the spectators, and any person offering any insult or indignity to him must be promptly ejected from the grounds.

SEC. 2. He must compel the players to observe the provisions of all the Playing Rules, and he is hereby invested with authority to order any player to do or omit to do any act as he may deem necessary, to give force and effect to any and all of such provisions.

## SPECIAL DUTIES.

RULE 53. The Umpire's duties shall be as follows:

SEC. 1. The Umpire is the sole and absolute judge of play. In no instance shall any person be allowed to question the correctness of any decision

made by him except the Captains of the contending nines, and no other player shall at such time leave his position in the field, his place at the bat, on the bases or players' bench, to approach or address the Umpire in word or act upon such disputed decision. Neither shall any Manager or other officers of either club--except the Captains as before mentioned-be permitted to go upon the field or address the Umpire in regard to such disputed decision, under a penalty of a forfeiture of the game to the opposing club. The Umpire shall in no case appeal to any spectator for information in regard to any case, and shall not reverse his decision on any point of play on the testimony of any player or bystander.

- SEC. 2. Before the commencement of a Game, the Umpire shall see that the rules governing all the materials of the game are strictly observed. He shall ask the Captain of the Home Club whether there are any special ground rules to be enforced, and if there are, he shall see that they are duly enforced, provided they do not conflict with any of these Rules. He shall also ascertain whether the fence in the rear of the Catcher's position is distant ninety feet from the Home Base.
- SEC. 3. The Umpire must keep the contesting nines playing constantly from the commencement of the game to its termination, allowing such delays only as are rendered unavoidable by accident, injury or rain. He must, until the completion of the game, require the players of each side to promptly take their positions in the field as soon as the the third man is put out, and must require the first striker of the opposite side to be in his position at the bat as soon as the fielders are in their places.
- SEC. 4. The Umpire shall count and call every "unfair ball" delivered by the Pitcher, and every "dead ball," if also an unfair ball, as a "ball," and he shall also count and call every "strike." Neither a "ball" nor a "strike" shall be counted or called until the ball has passed the home base. He shall also declare every "Dead Ball," "Block," "Foul Hit," "Foul Strike," and "Balk."
- RULE 54. For the special benefit of the patrons of the game, and because the offences specified are under his immediate jurisdiction, and not subject to appeal by players, the attention of the Umpire is particularly directed to possible violations of the purpose and spirit of the Rules of the following character:
- SEC. 1. Laziness or loafing of players in taking their places in the field, or those allotted them by the Rules when their side is at the bat, and especially any failure to keep the bats in the racks provided for them; to be ready (two men) to take position as Batsmen, and to remain upon the Players' Bench, except when otherwise required by the Rules.
- SEC. 2. Any attempt by players of the side at bat, by calling to a Fielder, other than the one designated by his Captain, to field a ball, or by any other equally disreputable means seeking to disconcert a Fielder.
- SEC. 3. The Rules make a marked distinction between hindrance of an adversary in fielding a batted or thrown ball. This has been done to rid the game of the childish excuses and claims formerly made by a Fielder

failing to hold a ball to put out a Base Runner. But there may be cases of a Base Runner so flagrantly violating the spirit of the Rules and of the Game in obstructing a Fielder from fielding a thrown ball that it would become the duty of the Umpire, not only to declare the Base Runner "out" (and to compel any succeeding Base Runners to hold their bases), but also to impose a heavy fine upon him. For example: If the Base Runner plainly strike at the ball while passing him, to prevent its being caught by a Fielder; if he holds a Fielder's arms so as to disable him from catching the ball, or if he run against or knock the Fielder down for the same purpose.

#### CALLING "PLAY" AND "TIME."

RULE 55. The Umpire must call "Play," promptly at the hour designated by the Home Club, and on the call of "Play" the game must immediately begin. When he calls "Time," play shall be suspended until he calls "Play" again, and during the interim no player shall be put out, base be run, or run be scored. The Umpire shall suspend play only for an accident to himself or a player (but in case of accident to a Fielder, "Time" shall not be called until the ball be returned to, and held by the Pitcher, standing in his position), or in case rain falls so heavily that the spectators are compelled, by the severity of the storm, to seek shelter, in which case he shall note the time of suspension, and should such rain continue to fall thirty minutes thereafter, he shall terminate the game; or to enforce order in case of annoyance from spectators.

RULE 56. The Umpire is only allowed, by the Rules, to call "Time" in case of an accident to himself or a player, a "Block," as referred to in Rule 35, Sec. 3, or in case of rain, as defined by the Rules. The practice of players suspending the game to discuss or contest a discussion with the Umpire, is a gross violation of the Rules, and the Umpire must promptly fine any player who interrupts the game in this manner.

## INFLICTING FINES.

RULE 57. The Umpire is empowered to inflict fines of not less than \$5.00 nor more than \$25.00 for the first offence on players during the progress of a game, as follows:

- SEC 1. For indecent or improper language addressed to the audience, the Umpire or any player.
- SEC. 2. For the Captain or Coacher willfully failing to remain within the legal bounds of his position, except upon an appeal by the Captain from the Umpire's decision upon a misinterpretation of the rules.
- SEC. 3. For the disobedience by a player of any other of his orders, or for any other violation of these Rules.
- SEC. 4. In case the Umpire imposes a fine on a player, he shall at once notify the Captain of the offending player's side, and shall transmit a written notice thereof to the President of the Association or League within twenty-four hours thereafter, under the penalty of having said fine

taken from his own salary.

SEC. 5. A repetition of any of the above offences shall, at the discretion of the Umpire, subject the offender either to a repetition of the fine or to removal from the field and the immediate substitution of another player then in uniform.

#### FIELD RULES.

RULE 58. No Club shall allow open betting or pool selling upon its grounds, nor in any building owned or occupied by it.

RULE 59. No person shall be allowed upon any part of the field during the progress of the game, in addition to the players in uniform, the Manager on each side and the Umpire; except such officers of the law as may be present in uniform, and such officials of the Home Club as may be necessary to preserve the peace.

RULE 60. No Umpire, Manager, Captain or Player shall address the audience during the progress of a game, except in case of necessary explanation.

RULE 61. Every Club shall furnish sufficient police force upon its own grounds to preserve order, and in the event of a crowd entering the field during the progress of a game, and interfering with the play in any manner, the Visiting Club may refuse to play further until the field be cleared. If the ground be not cleared within fifteen minutes thereafter, the Visiting Club may claim, and shall be entitled to, the game by a score of nine runs to none (no matter what number of innings have been played).

## GENERAL DEFINITIONS.

RULE 62. "Play" is the order of the Umpire to begin the game or to resume play after its suspension.

RULE 63. "Time" is the order of the Umpire to suspend play. Such suspension must not extend beyond the day of the game.

RULE 64. "Game" is the announcement by the Umpire that the game is terminated.

RULE 65. "An Inning" is the term at bat of the nine players representing a Club in a game, and is completed when three of such players have been put out as provided in these Rules.

RULE 66. "A Time at Bat" is the term at bat of a Batsman. It begins when he takes his position, and continues until he is put out or becomes a Base Runner; except when, because of being hit by a pitched ball, or in case of an illegal delivery by the Pitcher, as in Rule 44.

RULE 67. "Legal" or "Legally" signifies as required by these Rules.

SCORING.

RULE 68. In order to promote Uniformity in Scoring Championship Games, the following instructions, suggestions and definitions are made for the benefit of scorers, and they are required to make all scores in accordance therewith.

#### BATTING.

SEC. 1. The first item in the tabulated score, after the player's name and position, shall be the number of times he has been at bat during the game. The time or times where the player has been sent to base by being hit by a pitched ball, by the pitcher's illegal delivery, or by a base on balls shall not be included in this column.

SEC. 2. In the second column should be set down the runs made by each player.

SEC. 3. In the third column should be placed the first base hits made by each player. A base hit should be scored in the following cases:

When the ball from the bat strikes the ground within the foul lines, and out of reach of the fielders.

When a hit ball is partially or wholly stopped by a fielder in motion, but such player cannot recover himself in time to handle the ball before the striker reaches First Base.

When a hit ball is hit so sharply to an infielder that he cannot handle it in time to put out the batsman. In case of doubt over this class of hits, score a base hit, and exempt the fielder from the charge of an error.

When a ball is hit so slowly towards a fielder that he cannot handle it in time to put out the batsman.

That in all cases where a base runner is retired by being hit by a batted ball, the batsman should be credited with a base hit.

When a batted ball hits the person or clothing of the Umpire, as defined in Rule 37.

SEC. 4. In the fourth column shall be placed Sacrifice Hits, which shall be credited to the batsman, who when but one man is out advances a runner a base on a fly to the outfield or a ground hit, which results in putting out the batsman, or would so result if handled without error.

### FIELDING.

SEC. 5. The number of opponents put out by each player shall be set down in the fifth column. Where a striker is given out by the Umpire for a foul strike, or because he struck out of his turn, the put-out shall be scored to the Catcher.

SEC. 6. The number of times the player assists shall be set down in the sixth column. An assist should be given to each player who handles the

ball in assisting a run out or other play of the kind.

An assist should be given to a player who makes a play in time to put a runner out, even if the player who should complete the play fails, through no fault of the player assisting.

And generally an assist should be given to each player who handles the ball from the time it leaves the bat until it reaches the player who makes the put out, or in case of a thrown ball, to each player who throws or handles it cleanly and in such a way that a put-out results, or would result if no error were made by the receiver.

#### ERRORS.

SEC. 7. An error shall be given in the seventh column for each misplay which allows the striker or base runner to make one or more bases when perfect play would have insured his being put out, except that "wild pitches," "bases on balls," "bases on the batsman being struck by a pitched ball," or case of illegal pitched ball, balks and passed balls, shall not be included in said column. In scoring errors of batted balls see Section 3 of this Rule.

#### STOLEN BASES.

SEC. 8. Stolen bases shall be scored as follows:

Any attempt to steal a base must go to the credit of the base runner, whether the ball is thrown wild or muffed by the fielder, but any manifest error is to be charged to the fielder making the same. If the base runner advances another base he shall not be credited with a stolen base, and the fielder allowing the advancement is also to be charged with an error. If a base runner makes a start and a battery error is made, the runner secures the credit of a stolen base, and the battery error is scored against the player making it. Should a base runner overrun a base and then be put out, he should receive the credit for the stolen base.

## EARNED RUNS.

SEC. 9. An earned run shall be scored every time the player reaches the home base unaided by errors before chances have been offered to retire the side.

THE SUMMARY.

RULE 69. The Summary shall contain:

- SEC. 1. The number of earned runs made by each side.
- SEC. 2. The number of two-base hits made by each player.
- SEC. 3. The number of three-base hits made by each player.
- SEC. 4. The number of home runs made by each player.

- SEC. 5. The number of bases stolen by each player.
- SEC. 6. The number of double and triple plays made by each side, with the names of the players assisting in the same.
- SEC. 7. The number of men given bases on called balls, by each Pitcher.
- SEC. 8. The number of men given bases from being hit by pitched balls.
- SEC. 9. The number of men struck out.
- SEC. 10. The number of passed balls by each Catcher.
- SEC. 11. The number of wild pitches by each Pitcher.
- SEC. 12. The time of game.
- SEC. 13. The name of the Umpire.

#### AMENDMENTS.

RULE 70. No Amendment or change of any of these National Playing Rules shall be made, except by a joint committee on rules, consisting of three members from the National League and three members from the American Association. Such committee to be appointed at the annual meetings of each of said bodies to serve one year from the twentieth day of December of each year. Such committee shall have full power to act, provided that such amendments shall be made only by an affirmative vote of the majority of each delegation.

[Illustration: HENRY CHADWICK--"Father of Base Ball."]

Henry Chadwick, the veteran journalist, upon whom the honored sobriquet of "Father of Base Ball" rests so happily and well, appears in portraiture, and so well preserved in his physical manhood that his sixty-three years rest lightly upon his well timed life. Since the age of thirteen he has resided in Brooklyn, New York, and is an honored member of the distinguished society of old Brooklynites. He entered upon the journalistic career in which he has attained eminent distinction in 1856, his first work finding a ready field on the New York \_Times\_. In 1857 he associated himself with the New York \_Clipper\_, and was identified with that journal steadily for thirty-one years. After twenty-nine years of remarkable devotion to the interests of morning journalism in the metropolis Mr. Chadwick retired in 1886 to accept an editorial position on the \_Outing Magazine\_, which, together with his work on the Brooklyn \_Eagle\_, keeps his ready pen busy. He is one of the most valued contributors on \_The Sporting Life\_ staff, and his work in other journals has made his name a household word as the "Father of Base Ball." He comes from a famous family of English birth, his brother, Mr. Edwin Chadwick, being the noted sanitary philosopher of England. Mr. Chadwick has edited our League GUIDE since 1880.

A. G. SPALDING & BROS., Chicago and New York.

AN EXPLANATORY APPENDIX
TO THE
NEW CODE OF RULES FOR 1889.

The experience of each season in regard to the conflicting opinions of umpires and players in their interpretation of the code of playing rules, has made it a necessity on the part of the editor of the GUIDE, to devote a special chapter each year to the subject of properly interpreting every important rule of the game. This year we make up this special chapter in the form of an \_Explanatory Appendix\_ to the new code, which is officially indorsed by the President of the National League, and the Secretary of the Joint Committee on Rules of the League and the American Association. Taking up the rules of the new code in their regular order we proceed to give the official interpretation of the practical application of each newly amended rule, as also of every rule, of the correct definition of which there is likely to arise any question.

#### THE PLAYERS ON EACH SIDE.

"In no case shall less than nine men be allowed to play on each side." So says Rule 14. The practical application of the rule is that if a club has not nine men ready to take the field at the hour appointed for beginning a regularly scheduled championship-game, the club short handed must forfeit the game. Moreover, if they begin play with the required complement of men, and one of the number becomes injured and disabled from service in the field, and they have no legal substitute player to take the disabled man's place, the game cannot be continued with but eight men in the field, and therefore it must be similarly forfeited.

## PLAYERS MUST BE IN UNIFORM.

Rule 17 requires that "every club shall be required to adopt uniforms for the players;" and Rule 28 renders it necessary that at least one substitute player shall be ready "in uniform" to take the place of a disabled player, or to become the tenth player of the team in accordance with section 2 of Rule 28.

# A TENTH MAN AS SUBSTITUTE.

Besides the regular substitute player required to be ready to take the place of a disabled player, Rule 28--a new amendment--admits of an \_independent substitute player\_ on each side, whose services in the field are held subject to the requirement of either of the two Captains whenever he shall deem it advisable to remove any player, who, though not disabled "by illness or injury," is not doing the work in the field to the Captain's satisfaction. But such substitute can only replace another player at the close of a regular innings play; and, moreover, the player whose place the extra substitute takes, cannot again take part in the game then being played.

It should be borne in mind that this special rule was adopted not only to

enable the Captain of a team to strengthen a weak point discovered during the progress of the game, but also to enable him to utilize new talent when the game has been virtually won, as the experience in such instances is especially valuable to young players, notably so in the case of battery players. It also enables the Captain to save the work of a valuable battery player from a prolonged strain rendered unnecessary by the winning lead obtained.

### PUTTING A NEW BALL IN PLAY.

Rule 12, Sec. 2, requires the Umpire to call for the putting in play of the substitute ball whenever the ball previously in play, is batted foul over the fence or the grand stands, "\_out of the sight of the players\_." Also in case the ball in play becomes "\_unfit for fair use\_," as to which the Umpire is the sole judge.

A new ball can only be called for in case neither of the two balls in use are legally available for service.

#### THE NEW RULE FOR PITCHERS.

The amended rule governing the delivery of the ball by the pitcher--Rule 18 of the new code--has had the words "his left foot in front of the right, and to the left of an imaginary line from his right foot to the center of the home base" eliminated from it, and in consequence the pitcher is not now required to abide by that portion of the rule, which governed his movements in 1888. The pitcher's position, when he prepares to deliver the ball to the bat, must be that in which he stands with both feet squarely on the ground, and with one foot--left or right--placed on the rear line of his position. While thus standing ready to deliver the ball, he must hold it before him in full sight of the Umpire. The words "in the act of delivering the ball" refer to the very last motion in delivery, and in making this motion the rear foot is of necessity placed on the ground, as it is from this standpoint that the power to give the last impetus to the ball in delivery is derived. Consequently the foot cannot be lifted from the ground entirely until the ball leaves his hand. In making his regular motions to deliver while he is prohibited from lifting the entire foot in the rear line from the ground, he is not debarred from lifting the heel of the foot an inch or so. In making the preliminary movements, too, he cannot take but one forward step, though he can make this single step in any way he chooses, provided it be a regular and habitual motion of his delivery.

## FEIGNING TO THROW TO A BASE.

When the pitcher feigns to throw to a base prior to delivering the ball to the bat, in every such instance after making the feint to throw, he must resume his original position, "facing the batsman," and "holding the ball fairly in front of his body," and "momentarily pause before delivering the ball to the bat." If he makes a feint to throw and then delivers the ball with one apparent motion, without pausing to stand, he commits a balk.

#### THE ORDER OF BATTING.

Rule 19 says that "Batsmen must take their position at the bat in the order in which they are named on \_the score\_." This \_score\_ is not sufficiently defined in the rule, but it means the printed or written order of batting, which each captain of the contesting team presents to the umpire prior to the commencement of the game; and such order, on approval of the umpire, should be copied verbatim in the score book of the official scorer of the home club, who alone is authorized to send a copy of the score of the game, as the official copy, to the secretary of the League or Association the club belongs to.

After the order of batting has been submitted to the umpire, it becomes the official order, and after being thus indorsed it cannot be changed except in the case of a substitute player taking the place either of a disabled player, or that of a removed player--under the new rule--and in such case the incoming substitute player takes the place in the order of batting of the disabled or removed player.

#### THE CAPTAIN CAN PLACE HIS MEN AS HE LIKES.

The captain of a nine can place his nine men in any position of the field he chooses. There is in fact no arbitrary rule governing the placing of the men except in the case of the pitcher, and he of course must always occupy the pitcher's box. Under Rule 15, the captain can place his infielders, in close within the diamond, or all outside of it, also the outfielders, either in close to the infielders, or lying out deep or close to the foul line, etc. But the pitcher of the ball must always be in the "box" when delivering the ball.

# THE DEFINITION OF THE BALK.

Rule 32, Section I, defines a balk as "Any motion made by the pitcher to deliver the ball to the bat without delivering it." This definition embraces every one of the motions the pitcher is accustomed to make preliminary to the actual delivery of the ball, whether of his hands, arms, or feet, or any motion of his body. He cannot therefore make any pretense of delivering the ball while not having the ball in his hand ready to deliver it as in the case of a base player hiding the ball while the pitcher acts as if he himself had possession of it--without his making a balk.

The words "any motion calculated to deceive a base runner," refer to pretended movements to deliver outside of those referred to in the first portion of the rule.

# TAKING A BASE ON A BALK.

There is an important distinction between a "\_balk\_" and an "\_illegal delivery\_." A "\_balk\_" is made when the pitcher makes a motion to deliver the ball to the bat without following such motion with actual delivery, or if he holds the ball in his hand long enough to unnecessarily delay the game. An "\_illegal delivery\_" is made when the pitcher steps out of his

"box" in delivery, or lifts his rear foot from the ground before the ball leaves his hand--his lifting his foot afterward is of no account--or if he fails to pause before delivery after making a feint to throw to a base. In the case of a "balk," every occupant of a base, as a base runner, becomes entitled to one base, whether forced by the batsman or not. But the batsman cannot take a base on a "balk." In the case of an "illegal delivery," however, while occupants of bases can only take a base on such delivery in case of being "forced off," the batsman is given a base on such illegal delivery. While an "illegal delivery" is in the nature of a balk, it is not an actual "balk" as technically termed in the rules.

#### DEAD BALLS.

The ball cannot be used to put a player on the batting side out, either in the case of a batted ball to foul ground not caught on the fly; a called \_foul strike\_; a runner being hit by a batted ball; a pitched ball striking the batsman, or striking his bat without being intentionally struck at; or from the ball striking the umpire while he is on foul ground, before it passes the catcher; or, in the case of a called block ball, until said ball is \_first held by the pitcher while standing within his position\_.

#### THE FOUL TIP CATCH.

The elimination of the sharp foul-tip catch from the rules will necessitate the placing of a white line, forming a half circle, within a radius of ten feet from the home base, and located on foul ground, as it is only foul tips caught within ten feet of the home base which do not put the batsman out.

# THE BLOCKING OF BALLS.

Any interference with the progress of a batted or thrown ball by any person not one of the contesting players in a game, is what is termed \_blocking the ball\_. Suppose a ball is batted to the short stop, and that fielder overthrows the ball to first base, and it goes toward the crowd and is there stopped or touched by an outsider, the moment this stoppage of the ball or interference with it occurs, the umpire must call "Block ball," and until the ball is returned to the field and held by the pitcher while in his "box," it is \_dead\_ for putting out any base runner; and such runners are permitted to run all the bases they can until the ball is thus put legally into play. But should such overthrown ball, in addition to its being stopped or diverted from its course by any outsider, be also kicked aside or picked up and thrown out of reach by a fielder, the umpire must in addition call "Time," in which case runners shall only be entitled to hold such bases as they had touched before the ball had been so kicked or thrown out of reach, the ball, as in the prior case, not being in play until held by the pitcher while in his box.

# HITTING BALLS FOUL INTENTIONALLY.

Rule 42, Section III, requires the umpire to call a strike on the batsman every time he makes "an obvious attempt to make a foul hit." Rule 43,

Section XIII, states that "If, after two strikes have been called, the batsman \_obviously attempts to make a foul hit\_" he is out. Last year these rules were both misinterpreted by umpires. In the first place, in both cases the \_intention\_ of the batsman must be plainly manifest; and to judge of this the circumstances of the case must be taken into consideration. For instance, if the batsman \_bunts\_ a ball foul when a runner is on abase, it is evident that he does so unintentionally, for no point of play is to be gained by such a foul hit. Then, too, the hitting of a foul ball must be repeatedly done before such hitting can be adjudged as otherwise than accidental.

#### BATTING OUT OF ORDER.

Rule 43 states that the batsman who fails to bat in his proper turn according to the approved order of batting, must be decided out by the umpire, unless the error in question be discovered and the right batsman be sent to the bat in the regular order "\_before a fair hit has been made\_." If, before the mistake is discovered, "strikes" or "balls" be called upon the batsman who is out of his order of batting, such strikes and balls shall be counted against the batsman who should have gone to the bat in the regular order. But the violation of the rule must be declared by the field Captain before the ball is delivered to a succeeding batsman, or the penalty of an out cannot be enforced, the mistake, of course, being at once corrected, without the enforcement of the penalty.

# RETURNING TO BASES ON FOUL BALLS.

The change made in Rule 45 is to the effect that base runners required to return to bases which they had left on a hit ball, can, if the ball be hit foul and not caught on the fly, return to their respective bases directly. For instance, suppose the batsman hits a long fly ball to right field, on which he runs to third base before the ball falls on foul ground, under the old rule he would be required to return to home base after retouching second and first bases; but under the new rule he can in such case return to home base direct from third, instead of returning around the diamond. The object of the amended rule was to save loss of time by a runner's leisurely return to the base he had left.

# HOLDING BASES AFTER TOUCHING THEM.

Rule 45, in its reference to a base runner having the right to hold a base after touching it, is to be thus defined: Suppose that base runners are on third and second bases, and that the runner on third is trying to steal home, and in doing so vacates third base and runs for home base, the occupant of second base in the meantime running to third base and holding that base; and suppose that in such case the runner from third to home finds himself likely to be put out at home base, and then returns to third base, he still has the right to that base, and having such right, the runner from second to third must give up holding third base and try and get back to second, failing which, and preferring to hold third base, he can be put out there even while standing on third base, provided the legal occupant of that base is also standing on that base, but not otherwise.

#### OBSTRUCTING BASE RUNNERS.

Rule 46, Section VI, states that a base runner is entitled to the base he is running to "\_if he be prevented from making that base by the obstruction of an adversary.\_" Now the correct interpretation of this rule is that such obstruction as that in question must be that at the hands of a fielder who has not the ball in hand ready to touch the runner. Of course if the runner is met by the fielder with ball in hand ready to touch the runner, and thus stands directly in the path of the runner, no legal obstruction has been presented, though in fact he is obstructed. But the "obstruction" meant by the rule is that presented by a fielder who has not the ball in hand at the time.

## A THROWN BALL HITTING THE UMPIRE ON FAIR GROUND.

Rule 47, Section IV, states that "The base runner shall return to his base and be entitled to so return without being put out, if the person or clothing of the umpire is struck by a ball thrown by the catcher to intercept a base runner." Rule 46, in referring to base runners entitled to take bases without being put out, states that "if a fair hit ball strikes the person or clothing of the umpire, the batsman making the hit, or a base runner running a base upon such a hit, shall be entitled to the base he is running for without being put out." For instance, suppose there is a runner at first base trying to steal second, and the catcher throws the ball to the second baseman to cut him off, and that the ball thus thrown hits the umpire and glances off out of the reach of the fielders, the runner in such case, while being debarred from making second base by the accident, is allowed to return to the base he left without being put out. But the umpire must see to it that the ball is not intentionally thrown to hit the umpire with a view of preventing what would otherwise be a successful steal. In other words, the throw in question must be an accidental one, or it must be judged as an illegal play.

## THE COACHING RULE.

Umpires must enforce the rule governing the "coaching" of base runners in accordance with the spirit as well as the letter of the law, and this forbids the addressing of any remarks except to the base runner, and then only in words of necessary direction. Moreover, no coacher is allowed to use any language, in his position either as player or coacher, "which shall in anyway" refer to or reflect upon a player of the opposing club. The noisy, vulgar yelling of some coachers is in direct violation of the spirit of the rule, as it is done, not to coach the runner, but to confuse the pitcher or catcher, and distract their attention. The penalty for violating the rule is the suspension of all coaching by the offending club during the remainder of the game.

## PLAYERS MUST BE SEATED ON THEIR BENCH.

Rule 54, Section I, requires that all the players of the batting side when not actually engaged in batting, base running or in coaching--as in the case of the two appointed coachers--must remain seated on the bench until called in their turn to go to the bat. The umpire too must see to it

that the requirements of this same rule be strictly enforced in regard to keeping the bats in the racks, and not allow them to be laid on the ground in the way of the catcher running to catch foul balls.

#### REMOVING A PLAYER FOR KICKING.

The most important change in the rules affecting the duties of the umpire is that made in Rule 57, Section V, which gives the umpire the discretionary power to remove an offending player from the field who is found violating Rule 57.

It should be borne in mind, however, that the rule is not compulsory, for if it were so, a captain desirous of substituting another player for one in the field, after he had availed himself of the tenth man rule, might conspire with a player to violate the rule intentionally to aid the captain in getting in an extra man.

#### ON CALLED STRIKES.

In the case of a called third strike when two men are out, Rule 43, Section VI., requires the ball to be held on the fly whether first base be occupied or not, in order to put the batsman out. But in the case of the first base being occupied by a base runner, when only one man is out, when the third strike is called, in such case the batsman is out on called strikes, whether the ball on the third called strike is held on the fly or not. The batsman is out too,--under the new rule--if, \_when the thud strike is called, the pitched ball hits him or touches his clothing\_.

## ON FORFEITED GAMES.

The Joint Rules Committee have decided that an umpire cannot declare any game forfeited of his own motion, though in Rule 26 it states that forfeited games are incurred under several conditions, one of which definitely states is the wilful violation of any one rule of the code. But he can declare a game forfeited under any one of the specified conditions in Rule 26 if requested to do so by the captain of the club at fault. Section IV of Rule 26 gives the umpire the discretionary power to declare any game forfeited in which he is personally cognizant of the fact of any single rule having been wilfully violated, the offending team forfeiting the game then and there. But only in very rare cases should this power be used in opposition to the wishes of the captain of the team not in fault. When the rules have been plainly violated and the captain of the team not in fault claims forfeit, the umpire must enforce the penalty.

### THE UMPIRE'S POWER.

Under Section II of Rule 52 the umpire \_is invested with the authority to order any player to do, or to omit to do, any act, as he may deem it necessary\_, to give force or effect to any or all of the provisions of the code of playing rules. This gives him the authority to decide all disputed points in a game not expressly covered by the rules, subject, of course, to legal protest.

#### JUDGING THE CONDITION OF THE FIELD.

Rule 29 gives the captain of the home club the sole power to decide whether the field is in condition for play at the hour appointed for beginning a game. But after a game has been commenced, and it be interrupted by rain, the umpire alone decides whether the field is in fair condition for resuming play after such suspension of the game.

#### THE UMPIRE SOLE JUDGE OF ILLNESS OR INJURY.

Rule 28 makes the umpire the sole judge as to the nature and extent of the "illness or injury" claimed to disable a player from service on the field. The captains have nothing to say in the matter. All they can do is to appeal to the umpire, and abide by his decision.

#### GAMES STOPPED BY RAIN.

Rule 55 the umpire is prohibited from suspending play in a match game on account of rain, unless "\_rain falls so heavily that the spectators are compelled by the severity of the storm\_, to seek shelter." If the rain is light, or an ordinary drizzle, it is not sufficient to legalize the suspension of the play.

#### THE CAPTAIN ONLY CAN ADDRESS THE UMPIRE.

Rules 53 and 57 are explicit in prohibiting any player, except the captain of the nine, from addressing the umpire in regard to any decision he may make; and even the captain can only do so in the case of a question involving an error in misinterpreting the rules. If the decision disputed involves only an error of judgment, even the captain has no right to question the decision. In every case of a violation of this rule, the umpire must fine the offender \_five dollars\_, or he himself be liable to immediate dismissal for violating the rules.

# BATSMEN CHANGING POSITION.

Last season a custom came into vogue which virtually violated Section V of Rule 43. It was the habit some batsmen had of jumping from one batting position to the other just as the pitcher was about to deliver the ball to the bat, this act virtually hindering the catcher from properly fielding the pitched ball. While no rule should prevent a batsman from batting from either the left or the right batting position at his option it certainly was never intended to allow the change to be made while play was in progress: and it therefore becomes the duty of the umpire to interpret this rule according to its spirit, and to regard the action of a batsman in jumping from one position to the other while the ball is in play from pitcher to catcher as hindering the catcher, and in such case he should declare him out.

# INTERFERING WITH A BATTED OR THROWN BALL.

Rule 48 prohibits a base runner from interfering with a fielder attempting to field a batted ball. The runner has no right to the line of

the base when a fielder is occupying it in the effort to catch a fly ball, or to field a batted ball; nor can a base runner make any attempt to hinder or obstruct a fielder from fielding a thrown ball without his being promptly decided out. In all cases the base runner must run off the line of the bases to avoid interfering with a fielder standing on the line of the bases to field a batted ball. Section VIII of Rule 28 says, "\_Or intentionally interferes with a thrown ball\_," and the intention is judged by his effort to avoid interference or not.

#### PASSED BALLS WHICH GIVE A BASE.

Rule 46, Section IV., states that in the case of a pitched ball which passes the catcher and then touches the umpire; or if such passed ball touches any fence or building within ninety feet of the home base, the runner is entitled to one base without being put out, and can of course take more at his own risk.

#### OVERRUNNING FIRST BASE.

The base runner, in running to first base, is only exempt from being touched out after overrunning the base, when he turns to the right after overrunning the base. If he crosses the foul line after overrunning, toward second base, that is tantamount to turning to the left, but so long as he is on foul ground after overrunning the base, it is immaterial whether he turns to the left or to the right. The leaving foul ground in overrunning decides the point against him. It is best, however, always to turn to the right in returning.

## DOUBTFUL DECISIONS IN FAVOR OF THE BATTING SIDE.

The rules expressly make a distinction in favor of the batting side in all cases where there is any doubt as to the player being fairly out. Especially is this the case in the case of the batsman's being put out at first base, for Section IV. of Rule 48 requires the ball to be securely held by the base player "\_before\_" the runner touches the base in order to put him out, and the rub applies to the touching out of all base runners on bases; the words being "\_before\_" the runner reaches the base, if at the same time, he--the runner--is not out. Time and again were base runners unfairly decided out last season in cases where the ball was held by the base player simultaneously with the runner's touching the base, every such decision being illegal.

In regard to the umpire's enforcement of Rule 48, President Young says, "Too many base runners are decided out when the ball is held by the base player simultaneously with the runner's reaching the base, which decisions are illegal." If umpires will strictly enforce the rule it will greatly increase the chances for base running and team work at the bat.

Mr. Byrne, of the Joint Rules Committee, in joining with Mr. Young in having this rule enforced, says: "We are doing all we can to encourage base stealing and a proper attention to the rule, by more frequently deciding men safe at first, as it will add interest to the game. I believe, too, that it would be wise in all cases of decision on first base

points for the Umpire to give the base runner the benefit of the doubt."

#### BATTED BALLS HITTING THE BASES.

Since the first and third bases were placed entirely on fair ground and within the foul lines, every batted ball touching either the first or third base bag, must be declared a fair ball no matter where it strikes after touching either bag. It would be better to have the bags in question on foul ground, so as to make every batted ball foul that strikes them; but until this is done, all such batted balls must be declared fair.

#### COACHERS MUST KEEP WITHIN THEIR LINES.

Captains or their assistants who engage in "coaching" base runners, must keep within the lines of their designated position, or if they attempt to coach a runner while standing outside of their position, or to run toward home base outside the lines of their position, they must be fined five dollars for each violation of the rule.

#### OPEN BETTING PROHIBITED.

Rule 58 prohibits open betting on all ball grounds of clubs governed by the rules of the \_National Agreement\_. The penalty for a violation of this rule is the forfeiture of the game which is being played when the rule is violated; and the Umpire must enforce this rule or be amenable to a prompt removal from his position.

## NO UMPIRE TO BE INSULTED.

Rule 52 states that "the umpire is master of the field from the commencement to the termination of the game; and he is entitled to the respect of the spectators, and \_any person offering any insult or indignity to him must be promptly ejected from the grounds\_," under the penalty of a forfeiture of the game.

[\*\*Proofreaders note: the chart has been reformatted to improve readability\*\*].

NATIONAL LEAGUE SCHEDULE OF CHAMPIONSHIP GAMES FOR 1889.

### Boston |At |At |At |At |At IAt New York|Philadelp'a|Washingt'n|Chicago |Cleveland|Pittsburg|Indianapl's ------April 24|April 29 | May 3 | June 28|July 4, | June 19 | June 24 | | a.m. | " 25| " 30 | " 4 | " 29| " 4,| " 20 | " 25 | | p.m. | " 26|May 1 | " 6 |July 1| " 5 | " 21 | " 26 " 27| " 2 | " 7 | " 2| " 6 | " 22 | " 27 June 10|July 25 |Aug. 1 |Aug. 8|Aug. 15 |Aug. 12 |Aug. 5 " 11| " 26 | " 2 | " 9| " 16 | " 13 | " 6

```
" 12| " 27 | " 3 | " 10| " 17 | " 14 | " 7
Aug. 29|Aug. 26 |Sept. 19 |Sept. 23|Sept. 30 |Oct. 3 |Sept. 26
" 30| " 27 | " 20 | " 24|Oct. 1 | " 4 | " 27
" 31| " 28 | " 21 | " 25| " 2 | " 5 | " 28
New York
          |At
                                 |At
               |At |At |At
At
    |At
Boston | Philadelp'a | Washingt'n | Chicago | Cleveland | Pittsburg | Indianapi's
------
May 8|May 3 |June 1 |June 24|June 19 |July 4, |June 28
             | | a.m. |
  " 9|" 4 |" 3 | " 25| " 20 | " 4, | " 29
   " 10| " 6 | " 4 | " 26| " 21 | " 5 | July 1
" 11|" 7 |" 5 | " 27| " 22 | " 6 | " 2
June 6|July 22 |July 29 |Aug. 5|Aug. 12 |Aug. 15 |Aug. 8
" 7|" 23 |" 30 | " 6| " 13 |" 16 | " 9
" 8|" 24 |" 31 | " 7| " 14|" 17| " 10
Aug. 19|Sept. 19 |Sept. 16 |Sept. 26|Oct. 3 |Sept. 30 |Sept. 23
" 20| " 20 | " 17 | " 27| " 4 |Oct. 1 | " 24
" 21|" 21 |" 18 | " 28|" 5|" 2|" 25
Philadelphia
At |At |At |At |At |At
Boston | New York | Washingt'n | Chicago | Cleveland | Pittsburg | Indianapl's
------
June 1|June 13|April 24 |June 19|June 24 |June 28 |July 4,
  " \quad 3| \quad " \quad 14| \quad " \quad 25 \quad | \quad " \quad 20| \quad " \quad 25 \quad | \quad " \quad 29 \quad | \quad " \quad 4,
       " 4| " 15| " 26 | " 21| " 26 |July 1 |" 5
" 5| " 17| " 27 | " 22| " 27 | " 2 | " 6
July 29|Aug. 1|June 10 |Aug. 12|Aug. 8 |Aug. 5 |Aug. 15
" 30| " 2| " 11 | " 13| " 9| " 6|" 16
" 31| " 3| " 12 | " 14| " 10 | " 7 | " 17
Sept. 16| " 22|Aug. 29 |Oct. 3|Sept. 23 |Sept. 26 |Sept. 30
" 17| " 23| " 30 | " 4| " 24 | " 27 |Oct. 1
" 18| " 24| " 31 | " 5| " 25 | " 28 | " 2
Washington
At |At |At
             |At |At |At |At
Boston |New York|Philadelp'a|Chicago |Cleveland|Pittsburg|Indianapl's
------
June 13|April 29|May 8 |July 4,|June 28 |June 24 |June 19
```

```
" 14| " 30| " 9 | " 4,| " 29| " 25| " 20
   " 15|May 1| " 10 | " 5|July 1 | " 26 | " 21
" 17| " 2| " 11 | " 6| " 2| " 27| " 22
July 22|July 25|June 6 |Aug. 15|Aug. 5 |Aug. 8 |Aug. 12
" 23| " 26| " 7 | " 16| " 6 | " 9 | " 13
" 24| " 27| " 8 | " 17| " 7 | " 10 | " 14
Aug. 22|Aug. 26|Aug. 19 |Sept. 30|Sept. 26 |Sept. 23 |Oct. 3
" 23| " 27| " 20 |Oct. 1| " 27 | " 24 | " 4
" 24| " 28| " 21 | " 2| " 28| " 25|" 5
Chicago
At |At |At |At |At |At
                             |At
Boston | New York | Philadelp'a | Washingt'n | Cleveland | Pittsburg | Indianapl's
May 28|May 22|May 13 |May 17 |May 3 |Apr. 24 |Apr. 29
" 29|" 23|" 14 |" 18 |" 4 |" 25 |" 30
May 30| " 24| " 15 | " 20 | " 6 | " 26 | May 1
       a.m.
" 30|" 25|" 16 |" 21 |" 7 |" 27 |" 2
      p.m.
                July 18|July 15|July 11 |July 8 |June 14 |July 29 |July 25
" 19|" 16|" 12 |" 9 |" 15 |" 30 |" 26
" 20|" 17|" 13 |" 10 |" 17 |" 31 |" 27
Sept. 9| Sept. 12|Sept. 2 |Sept. 5 |Aug. 26 |Aug. 29 |Aug. 19
" 10| " 13| " 3 | " 6 | " 27 | " 30 | " 20
" 11|" 14|" 4 |" 7 |" 28 |" 31 |" 21
Cleveland
  |At |At
             |At
                    |At |At
Boston |New York|Philadelp'a|Washingt'n|Chicago |Pittsburg|Indianapl's
May 17|May 13|May 22 |May 28 |May 3| Apr. 24 |Apr. 29
" 18| " 14| " 23 | " 29 | " 4| " 25 | " 30
" 20| " 15| " 24 |May 30 | " 6| " 26 |May 1
                         | a.m. | |
   " 21|" 16|" 25 |" 30 |" 7|" 27 |" 2
       | p.m. |
                     July 8|July 11|July 15 |July 18 | June 14| July 29 | July 25
" 9|" 12|" 16 |" 19 |" 15|" 30 |" 26
" 10|" 13|" 17 |" 20 |" 17|" 31 |" 27
Sept. 12|Sept. 9|Sept. 5 |Sept. 2 | Aug. 26| Aug. 29 | Aug. 19
" 13|" 10|" 6 |" 3 |" 27|" 30 |" 20
" 14|" 11|" 7 |" 4 |" 28|" 31 |" 21
```

Pittsburg

.....

```
Αt
  |At |At
              |At
                   |At |At
                             |At
Boston |New York|Philadelp'a|Washingt'n|Chicago |Cleveland|Indianapl's
-----+------
May 13|May 17|May 28 |May 22 |June 1|Apr. 29 |Apr. 24
" 14|" 18|" 29 |" 23 |" 3|" 30|" 25
" 15| " 20|May 30 | " 24 | " 4|May 1 | " 26
     | a.m. | | | |
 16|" 21|" 30 |" 25 |" 5|" 2|" 27
                  1 1
       | p.m. |
July 11|July 8|July 18 |July 15 |Aug. 1|July 25 |June 11
 12|" 9|" 19 |" 16 |" 2|" 26 |" 12
" 13|" 10|" 20 |" 17 |" 3|" 27 |" 13
Sept. 5|Sept. 2|Sept. 9 |Sept. 12 |Sept. 19|Sept. 16 |Aug. 22
            | a.m. |
  6|" 2|" 10 |" 13 |" 20|" 17 |" 23
   | p.m.|
            " 7|" 3|" 11 |" 14 |" 21|" 18 |" 24
Indianapolis
At |At |At |At |At |At
                             |At
Boston | New York | Philadelp'a | Washingt'n | Chicago | Cleveland | Pittsburg
-----+------
May 22|May 28 |May 17 |May 13 |June 6|May 8 |June 1
" 23|" 29|" 18 |" 14|" 7|" 9|" 3
" 24|May 30 | " 20 | " 15 | " 8| " 10 | " 4
   | a.m.|
            " 25|" 30|" 21 |" 16|" 10|" 11|" 5
   | p.m.|
            July 15|July 18 |July 8 |July 11 |July 22|July 29 |Aug. 1
" 16|" 19|" 9 |" 12 |" 23|" 30 |" 2
" 17|" 20|" 10 |" 13 |" 24|" 31 |" 3
Sept. 2|Sept. 5 |Sept. 12 |Sept. 9 |Sept. 16|Aug. 29 | " 26
       " 2|" 6|" 13 |" 10 |" 17|" 30 |" 27
                 p.m. |
            Sept. 8| " 7 | " 14 | " 11 | " 18| " 31 | " 28
AMERICAN ASSOCIATION SCHEDULE OF CHAMPIONSHIOP GAMES FOR 1889
Brooklyn
         |In
              |In
                    |In
Philadelphia|Baltimore.|Columbus.|Cincinnati.|Louisville|St. |Kansas
        |
                       | Louis.| City
-----
April 17 | April 22 | May 25 | May 11 | May 7 | May 16 | May 20
    | [1] | [1] | | |
" 18 | " 23 | " 26 | " 12 | " 8 | " 17 | " 21
         | [2] | [2] |
 " 20 | " 24 | " 27 | " 13 | " 9 | " 18 | " 22
```

```
[1] | | | | [1] |
" 21 |Aug. 27 | " 28 | " 14 | " 10 | " 19 | " 23
 [2] | | |
                  | | [2] |
June 29 | " 28 | Aug. 6 | July 13 | July 10 | July 3 | July 6
 [1] | | [1] | | [1]
" 30 | " 29 | " 7 | " 14 | " 11 | " 4 | "7
       | | | | [2]
   [2] | | [2] | |
July 1 |Oct. 8 | " 8 | " 15 | " 12 | " 4 | " 8
Sept. 17 | " 9 |Oct. 12 |Aug. 22 |Aug. 17 |Aug. 10 |Aug.13
        | [1] | | [1] | [1] |
   " 18 | " 10 | " 13 | " 24 | " 18 | " 11 | " 14
   | | [2] | [1] | [2] | [2] |
" 19 | " 11 | " 14 | " 25 | " 20 | " 12 | " 15
    | | [2] | |
[Footnote 1: Saturday]
[Footnote 2: Sunday]
Athletics
In
  |In
         |In |In
                   |In
                         |In
                             |In
Brooklyn.|Baltimore.|Columbus.|Cincinnati.|Louisville|St. |Kansas
   ------
May 2 | April 25 | April 28 | May 7 | May 11 | May 20 | May 16
  | | [2] | | [1] |
" 3 | " 26 | " 29 | " 8 | " 12 | " 21 | " 17
  | | [2] | |
" 4 | " 27 | " 30 | " 9 | " 13 | " 22 | " 18
[1] | [1] | | | | [1]
" 5 |May 25 |Aug. 27 | " 10 | " 14 | " 23 | " 19
 [2] | [1] | | | | [2]
July 18 | " 27 | " 28 | July 6 | July 3 | July 10 | July 13
  | | | [1] | | [1]
" 20 | " 28 | " 29 | " 7 | " 4 | " 11 | " 14
 [1] | | [2] | | [2]
" 21 | " 29 |Oct. 8 | " 8 | " 4 | " 12 | " 15
 [2] | |
                Oct. 3 |Sept. 21 | " 9 |Aug. 13 |Aug. 10 |Aug. 17 |Aug. 22
  | [1] | | | [1] | [1] |
" 5 | " 23 | " 10 | " 14 | " 11 | " 18 | " 24
[1] | | | | [2] | [2] | [1]
" 6 | " 24 | " 11 | " 15 | " 12 | " 20 | " 25
 [2] | | | | [2]
[Footnote 1: Saturday]
[Footnote 2: Sunday]
Baltimore
  |In
          |In |In
                  |In
                         |In
                             |In
Brooklyn.|Philadelphia|Columbus.|Cincinnati.|Louisville|St. |Kansas
         | | Louis.| City
```

```
April 28 | June 23 | May 2 | May 16 | May 20 | May 11 | May 7
 [2] | [2] | | | | [1] |
" 29 | " 24 | " 3 | " 17 | " 21 | " 12 | " 8
        | [2] |
" 30 | " 25 | " 4 | " 18 | " 22 | " 13 | " 9
        | [1] | [1] | |
May 1 | " 26 | " 5 | " 19 | " 23 | " 14 | " 10
        | [2] | [2] | | |
June 19 | Aug. 6 | July 18 | July 3 | July 6 | July 13 | July 10
        | | | [1] | [1] |
" 20 | " 7 | " 20 | " 4 | " 7 | " 14 | " 11
        | [1] | | [2] | [2] |
" 22 | " 8 | " 21 | " 4 | " 8 | " 15 | " 12
 [1] | [2] | | |
Sept. 27 | Oct. 12 | Sept. 17 | Aug. 10 | Aug. 13 | Aug. 22 | Aug. 17
   | [1] | | [1] | | | [1]
" 28 | " 13 | " 18 | " 11 | " 14 | " 24 | " 18
 [1] | [2] | | [2] | | [1] | [2]
" 29 | " 14 | " 19 | " 12 | " 15 | " 25 | " 20
 [2] | | | | [2] |
[Footnote 1: Saturday]
[Footnote 2: Sunday]
Columbus
    |In
                      |In
         |In
              |In
                           |In
                                |In
Brooklyn.|Philadelphia|Baltimore.|Cincinnati.|Louisville|St. |Kansas
   | | | | | |Louis. |City
April 25|April 22 |April 17 |May 20 |May 16 |May 7 |May 11
  | | | | | [1]
" 26 | " 23 | " 18 | " 21 | " 17 | " 8 | " 12
        | | | | [2]
" 27 | " 24 | " 19 | " 22 | " 18 | " 9 | " 13
 [1] | | | [1] |
June 23 |June 19 | " 20 | " 23 | " 19 | " 10 | " 14
 [2] | | [1] | | [2] |
" 24 | " 20 | June 27 | July 10 | July 13 | July 6 | July 3
        | | | [1] | [1] |
" 25 | " 21 | " 28 | " 11 | " 14 | " 7 | " 4
   | | | [2] | [2] |
" 26 | " 22 | " 29 | " 12 | " 15 | " 8 | " 4
   | [1] | [1] | | | |
Sept. 21 | Sept. 28 | Oct. 3 | Aug. 17 | Aug. 22 | Aug. 13 | Aug. 10
 [1] | [1] |
              | [1] | | | [1]
" 22 | " 29 | " 4 | " 18 | " 24 | " 14 | " 11
 [2] | [2] | | [2] | [1] | | [2]
" 24 | " 30 | " 5 | " 20 | " 25 | " 15 | " 12
        | [1] | | [2] | |
```

[Footnote 1: Saturday] [Footnote 2: Sunday]

```
Cincinnati
    |In
         |In
              |In
                   |In
                          |In
                              |In
Brooklyn.|Philadelphia|Baltimore.|Columbus.|Louisville|St.
                                           |Kansas
   | | | Louis. |City.
-----+------
June 13 |May 30 |June 3 |June 8 |May 25 |April 25 |April 29
  | | | [1] | [1] |
" 14 | " 30 | " 4 | " 9 | " 26 | " 26 | " 30
        | | [2] | [2] | |
" 15 |June 1 | " 5 | " 10 | " 27 | " 27 | May 1
 [1] | [1] | | | | [1] |
" 16 | " 2 | " 6 | " 11 | " 28 | " 28 | " 2
 [2] | [2] | | | | [2] |
July 26 |July 23 |Aug. 2 |July 29 |Aug. 7 |June 25 |June 29
  | | | | | [1]
" 27 | " 24 | " 3 | " 30 | " 8 | " 26 | " 30
       | [1] | | | [2]
" 28 | " 25 | " 5 | " 31 | " 9 | " 27 | July 1
 [2] | |
             Sept. 2 | Aug. 30 | Sept. 7 | Sept. 12 | Sept. 17 | Sept. 21 | Sept. 26
  | | [1] | | [1] |
" 2 | " 31 | " 9 | " 14 | " 18 | " 22 | " 28
   | [1] | | [1] | | [2] | [1]
" 4 |Sept. 1 | " 10 | " 15 | " 19 | " 23 | " 29
   | [2] | | [2] | | [2]
[Footnote 1: Saturday]
[Footnote 2: Sunday]
Louisville
  |In
         |In |In
                   |In
                          |In
                                |In
Brooklyn.|Philadelphia|Baltimore.|Columbus.|Cincinnati.|St. |Kansas
   ------
June 8 | June 3 | June 13 | May 30 | May 4 | April 29 | April 25
 [1] | | | [1] |
" \quad 9 \mid " \quad 4 \quad | \quad 14 \quad | \quad 30 \mid " \quad 5 \quad | \quad 30 \mid " \quad 26
        | | [2] | |
" 10 | " 5 | " 15[1]|June 1 | " 6 | May 1 | " 27
        | | [1] | | [1]
   " 11 | " 6 | " 17 | " 2 | Aug. 26 | " 2 | " 28
        | [2] | | | [2]
   - 1
July 30 | Aug. 2 | July 23 | July 26 | " 27 | June 29 | June 26
   1
        | | | | [1] |
" 31 | " 3 | " 24 | " 27 | " 28 | " 30 | " 27
   | [1] | | [1] | | [2] |
Aug 1 | " 4 | " 25 | " 28 | Oct. 3 | July 1 | " 28
         | | [2] | | |
Sept. 12 | Sept. 7 | Aug. 30 | Sept. 3 | " 4 | Sept. 26 | Sept. 21
   | [1] | | | | [1]
" 14 | " 8 | " 31 | " 4 | " 5 | " 28 | " 22
```

[1] | [2] | [1] | | [1] | [1] | [2]

```
" 15 | " 9 | Sept. 2 | " 5 | " 6 | " 29 | " 23
 [2] | | | [2] | [2] |
[Footnote 1: Saturday]
[Footnote 2: Sunday]
St. Louis
    |In |In
              |In |In |In |In
Brooklyn. |Philadelphia|Baltimore.|Columbus.|Cincinnati.|Louisville|Kansas
             | | | |City.
May 30 |June 13 |June 8 |June 3 |April 17 |April 21 |May
  | | [1] | | [2] |
" 30 | " 15 | " 10 | " 4 | " 18 | " 22 | "
  | [1] | | |
                       | | [1]
June 1 | " 16 | " 11 | " 5 | " 19 | " 23 | "
[1] | [2] | | | | [2]
" 2 | " 17 | " 12 | " 6 | " 20 | June 20 | "
 [2] | | | [1] |
Aug. 2 | July 30 | July 26 | July 22 | July 18 | " 22 | Aug.
        | | | [1] |
" 3 | " 31 | " 27 | " 23 | " 20 | " 23 | "
 [1] | | [1] | [1] | [2] |
" 4 |Aug. 1 | " 29 | " 24 | " 21 | " 24 | "
 [2] | | | [2] |
Sept. 7 | Sept. 12 | Sept. 3 | Aug. 30 | Oct. 12 | Oct. 8 | Sept.
             | | [1] |
[1] | |
" 8 | " 14 | " 4 | " 31 | " 13 | " 9 | "
[2] | [1] | | [1] | [2] |
" 10 | " 15 | " 5 | Sept. 1 | " 14 | " 10 | "
    | [2] | | [2] | | |
[Footnote 1: Saturday]
[Footnote 2: Sunday]
Kansas City
             |In
                    |In |In
          |In
                               |In
Brooklyn.|Philadelphia|Baltimore.|Columbus.|Cincinnati.|Louisville.|St.\\
   |Louis.
```

```
June 3 | June 8 | May 30 | June 13 | April 21 | April 17 | May 24
   | [1] |
             | | [2] |
" 4 | " 9 | " 30 | " 14 | " 22 | " 18 | " 25
   | [2] | | | | | [1]
" 5 | " 10 | " 31 | " 15 | " 23 | " 19 | " 26
                       | | [1] |
                             | [2]
" 6 | " 11 | June 1 | " 16 | June 20 | " 20 | " 27
   | | [1] | [2] | | [1] |
July 23 |July 27 |July 30 |Aug. 2 | " 21 |July 18 |Aug. 26
   | [1] | | |
                             " 24 | " 28 | " 31 | " 3 | " 22 | " 20 | " 27
   | [2] | | [1] | [1] | [1] |
" 25 | " 29 | Aug. 1 | " 4 | " 23 | " 21 | " 28
             | [2] | [2] | [2] |
        Aug. 30 | Sept. 2 | Sept. 12 | Sept. 7 | Oct. 8 | Oct. 12 | Oct. 3
   | | [1] | | [1] |
" 31 | " 3 | " 13 | " 8 | " 9 | " 13 | " 5
        | | [2] | | [2] | [1]
Sept. 1 | " 4 | " 14 | " 9 | " 10 | " 14 | " 6
 [2] | | [1] | | | [2]
```

[Footnote 1: Saturday]

[Footnote 2: Sunday]

\* \* \* \* \*

READY APRIL 10TH.

Spalding's Minor League Guide for 1889

--AND--

College and Amateur Club Annual.

--CONTAINING--

The Statistics of the Championship Contests of the Season of 1888

--OF THE--

INTERNATIONAL ASSOCIATION, CENTRAL LEAGUE, WESTERN ASSOCIATION, TRI-STATE LEAGUE, SOUTHERN AND TEXAS LEAGUES, NEW ENGLAND LEAGUE, CALIFORNIA LEAGUE, etc.

--ALSO--

THE OFFICIAL AVERAGES

-OF THE--

AMERICAN COLLEGE LEAGUE, THE INTER-COLLEGIATE ASSOCIATION, MAINE COLLEGE LEAGUE, NEW YORK STATE LEAGUE, AMATEUR LEAGUE, CHICAGO AMATEUR LEAGUE

--TOGETHER WITH--

The Revised National Agreement for 1889 and the New National Code of Playing Rules, Schedules, etc.

PRICE 10 CENTS.

PUBLISHERS:

A. G. SPALDING & BROS.

CHICAGO .----NEW YORK.

\* \* \* \* \*

A TOUR OF THE WORLD,

as made by

SPALDING'S AMERICAN BASE BALL TEAMS.

A Complete and Interesting History of the Great Trip of the

CHICAGO AND ALL AMERICAN BASE BALL TEAMS,

From CHICAGO to SAN FRANCISCO, to the SANDWICH ISLANDS, to NEW ZEALAND, to the AUSTRALIAN COLONIES, to CEYLON, INDIA, EGYPT, THE HOLY LAND, and the great Cities of EUROPE, is being compiled by

HARRY PALMER.

The Official Scorer of the Tour, and will be placed in the hands of the publishers immediately upon the return of the party to America.

The volume will consist of from 400 to 450 pages, and will be profusely illustrated.

Seldom, if ever, has the tour of the Globe been made by so large a party of Americans. The public and private receptions tendered them at every point have been most brilliant in character, and the trip has abounded with humorous and interesting incidents, which every American, whether or not he be a lover of the national game, will enjoy.

The first edition of the book will be limited. Orders for the same will be placed on file, and the book sent by express to any address C. O. D., charges prepaid, and with the privilege of examination.

PRICE:

CLOTH, \$3.50 MOROCCO, 5.00

ADDRESS ALL ORDERS TO

HARRY PALMER, Care Evening Journal, CHICAGO, ILL.

\* \* \* \* \*

FROM CHICAGO, EAST AND SOUTH take the PENNSYLVANIA LINES, PITTSBURGH, FT. WAYNE AND CHICAGO RAILWAY,

(Fort Wayne Route.)

to Pittsburgh, Baltimore, Philadelphia, Harrisburgh, Washington, New York, And All Eastern Points,

and the

CHICAGO, ST. LOUIS & PITTSBURGH R.R. (Pan Handle Route,)

to

Columbus, Cincinnati, Indianapolis, Louisville, And All Points South, and Pittsburgh, and All Points East.

JAS. McCREA, Gen'l Manager, E. A. FORD, Gen'l Pass. Agt., Pittsburgh, PA.

C. W. ADAMS, Ass't Gen. Pass. Agt., Chicago, ILL.

\* \* \* \* \*

MICHIGAN CENTRAL

"The Niagara Falls Route."

[Illustration: SOLID VESTIBULED TRAINS]

Solid vestibuled trains run over the Michigan Central, "The Niagara Falls Route." between Chicago and Buffalo. These trains are not only equipped with the finest Wagner Palace Sleeping-Cars, but are made thoroughly complete by having Vestibuled Dining, Smoking, First-Class and Baggage Cars, and although constituting the famous "Limited" of the Michigan Central, carry all classes of passengers without extra charge. These trains carry through vestibuled Sleeping Cars between Chicago and New York, via New York Central & Hudson River Railroad, and between Chicago and Boston, via New York Central and Boston & Albany Railroads. The eastbound "Limited" also carries a through Sleeper, Chicago & Toronto (via Canadian Pacific), where connection is made with Parlor Car for Montreal. Accommodations secured at the Michigan Central Ticket Offices, No. 67 Clark Street, corner Randolph, and Depot, foot of Lake Street, Chicago.

ASHLAND M.LS. & W.RY. ROUTE

The Milwaukee, Lake Shore and Western Railway.

THROUGH PALACE SLEEPING AND PARLOR CAR LINE

-BETWEEN-

CHICAGO and MILWAUKEE, and APPLETON, WAUSAU, and ASHLAND, the GOGEBIC, PENOKEE and MONTREAL IRON and MINERAL RANGES, HURLEY, IRONWOOD, BESSEMER and WAKEFIELD.

THE DIRECT LIKE TO DULUTH,

And the Manufacturing Centers and Lumbering Districts of Central and Northern Wisconsin, SHEBOYGAN, MANITOWOC, KAUKAUNA, APPLETON and WAUSAU. Special Inducements and Facilities offered for the Location of Manufacturing Establishments. Close Connections at Ashland and Duluth for Northern Pacific and Pacific Coast Points.

\* \* \* \* \*

#### SPORTSMEN:

The best Fishing and Hunting in the Northwest is reached by the ASHLAND ROUTE, and Excursion Tickets are sold at reduced rates during proper seasons.

For MUSCALLONGE, BASS, PIKE, and other varieties, go to the Eagle Waters, Twin Lakes, and Lake St. Germain, Tomahawk and Pelican Lakes, and all headquarters of the Wisconsin River.

For BROOK TROUT, go to Watersmeet, Great Trout Brook, the Brule, the Ontonagon, and Lake Gogebic.

For BLACK BASS, go to Lake Gogebic, the best Bass Fishing in the country.

For MACKINAW TROUT, LANDLOCKED SALMON, go to Island Lake, Black Oak Lake, Trout Lake.

Send to the General Passenger and Ticket Agent for Descriptive and Illustrated Publications, Maps, Folders, Game Laws, Time Cards and General Information.

C.L. RYDER, General Agent., 114 Clark St., Chicago.

ERNEST VLIET, Gen'l Pass. & Tkt. Agt., Milwaukee, Wis.

\* \* \* \* \*

Chicago and North-Western Railway.

OVER 7,000 MILES

Of steel track in Illinois, Iowa, Wisconsin, Michigan, Minnesota,

Nebraska, Dakota and Wyoming, penetrates the Agricultural, Mining and Commercial Centres of the WEST and NORTHWEST

The Unrivaled Equipment of the Line embraces Sumptuous Dining Cars, New Wagner and Pullman Sleepers, Superb day Coaches and FAST VESTIBULED TRAINS

Running direct between Chicago, St, Paul and Minneapolis, Council Bluffs and Omaha, connecting for Portland, Denver, San Francisco and all Pacific Coast Points.

ONLY LINE TO THE BLACK HILLS

For Tickets, Rates, Maps, Time Tables and full information, apply to any Ticket Agent or address the Gen'l Passenger Agent, Chicago, III.

J. M. WHITMAN, General Manager.

H. C. WICKER, Traffic Manager.

E. P. WILSON, Gen'l Pass. Agt.

OFFICES:

MINNEAPOLIS OFFICE--13 Nicollet House, and C., St. P. M. & O. Depot.

ST. PAUL TICKET OFFICES--159 East Third St., Western Ave. Station, Palmer House, Grand Pacific Hotel, Wells Street Depot.

DENVER OFFICE--8 Windsor Hotel Block.

COUNCIL BLUFFS TICKET OFFICES--421 Broadway, at Union Pacific Depot, and C. & N. W. Railway Depot.

OMAHA TICKET OFFICES--1401 Farnam St., and U. P. Depot.

MILWAUKEE TICKET OFFICE--102 Wisconsin St.

DULUTH, MINN .-- 112 West Superior St.

PURCHASE YOUR TICKETS

VIA THE

Burlington Route C.B.& Q.R.R.

FROM CHICAGO, PEORIA OR ST. LOUIS TO ST. PAUL AND MINNEAPOLIS, CONNECTING AT MINNEAPOLIS AND ST. PAUL FOR ALL POINTS NORTHWEST. TO COUNCIL BLUFFS

AND INTERMEDIATE POINTS IN IOWA, OR TO OMAHA IT IS THE POPULAR LINE. TO CHEYENNE IT HAS A DIRECT THROUGH LINE. TO ST. JOSEPH AND TO ATCHISON OR KANSAS CITY IT IS THE DIRECT LINE. TO DENVER

IT RUNS THREE DAILY THROUGH TRAINS FROM CHICAGO, TWO FROM PEORIA, AND ONE FROM ST. LOUIS.

\* \* \* \* \*

Tickets via the Burlington Route can be obtained of any coupon Ticket Agent of connecting lines.

P. S. EUSTIS.

Gen. Passenger & Ticket Agent, Chicago.

THE CHICAGO AND ALTON R.R. IS THE ONLY LINE RUNNING PULLMAN VESTIBULED TRAINS

--TO--

KANSAS CITY AND ST. LOUIS.

\* \* \* \* \*

Palace Reclining Chair Cars and Ladies' Palace Day Cars Free of Extra Charge.

Pullman Palace Buffet Sleeping Cars, Pullman Palace Compartment Buffet Sleeping Cars, Palace Dining Cars, and Smoking Cars.

For Tickets and all information call on or address

R. SOMERVILLE,

City Passenger and Ticket Agent, 195 SOUTH CLARK STREET,--CHICAGO, ILL.

GRAND UNION PASSENGER DEPOT,

Canal Street, between Adams and Madison Streets

CHICAGO, MILWAUKEE & ST. PAUL R'Y.

Electric Lighted Vestibuled Trains to St. Paul and Minneapolis.

Finest Dining Cars in the World.

Through Sleeping Cars to Denver.

The route of the first "Golden Gate Special"

Excursion Tickets to Colorado.

Excursion Tickets to California.

Everything First-Class.

First Class people patronize First-Class Lines.

Ticket Agents everywhere sell Tickets over the Chicago, Milwaukee & St.

Paul Railway.

\* \* \* \* \*

SEASON OF 1889.
BASE BALL POSTERS,
WINDOW HANGERS,
Colored Score Cards,

Again Adopted by

The National Leape and All Principal Associations.

Inclose 25 Cents in Stamps for Sample Set of Twenty-Four Designs.

JOHN B. SAGE, -- Buffalo, N. Y.

The Pullman Buffet Sleeping Car Line

--between--

THE WINTER CITIES OF THE SOUTH

--and---

THE NORTHWESTERN SUMMER RESORTS,

THE MONON ROUTE GIVES

CHOICE OF 21 INTERESTING TOURIST LINES

VIA

Chicago or Michigan City to Cincinnati, Indianapolis, Louisville Burgin, and the South.

For further information and descriptive pamphlets of Fishing and Hunting Resorts, etc., address

E. 0. McCORMICK, Gen'l Passenger Agent.

186 Dearborn St., Chicago, III.

\* \* \* \* \* \*

THE SPORTING TIMES

A JOURNAL DEVOTED TO

BASEBALL, THE TURF, AND ALL MANLY SPORTS.

PUBLISHED EVERY SUNDAY BY THE

SPORTING TIMES PUBLISHING CO., P.O. BOX 611,

No. 73 Park Row, New York.

IT COVEKS THE ENTIRE COUNTRY.

DeWITT RAY, Editor and Manager.

TERMS:

SUBSCRIPTION, ONE YEAR \$2.00 SUBSCRIPTION, SIX MONTHS 1.00

ALWAYS IN ADVANCE.

**ADVERTISING RATES:** 

OUTSIDE PAGE, 20 CENTS A LINE EACH INSERTION.
INSIDE PAGES, 15 CENTS A LINE EACH INSERTION.
READING NOTICES, 50 CENTS A LINE EACH INSERTION

**DISCOUNTS:** 

Advertisements running 6 months 15 per cent.

Advertisements running 12 months 25 per cent.

The Guaranteed Circulation of THE SPORTING TIMES is

35,000 COPIES EVERY ISSUE.

THE REPRESENTATIVE B. B. PAPER OF AMERICA

THE SPORTING LIFE

Recognized by all Organizations, all Players, and the entire Base Ball loving public as the BEST BASE BALL JOURNAL PUBLISHED.

It chronicles all sporting events. Nothing escapes it, and it leads in news gathering. It has the best corps of editors and correspondents ever organized, and contains more reading matter than any similar paper in the world.

Has a larger sworn and proved circulation than any other sporting or base ball paper, or indeed, any number of similar papers combined, in the country, if not in the world.

The only sporting paper in America which has all the mechanical work performed under its own roof, and which is printed on its own Web Perfecting Press, with a capacity of 15,000 printed, cut and folded complete, papers per hour.

To read It Once Is to Swear by It Forever.

-PUBLISHED BY-

# SPORTING LIFE PUBLISHING COMPANY,

34 SOUTH THIRD ST.,
P. O. Box 948, Philadelphia, Pa.
F. C. RICHTER, Editor,
SUBSCRIPTION TERMS:

IN ADVANCE.

ONE YEAR \$ 2.25 SIX MONTHS 1.25 THREE MONTHS .65 SINGLE COPIES .05

For sale by all Newsdealers in the United States and Canada.

Sample Copies Free. Send for one.

\* \* \* \* \*

THE INTER OCEAN

IS PUBLISHED

**EVERY DAY IN THE YEAR** 

--AND--

HOLDS THE FIRST PLACE IN PUBLIC FAVOR.

The Sporting Hews and Dramatic Departments of the INTER OCEAN are the Ablest and Most Complete of any paper in Chicago.

THE SUNDAY INTER OCEAN

IS THE

Best Literary Publication in America.

The Daily Inter Ocean, per Year, \$8.00 The Sunday Inter Ocean, Per Year, 2.00

**ADDRESS** 

THE INTER OCEAN,

**CHICAGO** 

The Inter Ocean gives a Prize of \$100 to the person or persons guessing the correct standing of the League Clubs at the end of the season. For blanks apply to the Inter Ocean.

\* \* \* \* \* \*

THE CHICAGO TRIBUNE.

THE WESTERN SPORTING AUTHORITY.

THE SUNDAY EDITION OF THE CHICAGO TRIBUNE and the DAILY EDITION throughout the playing season of 1889, will be found, as heretofore, indispensable to those who desire accurate, reliable and comprehensive base ball records and reports.

Every club and club-room should keep THE SUNDAY TRIBUNE on file.

THE TURF DEPARTMENT

Of THE TRIBUNE is universally admitted to be without an equal, and during 1889 it will be still further improved. Special telegraphic reports of the principal running and trotting meetings will be furnished, and particular attention be given to the performances of the American horses in England.

In other departments of sport THE TRIBUNE will maintain the superiorly it has so long enjoyed.

SUNDAY EDITION, 24 Pages, per year, \$2.00 DAILY TRIBUNE, including Sunday, 8.00

Address

THE TRIBUNE,

CHICAGO, ILL.

\* \* \* \* \*

TREMONT HOUSE,

CHICAGO.

The Proprietors of the Tremont would respectfully solicit the patronage of the League and other traveling Base Ball Clubs, for the season of 1889. We offer a special rate of

\$2.50 Per Day,

And refer to all the League Clubs who have made their home with us, also to Messrs. A. G. Spalding & Bros., 108 Madison St.

JOHN A. RICE & CO.

M. VAN S. RICE, Manager

\* \* \* \* \*

[Illustration: Celebrate Spalding's Baseballs]

Each of following styles are put up in separate box, and sealed.

To Clubs.

Each. Per doz.

No. 1. SPALDING'S LEAGUE BALL, as adopted by the National League; the finest ball made \$1.50 \$15.00

No. 1A. SPALDING'S ASSOCIATION BALL 1.25 13.00

No. 1B SPALDING'S BOY'S LEAGUE BALL, a first class ball for boys, made like our League Ball 1.00 11.00

No. 2. SPALDING'S PROFESSIONAL DEAD BALL, white. The best dead ball ever made 1.00 11.00

No. 3. SPALDING'S AMATEUR DEAD BALL, white. Especially adapted for school nines, and for practice .75 8.50

No. 3R. SPALDING'S AMATEUR DEAD BALL, red .75 8.50

No. XX SPALDING'S AMATEUR LIVELY BALL, white. A firstclass lively ball .75 8.50

All above balls are fully warranted.

# FINE HORSEHIDE COVER 50-CENT BALLS.

No. 5. SPALDING'S KING OF THE DIAMOND, white. Horsehide cover, regulation size 50 5.00

No. 5B. SPALDING'S BOY'S PROFESSIONAL BALL, white Horsehide cover, junior size ball .50 5.00

## HORSEHIDE COYER 25-CENT BILLS.

No. 7. SPALDING'S BOY'S FAVORITE. Regulation size and weight. Horsehide cover .25 2.75

No. 7B. SPALDING'S LEAGUE JUNIOR. Horsehide cover, junior size .25 2.75

# REGULATION SIZE 20-CENT BALLS.

No. 8. SPALDING'S EUREKA BALL, white. Regulation size and weight .20 2.00

No. 9. SPALDING'S RATTLER BALL, white. Nearly regulation size .10 1.00

No. 9B. SPALDING'S BOY'S DEAD. An 8-inch ball for boys .10 1.00

# THE BOSS JUVENILE 5-CENT BALL.

No. 10. SPALDING'S BOSS BALL, large size, 5 cent ball, best in the market 50 .50

If you cannot obtain these balls of your local dealer send the price for sample ball and we will mail free of all charges.

# SPALDING'S TRADE-MARKED BATS.

Spalding's Trade-Marked bats were first introduced in 1877, and they have gradually grown in popularity until now they are used almost exclusively by all prominent professional and amateur players.

The demand for different styles and lengths of bats has changed as the batting and pitching rules have changed. Our models have changed so from year to year that bats of the present are very different from those of a few years since. We have adopted an entirely new set of models for 1889, and each crate of our trade-marked bats has four different models and as many different lengths.

All timber used in these bats is allowed to season from one to two years before being turned, and the result is we are enabled to make much lighter and stronger bats than when timber is hastily "kiln-dried," as done by all manufacturers of cheap goods.

Bach bat is turned by hand, and when found to answer all the requirements as to shape, size, weight and soundness, the trade-mark is stained on each bat to insure its genuineness. Each and every one of our trade marked bats, after it is completed, is carefully weighed, and the weight in ounces stamped under the trade-mark.

The success and popularity of these bats, which is due to the great care taken in their manufacture, has brought out many cheap imitations, and we would caution the trade to see that the Spalding trade-mark is stamped on each bat. The special attention of professional players is called to our new "Wagon Tongue Brand" No. 3-0 Bat.

PRICES.

To Clubs
Each. Per

No. 3-0. SPALDING'S SPECIAL BLACK END "WAGON TONGUE" BAT.

This is a new special quality Bat, selected and manufactured with more care than any bat made.

Nothing but the very best clear second growth thoroughly seasoned ash is used. The bats are turned to special models as used by the leading League batters. \_Oriental Finish\_, which is very durable, and gives a pleasant firm hold for the hands. Each bat carefully weighed, and trademarked, and inclosed in a strong paper bag \$1.00 10.00

No. 2-0. SPALDING'S SPECIAL BLACK BAND LEAGUE BAT, made out of the choicest selected second growth white ash.

Each bat is carefully weighed and the weight in ounces stamped under the Trade-mark; they are lathe polished and finished in the highest possible manner, and we guarantee it to be superior to any bat made by other manufacturers.

Granulated handle, incased in a strong paper bag. .75 7.50

No. 0.- SPALDING'S BLACK BAND LEAGUE BAT, made from selected straight grained white ash; highly polished. Each bat incased in strong paper bag; and the weight stamped under trade-mark. .50 5.50

No. 1. SPALDING'S TRADE-MARKED ASH BAT, made on four different models; finished with three coats of

best shellac, and lathe polished. Each bat has the weight stamped under Trade-mark. .25 3.00

## SPALDING'S LIGHTWOOD BATS.

We wish to call the attention of the trade to the elegant manner in which we are finishing our lightwood bats; we have entirely changed the style and finish of these bats in a way that is sure to win the approval of players.

To Clubs
Each. Per
doz.

No. 3. SPALDING'S BLACK BAND BASSWOOD BAT, is made from selected timber. Each bat has weight stamped under Trademark, and is finished in elegant manner; incased in strong paper bag. \$.30 \$ 3.00

No. 4. SPALDING'S BLACK BAND WILLOW BAT, highly finished.
Each bat has weight stamped under Trade-mark, and
is guaranteed to be the best light wood bat made;
incased in strong paper bag. .50 5.50

#### SPALDING'S TRADE-MARKED BOYS' BATS.

The demand among the younger generation for a Trade-marked Spalding bat has been so great that we have taken great pains in getting out a line of bats for the boys as near as possible like the men's in shape, quality and general appearance.

To Clubs

Each. Per

doz.

No. 0B. SPALDING'S BLACK BAND TRADE-MARKED BOY'S ASH BAT.

This bat is highly finished, made from selected timber, and finished in same manner as our No. 00 bat stamped weight; incased in paper bag, 30-34 inches. \$ .30 \$ 3.00

No. 3B. SPALDING'S TRADE-MARKED BOYS' BASSWOOD BAT, made after same models as our No. 3 bat, only proportionately smaller; nicely finished; 28 to 32 inches. .25 2.50

# SPALDING'S TRADE-MARKED FANCY BATS.

Owing to large demand for fancy bats, three years ago we placed on the market our line of Trade-marked Fancy bats, which are superior in every way to any line of fancy bats ever offered to the trade.

To Clubs Each. Per doz.

No. AA. SPALDING'S TRADE-MARKED FANCY ASH BAT, mahogany finish, with white band Trade-mark; granulated handle; stamped weight; incased in strong paper bag. \$ .75 \$ 7.50

No. BB. SPALDING'S TRADE-MARKED FANCY BASSWOOD BAT, same finish as the above. .75 7.50

#### POLISHED, STAINED AND PLAIN BATS.

# Each. Per

doz.

No. 21.	POLISHED ASH BATS, for men.		\$	.25 \$	2.50		
No. 24.	POLISHED AMERICAN WILLOW	BAT	S, for mer	1	.25	2.50	
No. 5O.	ROSEWOOD FINISH MEN'S BAT	<sup>-</sup> S, 0	Gilt Band		.35	3.00	
No. 50 I	B. ROSEWOOD FINISH BOYS' BA	TS,	Gilt Band		.20	2.00	
No. 53.	POLISHED MAPLE, Colored Band	l, Yo	ouths, 30-3	2 inch.	.10	1.20	
No. 56. STAINED AND POLISHED MAPLE, Black Handle, Youths'							
30	)-32 inch.	.10	1.20				
No. 54.	BOYS' MAPLE, Colored Band, 26-	-28 i	nch.	.05	.60		

If you cannot obtain these bats from your local dealer send your order direct to us.

# SPALDING'S TRADE-MARKED CATCHERS' MASK.

The suit for infringement on Catchers' Masks brought against us by F. W. Thayer of Boston was, after a two years' litigation, decided against us in the U. S. District Court, and in settlement for back damages we arranged to protect all of our customers.

Ball players and dealers in Base Ball Goods are cautioned against buying any Catchers' Masks unless made under license from Thayer, and plainly stamped "Manufactured under Thayer's Patent."

At present it would be considered unsafe and even dangerous for a catcher to face the swift underhand throwing of the present day unless protected by a reliable mask. The increased demand for these goods has brought manufacturers into the field who, having no reputation to sustain, have vied with each other to see how \_cheaply\_ they could make a so-called mask, and in consequence have ignored the essential qualification, \_strength\_. A cheaply made, inferior quality of mask is much worse than no protection at all, for a broken wire, or one that will not stand the force of the ball without caving in, is liable to disfigure a player for life. Our trade-marked masks are made of the very best hard wire, plated to prevent rusting, and well trimmed, and every one is a thorough face protector. We make them in four grades, as described below:

Beware of counterfeits. \_None genuine without our trade-mark stamped on each mask.\_

[Illustration: No. 3-0 Mask.]

[Illustration: No. 2-0 Mask.]

#### No. 3-0. SPALDING'S NEW PATENTED NECK-PROTECTING MASK.

This mask has a peculiar shaped extension at the bottom which affords the same protection to the neck as the mask does to the face. It does not interfere in the slightest degree with the free movement of the head, and is the only mask made which affords perfect protection to a catcher. The entire mask is constructed of the best hardened wire, extra heavy padded with goat hair, and the padding faced with the best imported dogskin, which is impervious to perspiration, and always soft and pliable, each. \$4.00

- No. 2-0. SPALDING'S SPECIAL LEAGUE MASK, used by all leading professional catchers, extra heavy wire, well padded with goat hair, and the padding faced with the best imported dogskin, which is impervious to perspiration, and retains its pliability and softness \$3.50
- No. 1-0. SPALDING'S REGULATION LEAGUE MASK, made of heavy wire, well padded and faced with horsehide, warranted first-class in every respect. \$3.00
- No. 1. SPALDING'S BOYS' LEAGUE MASK, made of heavy wire, equally as heavy in proportion to size as the No.
  2-0 mask. It is made to fit a boy's face, and gives the same protection as the League Mask.
  2.50

# AMATEUR MASKS.

[Illustration: Amateur Mask.]

To meet the demand for good masks at a low price, we have manufactured a line of amateur masks, which is superior to any mask in the market at the same price. We do not guarantee these masks and believe that our Trade-Marked Masks are worth more than the difference in price.

No. A. AMATEUR MASK, made the same size and general style as the League Mask, but with lighter wire, and faced with leather. (We guarantee this mask to be superior to so-called League or professional masks sold by other manufacturers.)

\$1.75

No. B. BOYS' AMATEUR MASK, similar to No. A Mask, only made smaller to fit a boy's face. 1.50

Any of the above masks mailed post-paid on receipt of price.

SPALDING'S PATENT CELLULOID UMPIRE INDICATOR,

[Illustration: ]

As shown in the above cut, is intended for the use of BASE BALL UMPIRES and SCORERS to keep tally of the number of Strikes and Balls that may be called. The illustration, which represents the exact size of the Indicator, gives a good idea of its construction and mode of handling. It can be easily operated by the thumb or finger while held in the palm of the hand. It has been highly recommended by all League and Association umpires who have seen it.

Price, each 50c

By mail postpaid on receipt of price.

CATCHERS' GLOVES.

Spalding's Trade-Marked Catchers' Gloves.

After considerable expense and many experiments we have finally perfected a Catcher's Glove that meets with general favor from professional catchers.

The old style of open backed gloves introduced by us several years ago is still adhered to, but the quality of material and workmanship has been materially improved, until now we are justified in claiming the best line of catchers' gloves in the market. These gloves do not interfere with throwing, can be easily put on and taken off, and no player subject to sore hands should be without a pair. Our new patent seamless palm glove is admittedly the finest glove ever made, and is used by all professional catchers. We make them in ten different grades, as follows:

Price of Full Left-Hand Gloves.

No. 3-0. Spalding's Special League Catchers' Gloves. Patented, both gloves without seams in palm. Full left-hand back stop glove, made of heaviest Indian-tanned or drab buckskin, the very best that can be produced. The full left-hand glove is extra padded and sole leather finger tips to prevent the low curve balls from breaking or otherwise injuring the fingers. The right-hand glove is made with open back and fingerless, thoroughly padded. We especially recommend this glove for catchers. Each pair packed in separate box.

\$5.00

No. 4-0. Spalding's Special League Catchers' or Fielders' Gloves, full left-hand soft-tips, lined, drab color buckskin.

\$5.00

No. 2-0. Spalding's League Regulation Catchers' Gloves full lefthand, with tips, good quality buckskin, same style of gloves as 3-0, not quite so heavy. No. 3.A. Full Left-Hand "Spring Buck" with sole leather tips. \$3.00

No. A. Full left-hand buckskin without tips.

\$2.50

No. AA. Full left-hand oiled tan sheepskin, without tips.

\$1.25

# **IRWIN'S GLOVES**

#### WE HAVE BEEN MADE SOLE AGENTS FOR THESE GLOVES.

No. 25. Irwin's Celebrated Catchers' Gloves \$5.00

No. 25A. " " Infielder's " 3.50

# INFIELDERS' GLOVES.

No. XX. Spalding's Drab Buck Infielders' Gloves 2.50

No. X. " White " " 2.00

#### BASE BALL FINGERLESS GLOVES OPEN BACK

[Illustration: No. 1-0 Glove.]

No. 1-0. Spalding's League Cat'hrs Gloves made of extra heavy Indian-tanned buck, and carefully selected with special reference to the hard service required of them, open back, both hands fingerless, well padded, and fully warranted.

We especially recommend this glove for catchers 2.50

No. 1 Spalding's Professional Gloves, made of Indian-tanned buckskin, open back, well padded, but not quite as heavy as the No. 0 2.00

[Illustration: Nos. E. and F.]

No. B. Spalding's Amateur Gloves, made of buckskin, open back, well padded and adapted for amateur players,1.50

No. C. Spalding's Practice Gloves, made of buckskin, open back, well padded 1.00

No. D. Open back, a good glove at the price, made of light material. .75

No. E. Boy's size, cheap open back glove. .50

No. F. Youth's size, cheap open back glove. .25

Any of the above Gloves mailed postpaid on receipt of price. In ordering, please give size of ordinary dress glove usually worn.

## SPALDING'S SPECIAL HAND MADE KANGAROO BALL SHOE. IMPROVED FOR 1889.

No. 2-0 ... Price, \$7.00.

We now have on the third floor of our New York store a thoroughly equipped Shoe Factory for the manufacture of fine Base Ball and Athletic

Shoes. This department of our business is under the immediate charge and supervision of Wm. Dowling, who for several years past has enjoyed the reputation of being the leading maker of Athletic Shoes in New York. We employ in this department the most skilful workmen, and use only the very best material, and are prepared to take special orders and make a special last for professional players.

The special attention of Ball players is called to our new genuine KANGAROO BASE BALL SHOE.

The above cut represents this Shoe, which is made from selected genuine Kangaroo skin, all hand sewed, slipper heel, cut low in front, and wide, so they can be laced tight or loose as the player likes.

Each pair is provided with porpoise laces, and the whole Shoe made with reference to comfort and the hard usage required of it.

Our new Hand Forged Shoe Plates--for toe and heel--will be riveted on when required, without additional expense.

# HOW TO MEASURE.

MEASUREMENT BLANKS will be furnished on application, or a player can take a piece of manilla paper of sufficient size, and by following the directions herein given, can take his own measure.

Place the foot flat on the paper, and with a pencil draw around the foot close to it. Then take other measurements as shown in the cut.

# LEFT FOOT.

ANKLE INCHES.

HEEL "
INSTEP "
BALL "

Ball Players will bear in mind that we make a special last for each man, which will be kept for future use. Satisfaction both as to fit and quality of shoe guaranteed.

# SPALDING'S

Trade-Marked Base Ball Shoes.

# SPALDING'S SPECIAL LEAGUE SHOE.

# Per pair.

No. 0. Spalding's Special League Shoe. Used by League Players.

Made of choicest selected Calf, skin, with natural side
out. Hand Sewed and Warranted, superior to any Shoe on
the market except our No. 20 Shoe
\$6.00

[Illustration: No. 0.]

No. 1. Spalding's Special Canvas Base Ball Shoe. Hand made, the finest Canvas Shoe made 5.00

[Illustration: No. 1]

AMATEUR, OR PRACTICE SHOE.

No. 3 Amateur, or Practice Shoe. Good quality, canvas strap over ball \$2.00

[Illustration: No. 3]

AMATEUR BASE BALL SHOE FOR BOYS.

No. 3X. Amateur Base Ball Shoe. Second quality canvas \$1.50
No. 5. Third quality canvas Shoe 1.00

OXFORD TIE BASE BALL SHOE

No. 4. Oxford Tie Base Ball Shoe, Low cut, canvas \$2.00

SPALDING'S SHOE PLATES.

We have experienced more difficulty in the manufacture of a Shoe Plate than any other article that goes to make up a ball player's outfit, but at last we are prepared to offer something that will give the player satisfactory service.

- No. 3-0. Spalding's Extra Special Hand Forged Steel Plates, polished and plated, per pair, \$0.75
- No. 2-0. Spalding's Hand Forged Steel Heel Plates, per pair, .50
- No. 0. Spalding's Tempered Steel Shoe Plate, made of imported steel, and warranted not to bend or break; put up with screws.
- No. 1. Professional Steel Shoe Plate, similar in shape per and style to the No. 0 Plate, put up with screws pair .25
- No. 2. Amateur Steel Shoe Plate, put up with screws per pair .15

# PITCHER'S TOE PLATE.

Made of heavy brass, to be worn on the toe of the right shoe. A thorough protection to the shoe, and a valuable assistant in pitching. All professionals use them.

Each .50c.

Any of above plates sent post-paid on receipt of price.

SPALDING'S BASE BALL STOCKINGS.

Per doz.

No. 2-0. Spalding's New Linen Sole Base Ball Stockings. \$15.00

No. 1-0. Spalding's New Linen Sole, Bicycle or Tennis Stockings. 13.20

Special. League Regulation, made of the finest worsted yarn. The following colors can be obtained: White, Light Blue,

Navy Blue, Scarlet, Gray, Green, Old Gold, Brown. 18.00

No 1. Fine Quality Woolen Stockings, Scarlet, Blue or Brown. 12.00

No. 2. Good Quality Woolen Stockings, Scarlet, Blue or Brown. 9.00

No. 3. Second Quality Woolen Stockings, Scarlet or Blue 6.00

No. 4. Cotton 3.50

No. 5. " 2.50

Sample pair mailed on receipt of price.

BAT BAGS.

No. 0. LEAGUE CLUB BAT BAG, made of sole leather, name on side, to hold 11/2 dozen bats each, \$15.00

No. 1. CANVAS BAT BAG, heavy waterproof canvas, leather ends, to hold a dozen bats each, \$5.00

No. 2. CANVAS BAT BAG, heavy waterproof canvas, leather end, to hold 1 dozen bats each, \$4.00

No. 01. INDIVIDUAL LEATHER BAT BAG, for 2 bats, Spalding's design, used by the players of the Chicago Club, each, \$ 4.00

No. 02. INDIVIDUAL CANVAS BAT BAG, heavy water proof canvas, leather cap at both ends. each, 1.50

No. 03. INDIVIDUAL CANVAS BAT BAG, heavy canvas, leather cap at one end. each, 1.00

\* \* \* \* \*

# BASES.

No. 0. League Club Bases, made of extra canvas, stuffed and quilted complete, with straps and spikes, without home plate.

Per set of three \$7.50

No. 1. Canvas Bases, with straps and spikes, without home Plate 5.00

No. 2. Cheap Canvas Bases, with straps and spikes, complete, without home plate. 5.00

Rubber Home Plate. each 7.50 Marble Home Plate. " 3.00

BASE BALL UNIFORMS.

We offer our regular line of Flannel Uniforms, and in addition offer a new style of heavy knit suits, such as was first worn by Chicago Club during 1887-1888. They are well adapted for warm weather, and are very neat and elastic. We make in one quality only; any color.

# NO. 2-0 KNIT BASE BALL UNIFORM.

Consisting of--

No. 2-0. Knit Shirt, with collar, and with name on breast. \$5.00

" 2-0. Knit Pants, very strongly reinforced 4.50
Special quality Stockings 1.50
No. 0. Cap 1.00
Special quality Belt .50
Necktie to match trimmings. ---Complete without shoes \$12.50

#### NO. O UNIFORM.

#### NO. O. BEST QUALITY LEAGUE OR ASSOCIATION CLUB UNIFORM.

The flannel used in this uniform is manufactured exclusively for us, and which we have used for the past six years. For the durability of the material and superiority of the styles and workmanship, we refer to all clubs who have used our uniforms. We have made uniforms for the following leading clubs in

THE LEAGUE--NEW YORK, CHICAGO, BOSTON, DETROIT, WASHINGTON, INDIANAPOLIS, PITTSBURGH.

THE ASSOCIATION--ST. Louis, BROOKLYN, CINCINNATI, METROPOLITAN, LOUISVILLE, CLEVELAND.

And for the majority of the clubs of the N. E. League, International League, Southern League, Western League, N. W. League and others. We have fifteen different styles or colors. Send for sample card.

No. 0. Quality Shirts, any style Each, \$5.00

" 0. " Pants, " " 4.50

Special " Stockings " 1.50

No. 0. " Caps " 1.00

Special " Belt " .50

Necktie to match trimmings. ----

Uniform complete without shoes \$12.50

Extra for Padded pants Each pair, 1.50

## NO. 1 UNIFORM.

NO. 1 UNIFORM. The flannel used in this uniform is the same quality as the No. 0 grade, but lighter in weight. We have fifteen styles and colors, as follows: No. 16, White; No. 17, Yale Gray; No. 18, Drab, mixed; No. 19,

Shaker Gray; No. 20, Steel, mixed; No. 21, Navy Blue; No. 22, Dark Brown; No. 23, Maroon; No. 24, Royal Blue; No. 25, Old Gold, No. 26, Scarlet; No. 17, Green; No. 28, Light Brown; No. 29, Dark Gray; No. 30, Light Gray.

## PRICE.

No. 1. Quality Shirts, any style Each, \$4.00

" 1. " Pants, " " 3.75
" 1. " Stockings " 1.00
" 1st " Caps " .75
" 0 or 2 " Belt " .50

Necktie to match trimmings. --

Uniform complete without shoes \$10.00

Extra for Padded pants Each pair, 1.50

#### NO. 2 UNIFORM.

NO. 2 UNIFORM. Made of 4-1/2 oz. twilled flannel, in the following colors: No. 31, White; No. 32, Yale Gray; No. 33. Shaker Gray; No. 34 Steel, mixed; No. 35, Navy Blue.

#### PRICE.

No. 2. Quality Shirts, any style Each, \$3.00

" 2. " Pants, " " " 1.75
" 2. " Stockings " .75
" 2d " Caps " .60
" 1 or 3 " Belt " .40

Necktie to match trimmings. ---Uniform complete without shoes \$7.50

Extra for Padded pants Each pair, 1.50

# NO. 3 UNIFORM.

NO. 3 UNIFORM. Made of three colors of flannel-White, Gray, Navy Blue. Heavy and strong. The best value at the price.

# PRICE.

No. 3. Quality Shirts, any style Each, \$2.00

" 3. " Pants, " " " 1.75

" 3. " Stockings " .50

" 3. " Caps " .50

" 3 or 4 " Belt " .25

Uniform complete without shoes \$5.00

Extra for Padded pants Each pair, 1.00

NO. 4 UNIFORM.

Made of a White Shaker flannel and a Gray Cotton Cloth.

## PRICE.

No. 4. Quality Shirts, plain, pleat or lace Each, \$1.64

 " 4. " Pants,
 " 1.25

 " 4. " Stockings
 " .25

 Cotton Flannel Cap, lined
 " .35

" 4 Belt " .15

-----

\$3.50

Uniform complete without shoes

Extra for Padded pants Each pair, .75

Special Measurement Blanks, Samples of Flannel and Belt Webbing for all of above Uniforms furnished upon application.

# ATHLETIC CLOTHING.

Our facilities for manufacturing Base Ball, Cricket, Lawn Tennis, Boating, Bicycle and all other styles of Uniforms for athletic and sporting purposes, are unequaled.

In this department we employ both at Chicago and New York a thoroughly practical and scientific cutter, one who is fully capable of making fine clothing for ordinary wear, but is especially educated in the cutting of Athletic Clothing. We would urge clubs not to make the mistake of entrusting the making of their uniforms to local dealers, whose experience in this kind of work is necessarily limited.

# BASE BALL SHIRTS.

No.0. League Club Shirts, any style Each, \$5.00

" 1. First Quality " " 4.00

" 2. Second " " " 3.00

" 3. Third " " " 2.00

" 4. Fourth " lace or button only " 1.

For description of Flannels used in making these Shirts, see Complete Uniforms.

# TO MEASURE FOR SHIRT.

Size of collar worn, length of sleeve from shoulder seam to wrist with arm raised and bent, size around chest.

Send for special measurement blank.

# BASE BALL PANTS.

No. 0. League Club Pants, any style Each, \$4.50

" 1. First Quality " " 3.75

" 2. Second " " " 2.75

" 3. Third " " " 1.75

## Each Pair.

For padding and Quilting No. 0, 1 or 2 Quality at hips and knees \$1.50
" " " " 3 Quality at hips and knees 1.00
" " " 4 " " " " .75

#### TO MEASURE FOR PANTS.

Outseam from waistband to 8 inches below knee. Inseam from crotch to 8 inches below knee, around waist, around hips. Send for our special measurement blank.

GRAY'S Patent Body Protector.

We now have the sole agency for this most useful device ever invented for the protection of catchers or umpires This body protector renders it impossible for the catcher to be injured while playing close to the batter. It is made of best rubber and inflated with air, and is very light and pliable, and does not interfere in any way with the movement of the wearer, either in turning, stooping or throwing. No catcher should be without one of these protectors. When not in use the air can be let out, and the protector rolled in a very small space.

No 0 Extra heavy professional \$10.00 No 1 Standard Amateur \$6.00

\* \* \* \* \*

# CATCHERS' AND UMPIRES' BREAST PROTECTOR.

This supplies a long felt want for the protection of Catchers and Umpires exposed to the swift underhand throwing. They are nicely made, well padded and quilted, and used by nearly all professional Catchers and Umpires.

No A Chamois and Canvas Body Protector \$3.00

"B Leather Body Protector \$5.00

[Illustration: No. 5. 4 Qualities.]

[Illustration: No. 13.]

[Illustration: No. 3. 3 Qualities.]

[Illustration: No. 19.]

[Illustration: No. 1. 1 Quality.] [Illustration: Cheap Muslin.]

# BASE BALL CAPS

[Illustration: No. 21. 5 Qualities.]

[Illustration: No. 7.]

[Illustration: No. 21. Cheap Flannel.]

[Illustration: No. 11.]

#### BASE BALL HATS AND CAPS.

Our line of Base Ball Hats and Caps is unequaled for quality, style, workmanship and variety. Please note carefully before ordering what styles and colors we furnish in each quality, so there can be no delay in filling orders.

0 QUALITY--This quality we make in any style from the same flannel that we use in League Uniforms. Colors, white, red, royal blue, navy blue, brown, maroon, old gold and nine patterns of grays, stripes and checks, as shown on our No. 0 Sample Card of Uniforms.

1ST QUALITY--This quality we make in any style and of the following colors: White, red, royal blue, navy blue, brown, maroon, old gold, green, or any of the grays and mixes, as shown in our No. 1 Uniform Sample Card.

2D QUALITY--Any style. Colors, white, red, royal blue, navy blue, light gray, medium gray, dark gray.

3D QUALITY--Any style, except hats; same colors as 2d quality.


4TH QUALITY--Any style, except hats, and No. 5, Chicago style; colors same as 2d and 3d qualities.

CHEAP FLANNEL CAPS--Made in Style 21 only; colors, white, red, or royal blue.

CHEAP MUSLIN CAPS--Style 19 only; color, white, red or royal blue.

NO. 1. STYLE CAP--We make this cap from a special imported striped flannel, of which we carry in stock the following patterns in 3/4 and 1 1/4 inch stripes: Black and white, maroon and white, royal blue and white, blue and black, black and scarlet, black and orange.

0 Quality, (For colors see above)  \$2.00 NO. 3. B.B. HAT  1st " " "   1.50  2d " " "   1.25							
NO. 1. PARTI-COLORED CAPS1st quality 3/4 and 1-1/4 inch stripes.   1.00							
0 Quality, (For colors see above)   1.00							
NO. 5. CHICAGO CAP  1st " " "   .75							
Plain or with bands.  2d " " "   .65							
3d " " "   .50							
0 Quality, (For colors see above)   1.00							
1st " " "   .75							
NO 7. Boston Style  2d " " "   .65							
CAP  3d " " "   .50							
4th " " "   .40							



# SPALDING'S SCORE BOOK

Spalding's Pocket and Club Score Book continues to be the popular score book, and is used by all the leading scorers and base ball reporters. They are adapted for the spectator of ball games, who scores for his own amusement, as well as the official club scorer, who records the minutest detail. By this system, the art of scoring can be acquired in a single game.

Full instructions, with the latest League rules, accompany each book.

[Illustration: Score Book page.]

The above represents a page in our Score Book, greatly reduced. The diamond in the center of the square represents the base ball field. The home base is at the bottom of diamond, the first base at right side, etc. The spaces in each corner of the square are intended to be used in scoring whatever may have happened to batter or base runner on the line between the two bases forming a boundary of said space.

PRICES.

POCKET.

No. 1. Paper Cover, 7 games\$ .10No. 2. Board Cover, 22 games.25No. 3. Board Cover, 46 games.50Score Cards.05

Reporter's Score Book, pocket size, leather bound 1.00

#### CLUB BOOKS.

No. 4.	Large Size, 30 games			\$1.00
No. 5.	"	"	60 games	1.75
No. 6.	"	"	90 games	2.50
No. 7.	"	"	120 games	3.00

Mailed upon receipt of price.

#### SPALDING'S WAGON TONGUE BATS

# [Illustration]

Are made of the finest straight grained, well seasoned, second growth Ash Sticks. All timber must be seasoned at least two years, and free from knots or imperfections. They are pronounced superior to anything, in the way of a bat, ever brought out, both as to quality of timber, model and finish. Special attention is called to the "Oriental Finish" put on these bats which enables the batter to get a firm grip and renders the custom of scraping the bat unnecessary. They are made from models of the actual bats used by the most skillful batters in the League and Association. These bats were used last year by all the prominent batters in the leading Leagues and during the World's Series nine-tenths of the bats on the field were WAGON TONGUE BRAND. Beware of cheap imitations, the only genuine WAGON TONGUE BAT has our TRADEMARK; all others are counterfeits. These bats are intended especially for Professional Players, and we urge Club Managers to place their orders as early as possible, to insure a supply, as the quantity made is necessarily limited.

PRICE TO CLUBS: Per Doz. \$10.00. Each. \$1.00.

108 MADISON ST, A. G. Spaulding & Bros. 241 BROADWAY, CHICAGO NEW YORK

[Illustration: SPALDING'S OFFICIAL LEAGUE BALL, as represented in above illustration is made in very best manner, of finest materials, wrapped in tin foil, put up in separate box and sealed in accordance with League Regulations. Warrented to last afull game without ripping or losing its elasticity or shape.

PRICE, PER DOZEN, \$15.00 PRICE, EACH, \$1.50]

End of the Project Gutenberg EBook of Spalding's Baseball Guide and Official League Book for 1889, by edited by Henry Chadwick

\*\*\* END OF THE PROJECT GUTENBERG EBOOK SPALDING'S BASEBALL GUIDE \*\*\*

This file should be named 7sbbg10.txt or 7sbbg10.zip

Corrected EDITIONS of our eBooks get a new NUMBER, 7sbbg11.txt

VERSIONS based on separate sources get new LETTER, 7sbbg10a.txt

Produced by Joshua Hutchinson, Lorna Hanrahan and PG Distributed Proofreaders

Project Gutenberg eBooks are often created from several printed editions, all of which are confirmed as Public Domain in the US unless a copyright notice is included. Thus, we usually do not keep eBooks in compliance with any particular paper edition.

We are now trying to release all our eBooks one year in advance of the official release dates, leaving time for better editing. Please be encouraged to tell us about any error or corrections, even years after the official publication date.

Please note neither this listing nor its contents are final til midnight of the last day of the month of any such announcement. The official release date of all Project Gutenberg eBooks is at Midnight, Central Time, of the last day of the stated month. A preliminary version may often be posted for suggestion, comment and editing by those who wish to do so.

Most people start at our Web sites at: http://gutenberg.net or http://promo.net/pg

These Web sites include award-winning information about Project Gutenberg, including how to donate, how to help produce our new eBooks, and how to subscribe to our email newsletter (free!).

Those of you who want to download any eBook before announcement can get to them as follows, and just download by date. This is also a good way to get them instantly upon announcement, as the indexes our cataloguers produce obviously take a while after an announcement goes out in the Project Gutenberg Newsletter.

http://www.ibiblio.org/gutenberg/etext03 or ftp://ftp.ibiblio.org/pub/docs/books/gutenberg/etext03

Or /etext02, 01, 00, 99, 98, 97, 96, 95, 94, 93, 92, 92, 91 or 90

Just search by the first five letters of the filename you want, as it appears in our Newsletters.

# Information about Project Gutenberg (one page)

We produce about two million dollars for each hour we work. The time it takes us, a rather conservative estimate, is fifty hours to get any eBook selected, entered, proofread, edited, copyright searched and analyzed, the copyright letters written, etc. Our projected audience is one hundred million readers. If the value per text is nominally estimated at one dollar then we produce \$2 million dollars per hour in 2002 as we release over 100 new text files per month: 1240 more eBooks in 2001 for a total of 4000+ We are already on our way to trying for 2000 more eBooks in 2002 If they reach just 1-2% of the world's population then the total will reach over half a trillion eBooks given away by year's end.

The Goal of Project Gutenberg is to Give Away 1 Trillion eBooks! This is ten thousand titles each to one hundred million readers, which is only about 4% of the present number of computer users.

Here is the briefest record of our progress (\* means estimated):

#### eBooks Year Month

1 1971 July

10 1991 January

100 1994 January

1000 1997 August

1500 1998 October

2000 1999 December

2500 2000 December

3000 2001 November

4000 2001 October/November

6000 2002 December\*

9000 2003 November\*

10000 2004 January\*

The Project Gutenberg Literary Archive Foundation has been created to secure a future for Project Gutenberg into the next millennium.

We need your donations more than ever!

As of February, 2002, contributions are being solicited from people and organizations in: Alabama, Alaska, Arkansas, Connecticut, Delaware, District of Columbia, Florida, Georgia, Hawaii, Illinois, Indiana, Iowa, Kansas, Kentucky, Louisiana, Maine, Massachusetts, Michigan, Mississippi, Missouri, Montana, Nebraska, Nevada, New Hampshire, New Jersey, New Mexico, New York, North Carolina, Ohio, Oklahoma, Oregon, Pennsylvania, Rhode Island, South Carolina, South Dakota, Tennessee, Texas, Utah, Vermont, Virginia, Washington, West Virginia, Wisconsin, and Wyoming.

We have filed in all 50 states now, but these are the only ones that have responded.

As the requirements for other states are met, additions to this list will be made and fund raising will begin in the additional states. Please feel free to ask to check the status of your state.

In answer to various questions we have received on this:

We are constantly working on finishing the paperwork to legally request donations in all 50 states. If your state is not listed and you would like to know if we have added it since the list you have, just ask.

While we cannot solicit donations from people in states where we are not yet registered, we know of no prohibition against accepting donations from donors in these states who approach us with an offer to donate.

International donations are accepted, but we don't know ANYTHING about how to make them tax-deductible, or even if they CAN be made deductible, and don't have the staff to handle it even if there are ways.

Donations by check or money order may be sent to:

Project Gutenberg Literary Archive Foundation PMB 113 1739 University Ave. Oxford, MS 38655-4109

Contact us if you want to arrange for a wire transfer or payment method other than by check or money order.

The Project Gutenberg Literary Archive Foundation has been approved by the US Internal Revenue Service as a 501(c)(3) organization with EIN [Employee Identification Number] 64-622154. Donations are tax-deductible to the maximum extent permitted by law. As fund-raising requirements for other states are met, additions to this list will be made and fund-raising will begin in the additional states.

We need your donations more than ever!

You can get up to date donation information online at:

http://www.gutenberg.net/donation.html

\*\*\*

If you can't reach Project Gutenberg, you can always email directly to:

Michael S. Hart <hart@pobox.com>

Prof. Hart will answer or forward your message.

We would prefer to send you information by email.

\*\*The Legal Small Print\*\*

(Three Pages)

# \*\*\*START\*\*THE SMALL PRINT!\*\*FOR PUBLIC DOMAIN EBOOKS\*\*START\*\*\*

Why is this "Small Print!" statement here? You know: lawyers. They tell us you might sue us if there is something wrong with your copy of this eBook, even if you got it for free from someone other than us, and even if what's wrong is not our fault. So, among other things, this "Small Print!" statement disclaims most of our liability to you. It also tells you how you may distribute copies of this eBook if you want to.

## \*BEFORE!\* YOU USE OR READ THIS EBOOK

By using or reading any part of this PROJECT GUTENBERG-tm eBook, you indicate that you understand, agree to and accept this "Small Print!" statement. If you do not, you can receive a refund of the money (if any) you paid for this eBook by sending a request within 30 days of receiving it to the person you got it from. If you received this eBook on a physical medium (such as a disk), you must return it with your request.

# ABOUT PROJECT GUTENBERG-TM EBOOKS

This PROJECT GUTENBERG-tm eBook, like most PROJECT GUTENBERG-tm eBooks, is a "public domain" work distributed by Professor Michael S. Hart through the Project Gutenberg Association (the "Project").

Among other things, this means that no one owns a United States copyright on or for this work, so the Project (and you!) can copy and distribute it in the United States without permission and without paying copyright royalties. Special rules, set forth below, apply if you wish to copy and distribute this eBook under the "PROJECT GUTENBERG" trademark.

Please do not use the "PROJECT GUTENBERG" trademark to market any commercial products without permission.

To create these eBooks, the Project expends considerable efforts to identify, transcribe and proofread public domain works. Despite these efforts, the Project's eBooks and any medium they may be on may contain "Defects". Among other things, Defects may take the form of incomplete, inaccurate or corrupt data, transcription errors, a copyright or other intellectual property infringement, a defective or damaged disk or other eBook medium, a computer virus, or computer codes that damage or cannot be read by your equipment.

LIMITED WARRANTY; DISCLAIMER OF DAMAGES

But for the "Right of Replacement or Refund" described below,
[1] Michael Hart and the Foundation (and any other party you may
receive this eBook from as a PROJECT GUTENBERG-tm eBook) disclaims
all liability to you for damages, costs and expenses, including
legal fees, and [2] YOU HAVE NO REMEDIES FOR NEGLIGENCE OR
UNDER STRICT LIABILITY, OR FOR BREACH OF WARRANTY OR CONTRACT,
INCLUDING BUT NOT LIMITED TO INDIRECT, CONSEQUENTIAL, PUNITIVE
OR INCIDENTAL DAMAGES, EVEN IF YOU GIVE NOTICE OF THE
POSSIBILITY OF SUCH DAMAGES.

If you discover a Defect in this eBook within 90 days of receiving it, you can receive a refund of the money (if any) you paid for it by sending an explanatory note within that time to the person you received it from. If you received it on a physical medium, you must return it with your note, and such person may choose to alternatively give you a replacement copy. If you received it electronically, such person may choose to alternatively give you a second opportunity to receive it electronically.

THIS EBOOK IS OTHERWISE PROVIDED TO YOU "AS-IS". NO OTHER WARRANTIES OF ANY KIND, EXPRESS OR IMPLIED, ARE MADE TO YOU AS TO THE EBOOK OR ANY MEDIUM IT MAY BE ON, INCLUDING BUT NOT LIMITED TO WARRANTIES OF MERCHANTABILITY OR FITNESS FOR A PARTICULAR PURPOSE.

Some states do not allow disclaimers of implied warranties or the exclusion or limitation of consequential damages, so the above disclaimers and exclusions may not apply to you, and you may have other legal rights.

# **INDEMNITY**

You will indemnify and hold Michael Hart, the Foundation, and its trustees and agents, and any volunteers associated with the production and distribution of Project Gutenberg-tm texts harmless, from all liability, cost and expense, including legal fees, that arise directly or indirectly from any of the following that you do or cause: [1] distribution of this eBook, [2] alteration, modification, or addition to the eBook, or [3] any Defect.

# DISTRIBUTION UNDER "PROJECT GUTENBERG-tm" You may distribute copies of this eBook electronically, or by disk, book or any other medium if you either delete this "Small Print!" and all other references to Project Gutenberg, or:

[1] Only give exact copies of it. Among other things, this requires that you do not remove, alter or modify the eBook or this "small print!" statement. You may however, if you wish, distribute this eBook in machine readable binary, compressed, mark-up, or proprietary form, including any form resulting from conversion by word

processing or hypertext software, but only so long as \*EITHER\*:

- [\*] The eBook, when displayed, is clearly readable, and does \*not\* contain characters other than those intended by the author of the work, although tilde (~), asterisk (\*) and underline (\_) characters may be used to convey punctuation intended by the author, and additional characters may be used to indicate hypertext links; OR
- [\*] The eBook may be readily converted by the reader at no expense into plain ASCII, EBCDIC or equivalent form by the program that displays the eBook (as is the case, for instance, with most word processors); OR
- [\*] You provide, or agree to also provide on request at no additional cost, fee or expense, a copy of the eBook in its original plain ASCII form (or in EBCDIC or other equivalent proprietary form).
- [2] Honor the eBook refund and replacement provisions of this "Small Print!" statement.
- [3] Pay a trademark license fee to the Foundation of 20% of the gross profits you derive calculated using the method you already use to calculate your applicable taxes. If you don't derive profits, no royalty is due. Royalties are payable to "Project Gutenberg Literary Archive Foundation" the 60 days following each date you prepare (or were legally required to prepare) your annual (or equivalent periodic) tax return. Please contact us beforehand to let us know your plans and to work out the details.

WHAT IF YOU \*WANT\* TO SEND MONEY EVEN IF YOU DON'T HAVE TO? Project Gutenberg is dedicated to increasing the number of public domain and licensed works that can be freely distributed in machine readable form.

The Project gratefully accepts contributions of money, time, public domain materials, or royalty free copyright licenses.

Money should be paid to the:

"Project Gutenberg Literary Archive Foundation."

If you are interested in contributing scanning equipment or software or other items, please contact Michael Hart at: hart@pobox.com

[Portions of this eBook's header and trailer may be reprinted only when distributed free of all fees. Copyright (C) 2001, 2002 by Michael S. Hart. Project Gutenberg is a TradeMark and may not be used in any sales of Project Gutenberg eBooks or other materials be

they hardware or software or any other related product without express permission.]

\*END THE SMALL PRINT! FOR PUBLIC DOMAIN EBOOKS\*Ver.02/11/02\*END\*

.02/11/02\*END\*

to various questions we have received on this:

We are constantly working on finishing the paperwork to legally request donations in all 50 states. If your state is not listed and you would like to know if we have added it since the list you have, just ask.

While we cannot solicit donations from people in states where we are not yet registered, we know of no prohibition against accepting donations from donors in these states who approach us with an offer to donate.

International donations are accepted, but we don't know ANYTHING about how to make them tax-deductible, or even if they CAN be made deductible, and don't have the staff to handle it even if there are ways.

Donations by check or money order may be sent to:

Project Gutenberg Literary Archive Foundation

PMB 113

1739 University Ave.

Oxford, MS 38655-4109

Contact us if you want to arrange for a wire transfer or payment method other than by check or money order.

The Project Gutenberg Literary Archive Foundation has been approved by the US Internal Revenue Service as a 501(c)(3) organization with EIN [Employee Identification Number] 64-622154. Donations are tax-deductible to the maximum extent permitted by law. As fund-raising requirements for other states are met, additions to this list will be made and fund-raising will begin in the additional states.

We need your donations more than ever!

You can get up to date donation information online at:

http://www.gutenberg.net/donation.html

\*\*\*

If you can't reach Project Gutenberg,

you can always email directly to:

Michael S. Hart <hart@pobox.com>

Prof. Hart will answer or forward your message.

We would prefer to send you information by email.

\*\*The Legal Small Print\*\*

(Three Pages)

\*\*\*START\*\*THE SMALL PRINT!\*\*FOR PUBLIC DOMAIN EBOOKS\*\*START\*\*\*

Why is this "Small Print!" statement here? You know: lawyers.

They tell us you might sue us if there is something wrong with your copy of this eBook, even if you got it for free from someone other than us, and even if what's wrong is not our fault. So, among other things, this "Small Print!" statement disclaims most of our liability to you. It also tells you how you may distribute copies of this eBook if you want to.

\*BEFORE!\* YOU USE OR READ THIS EBOOK

By using or reading any part of this PROJECT GUTENBERG-tm eBook, you indicate that you understand, agree to and accept this "Small Print!" statement. If you do not, you can receive a refund of the money (if any) you paid for this eBook by sending a request within 30 days of receiving it to the person you got it from. If you received this eBook on a physical medium (such as a disk), you must return it with your request.

ABOUT PROJECT GUTENBERG-TM EBOOKS

This PROJECT GUTENBERG-tm eBook, like most PROJECT GUTENBERG-tm eBooks,

is a "public domain" work distributed by Professor Michael S. Hart

through the Project Gutenberg Association (the "Project").

Among other things, this means that no one owns a United States copyright

on or for this work, so the Project (and you!) can copy and

distribute it in the United States without permission and

without paying copyright royalties. Special rules, set forth

below, apply if you wish to copy and distribute this eBook

under the "PROJECT GUTENBERG" trademark.

Please do not use the "PROJECT GUTENBERG" trademark to market

any commercial products without permission.

To create these eBooks, the Project expends considerable

efforts to identify, transcribe and proofread public domain

works. Despite these efforts, the Project's eBooks and any

medium they may be on may contain "Defects". Among other

things, Defects may take the form of incomplete, inaccurate or

corrupt data, transcription errors, a copyright or other

intellectual property infringement, a defective or damaged

disk or other eBook medium, a computer virus, or computer

codes that damage or cannot be read by your equipment.

LIMITED WARRANTY; DISCLAIMER OF DAMAGES

But for the "Right of Replacement or Refund" described below,

[1] Michael Hart and the Foundation (and any other party you may receive this eBook from as a PROJECT GUTENBERG-tm eBook) disclaims all liability to you for damages, costs and expenses, including legal fees, and [2] YOU HAVE NO REMEDIES FOR NEGLIGENCE OR UNDER STRICT LIABILITY, OR FOR BREACH OF WARRANTY OR CONTRACT, INCLUDING BUT NOT LIMITED TO INDIRECT, CONSEQUENTIAL, PUNITIVE OR INCIDENTAL DAMAGES, EVEN IF YOU GIVE NOTICE OF THE POSSIBILITY OF SUCH DAMAGES.

If you discover a Defect in this eBook within 90 days of receiving it, you can receive a refund of the money (if any) you paid for it by sending an explanatory note within that time to the person you received it from. If you received it on a physical medium, you must return it with your note, and such person may choose to alternatively give you a replacement copy. If you received it electronically, such person may choose to alternatively give you a second opportunity to receive it electronically.

THIS EBOOK IS OTHERWISE PROVIDED TO YOU "AS-IS". NO OTHER
WARRANTIES OF ANY KIND, EXPRESS OR IMPLIED, ARE MADE TO YOU AS
TO THE EBOOK OR ANY MEDIUM IT MAY BE ON, INCLUDING BUT NOT
LIMITED TO WARRANTIES OF MERCHANTABILITY OR FITNESS FOR A
PARTICULAR PURPOSE.

Some states do not allow disclaimers of implied warranties or

the exclusion or limitation of consequential damages, so the above disclaimers and exclusions may not apply to you, and you may have other legal rights.

#### **INDEMNITY**

You will indemnify and hold Michael Hart, the Foundation, and its trustees and agents, and any volunteers associated with the production and distribution of Project Gutenberg-tm texts harmless, from all liability, cost and expense, including legal fees, that arise directly or indirectly from any of the following that you do or cause: [1] distribution of this eBook, [2] alteration, modification, or addition to the eBook, or [3] any Defect.

DISTRIBUTION UNDER "PROJECT GUTENBERG-tm"

You may distribute copies of this eBook electronically, or by disk, book or any other medium if you either delete this 
"Small Print!" and all other references to Project Gutenberg, or:

[1] Only give exact copies of it. Among other things, this requires that you do not remove, alter or modify the eBook or this "small print!" statement. You may however, if you wish, distribute this eBook in machine readable binary, compressed, mark-up, or proprietary form, including any form resulting from conversion by word processing or hypertext software, but only so long as

# \*EITHER\*:

- [\*] The eBook, when displayed, is clearly readable, and does \*not\* contain characters other than those intended by the author of the work, although tilde (~), asterisk (\*) and underline (\_) characters may be used to convey punctuation intended by the author, and additional characters may be used to indicate hypertext links; OR
- [\*] The eBook may be readily converted by the reader at no expense into plain ASCII, EBCDIC or equivalent form by the program that displays the eBook (as is the case, for instance, with most word processors);
  OR
- [\*] You provide, or agree to also provide on request at no additional cost, fee or expense, a copy of the eBook in its original plain ASCII form (or in EBCDIC or other equivalent proprietary form).
- [2] Honor the eBook refund and replacement provisions of this "Small Print!" statement.
- [3] Pay a trademark license fee to the Foundation of 20% of the gross profits you derive calculated using the method you

already use to calculate your applicable taxes. If you don't derive profits, no royalty is due. Royalties are payable to "Project Gutenberg Literary Archive Foundation" the 60 days following each date you prepare (or were legally required to prepare) your annual (or equivalent periodic) tax return. Please contact us beforehand to let us know your plans and to work out the details.

WHAT IF YOU \*WANT\* TO SEND MONEY EVEN IF YOU DON'T HAVE TO?

Project Gutenberg is dedicated to increasing the number of public domain and licensed works that can be freely distributed in machine readable form.

Th